#### **MSU Senior Survey**

#### 1. 1. Graduation Date

#### **Month**

	May	August	December	Response Count
Please select the month and year that you plan to graduate:	46.2% (6)	0.0% (0)	53.8% (7)	13

#### Year

	2012	2013	2014	2015	2016	2017	2018	2019	2020	Response Count
Please select the month and year that you plan to graduate:	0.0%	0.0%	0.0%	0.0%	53.8% (7)	46.2% (6)	0.0%	0.0%	0.0%	13
							ansv	wered q	uestion	13

#### 2. 2. Gender

		Response Percent	Response Count
Female		92.3%	12
Male		7.7%	1
	answer	ed question	13
	skipp	ed question	0

skipped question

0

#### 3. 3. Ethnic Background

	Response Percent	Response Count
White	84.6%	11
Black/African-American	7.7%	1
Asian	0.0%	0
Hispanic/Latino	0.0%	0
American Indian/Alaskan Native	0.0%	0
Native Hawaiian/Other Pacific Islander	0.0%	0
Two or more races	7.7%	1
	answered question	13
	skipped question	0

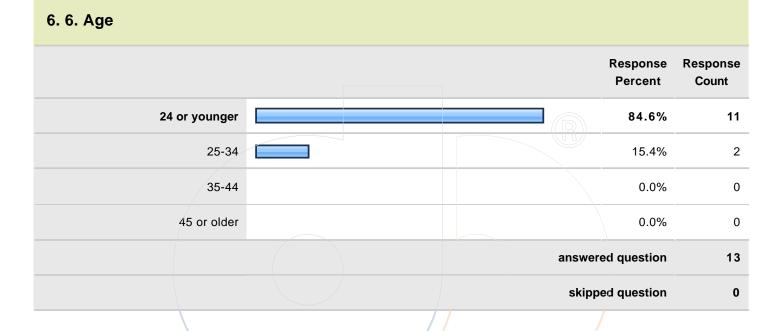
#### 4. 4. Are you a U.S. citizen?

	Response Percent	Response Count
Yes	100.0%	13
No	0.0%	0
	answered question	13
	skipped question	0

#### 5. 5. What is your residency classification at MSU? Response Response Percent Count In-state 76.9% 10 Out-of-state 23.1% 3 International 0.0% 0 answered question 13 skipped question 0



# 5. 5. What is your residency classification at MSU? answered question 13 skipped question 0



7. 7. Has either of your parents received a bachelor's degree?		
	Response Percent	Response Count
Yes	61.5%	8
No Paris De la Companya de la Compan	38.5%	5
answer	ed question	13
skipp	ed question	0

#### 8. 8. Has either of your parents received a degree from MSU?

	Response Percent	Response Count
Yes	15.4%	2
No	84.6%	11
	answered question	13
	skipped question	0

#### 9. 9. What was your original entry status to MSU?



#### 10. 10. How many credits were transferred?

	Response Percent	Response Count
12 or fewer	0.0%	0
13-30	20.0%	1
31-60	40.0%	2
Over 60	40.0%	2
	answered question	5
	skipped question	8

### 11. 11. Approximately what percent of your University Studies (general education) classes did you take at MSU?

Response Percent	Response Count
80.0%	4
0.0%	0
20.0%	1
0.0%	0
answered question	5
skipped question	8
	80.0%  0.0%  20.0%  answered question

#### 12. 12. What has been your attendance status at MSU?

		Response Percent	Response Count
Primarily full-time		100.0%	13
Primarily part-time		0.0%	0
	answe	ed question	13
	skipp	ed question	0



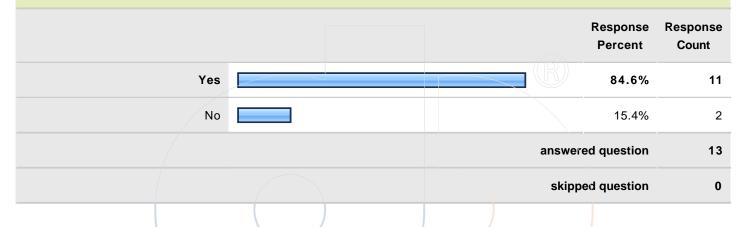
#### 13. 13. In which Residential College are you a member?

	Response Percent	Response Count
Do not know	0.0%	0
Clark College	15.4%	2
Elizabeth College	7.7%	1
Franklin-Springer Colleges	15.4%	2
Hart College	0.0%	0
Hester College	0.0%	0
Regents College	30.8%	4
Richmond College	15.4%	2
White College	15.4%	2
	answered question	13
	skipped question	0



# 13. 13. In which Residential College are you a member? answered question 13 skipped question 0

## 14. 14. Have you ever received any type of Financial Aid while at MSU? (scholarships, grants, work-study, etc.)



## 15. 15. How many years will it take you to complete your degree from the point of your initial enrollment in college (including any time at a previous institution)?

	Response Percent	Response Count
Two	0.0%	0
Three	15.4%	2
Four	46.2%	6
Five	30.8%	4
Six	7.7%	1
More than six	0.0%	0
	answered question	13
	skipped question	0

Count	Response Percent	
	0.0%	Less than 2.00
	0.0%	2.00-2.50
	30.8%	2.51-3.00
	30.8%	3.01-3.50
	38.5%	3.51-4.00
1	answered question	
	skipped question	

17. 17. Please identify the program/major in which you are earning a degree. If you have a double major, check both of your majors. (Note: Liberal Arts and Integrated Studies Students, check Liberal Arts or Integrated Studies. Do not check your field of study as a major.)

	Response Percent	Response Count
Accounting	0.0%	0
Advertising	0.0%	0
Agricultural Science & Technology (associate's)	0.0%	0
Agricultural Science (bachelor's)	0.0%	0
Animal Technology/Animal-Equine	100.0%	13
Animal Technology/Vet Tech, Pre-Vet	0.0%	0
Applied Physics	0.0%	0
Art	0.0%	0
Athletic Training	0.0%	0
Biology	0.0%	0
Business Administration (associate's)	0.0%	0
Business Administration (bachelor's)	0.0%	0
Career & Technical Education (associate's)	0.0%	0
Career & Technical Education (bachelor's)	0.0%	0
Chemistry	0.0%	0
Civil Engineering Technology (associate's)	0.0%	0
	answered question	13
	skipped question	0

	skipped question	0
	answered question	13
German	0.0%	0
Geosciences	0.0%	0
General Studies (associate's)	0.0%	0
French	0.0%	0
Finance	0.0%	0
Exercise Science	0.0%	0
English Education (TESOL)	0.0%	0
English	0.0%	0
Engineering Physics	0.0%	0
Engineering Graphics & Design	0.0%	0
Elementary School Education	0.0%	0
Electromechanical Engineering Technology	0.0%	0
Economics	0.0%	0
Criminal Justice	0.0%	0
Creative Writing (BFA)	0.0%	0
Computer Science	0.0%	0
Computer Information Systems	0.0%	0
Community Health	0.0%	0
Communication Disorders	0.0%	0
Civil Engineering Technology (bachelor's)	0.0%	0

0	0.0%		Graphic Communications Media
0	0.0%		Health & Physical Education
0	0.0%		Health Information Administration
0	0.0%		History
0	0.0%		Industrial Technology (associate's)
0	0.0%		Integrated Studies (BIS)
0	0.0%		Interdisciplinary Early Childhood Education
0	0.0%		Interior Design
0	0.0%		International Business
0	0.0%		International Studies
0	0.0%		Japanese
0	0.0%		Journalism
0	0.0%		Learning & Behavior Disorders
0	0.0%		Liberal Arts
0	0.0%	nam/crul	Logistics & Supply Chain Management
0	0.0%		Management
0	0.0%		Manufacturing Technology
0	0.0%		Marketing
0	0.0%		Mathematics
13	vered question	answere	
0	ipped question	skippo	

17. 17. Please identify the program/major in which you are earning a degree. If you have a double major, check both of your majors. (Note: Liberal Arts and Integrated Studies Students, check Liberal Arts or Integrated Studies. Do not check your field of study as a major.)

Middle School Education	0.0%	0
Music	0.0%	0
Music Business	0.0%	0
Nonprofit Leadership Studies	0.0%	0
Nursing	0.0%	0
Nursing/RN to BSN	0.0%	0
Nutrition, Dietetics, & Food Mgmt	0.0%	0
Occupational Safety and Health	0.0%	0
Organizational Communication	0.0%	0
Philosophy	0.0%	0
Physics	0.0%	0
Political Science	0.0%	0
Psychology	0.0%	0
Public Administration	0.0%	0
Public Relations	0.0%	0
Recreation & Leisure Services	0.0%	0
Social Work	0.0%	0
Sociology	0.0%	0
Spanish	0.0%	0
Telecommunications Systems Mgmt	0.0%	0
	answered question	13
	skipped question	0

Television Production	0.0%	0
Theatre	0.0%	0
Wildlife & Conservation Biology	0.0%	0
	answered question	13
	skipped question	0

#### 18. 20. What is the highest degree you eventually hope to receive?

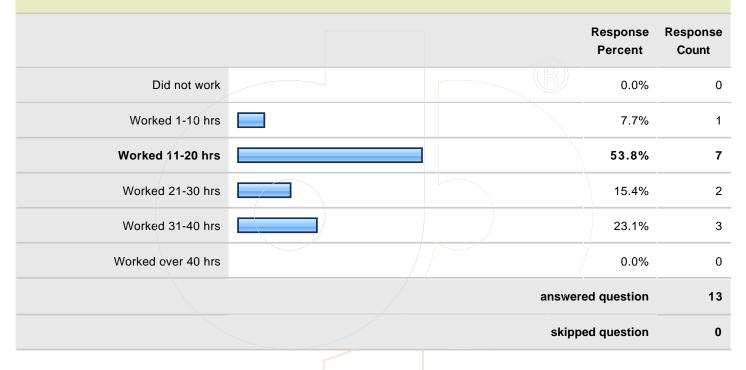
		Response Percent	Response Count
Associate		0.0%	0
Baccalaureate		53.8%	7
Graduate		30.8%	4
Professional		15.4%	2
	answ	ered question	13
	skip	ped question	0

	Response Percent	Response Count
Did not change major/area	46.2%	6
Did not initially declare major/area	0.0%	0
Changed major/area	53.8%	7
	answered question	13
	skipped question	0



# 19. 21. Which best describes your situation? answered question 13 skipped question 0

### 20. 22. While school was in session during the past year, how many hours per week, on average, did you work for pay?



#### 21. 23. For the most part, were classes offered at times convenient to you?

	Response Percent	Response Count
Yes	92.3%	12
No	7.7%	1
	answered question	13
	skipped question	0

#### 22. 24. What time would you have preferred?

	Response Percent	Response Count
Late afternoon	0.0%	0
Evening	100.0%	1
Weekend	0.0%	0
During the day	0.0%	0
Online	0.0%	0
	answered question	1
	skipped question	12

## 23. 25. Which best describes the location where you completed the majority of your courses?

	Response Percent	Response Count
Murray	100.0%	13
Paducah	0.0%	0
Ft. Campbell	0.0%	0
Madisonville	0.0%	0
Hopkinsville	0.0%	0
Henderson	0.0%	0
Online	0.0%	0
Other (please specify)	0.0%	0
	answered question	13
	skipped question	0

24. 26. Did you take any	online courses while at Murra	y State?
--------------------------	-------------------------------	----------

	Response Percent	Response Count
Yes	84.6%	11
No	15.4%	2
	answered question	13
	skipped question	0

## 25. 27. Did it take you an extra semester or more to complete degree requirements at Murray State?

	Response Percent	Response Count
Yes	46.2%	6
No	53.8%	7
	answered question	13
	skipped question	0



#### 26. 28. Why did it take you an extra semester or more?

		Response Percent	Response Count
Work obligation limited my enrollment.		0.0%	0
Family obligations limited my enrollment.		0.0%	0
Tuition and other costs of attendance limited my enrollment.		16.7%	1
A decision to change majors added to my requirements.		16.7%	1
A required course or courses were not offered.		16.7%	1
Credits were lost transferring to Murray State.		16.7%	1
Other (please specify)		33.3%	2
	answered	question	6
	skipped	question	7



## 26. 28. Why did it take you an extra semester or more? answered question 6 skipped question 7

#### 27. 29. Did you have trouble getting any course(s) you needed while at Murray State?

		Response Percent	Response Count
Yes		30.8%	4
No		69.2%	9
	answer	ed question	13
	skipp	ed question	0

#### 28. 30. Why did you have trouble getting the course?

		Response Percent	Response Count
The course was not offered the semester I needed it.		25.0%	1
The course was not offered at hours convenient to my work schedule.		0.0%	0
The course was not offered at hours suitable for my school schedule.		0.0%	0
All course sections were closed.		50.0%	2
I was unaware of the prerequisites for the course.		25.0%	1
	answer	ed question	4
	skipp	ed question	9

## 29. 31. Which statement best describes your experience with off-campus coop/internship?

	Response Percent	Response Count
Cannot judge; I did not have one.	69.2%	9
My experience was very valuable.	23.1%	3
My experience was valuable.	7.7%	1
My experience was of little value.	0.0%	0
My experience was of no value.	0.0%	0
	answered question	13
	skipped question	0

## 30. 32. Which statement best describes your experience with on-campus faculty-directed research, scholarly, or creative project?

	Response Percent	Response Count
Cannot judge; I did not have one.	23.1%	3
My experience was very valuable.	53.8%	7
My experience was valuable.	23.1%	3
My experience was of little value.	0.0%	0
My experience was of no value.	0.0%	0
	answered question	13
	skipped question	0

### 31. 33. Which statement best describes your experience with academic advising in your major/area?

	Response Percent	Response Count
Cannot judge; I did not make use of the opportunity.	0.0%	0
I was satisfied with information my adviser provided.	100.0%	13
Advice was inaccurate, incomplete, or misleading.	0.0%	0
My adviser was not available.	0.0%	0
	answered question	13
	skipped question	0



### 31. 33. Which statement best describes your experience with academic advising in your major/area?

13	answered question	
0	skipped question	



### 32. Questions 34-48 For each of these items, indicate the extent to which you were satisfied.

	Very satisfied	Satisfied	Dissatisfied	Very dissatisfied	Rating Average	Rating Count
34. Class size relative to type of course	61.5% (8)	38.5% (5)	0.0% (0)	0.0% (0)	3.62	13
35. Out-of-class availability of faculty	46.2% (6)	53.8% (7)	0.0% (0)	0.0% (0)	3.46	13
36. Effectiveness of your high school preparation for college work	23.1% (3)	61.5% (8)	7.7% (1)	7.7% (1)	3.00	13
37. Fairness of faculty in their treatment of individual students	46.2% (6)	53.8% (7)	0.0% (0)	0.0% (0)	3.46	13
38. Overall quality of instruction at Murray State	30.8% (4)	69.2% (9)	0.0% (0)	0.0% (0)	3.31	13
39. Quality of instruction in University Studies (General Education) courses	23.1% (3)	69.2% (9)	7.7% (1)	0.0% (0)	3.15	13
40. Quality of instruction in your major	53.8% (7)	46.2% (6)	0.0% (0)	0.0% (0)	3.54	13
41. Clarity of program objectives in your major	38.5% (5)	61.5% (8)	0.0% (0)	0.0% (0)	3.38	13
42. Intellectual challenge of the academic program	23.1% (3)	76.9% (10)	0.0% (0)	0.0% (0)	3.23	13
43. Encouragement and information from your major department for employment after graduation	38.5% (5)	53.8% (7)	7.7% (1)	0.0% (0)	3.31	13
44. Availability of opportunities to engage in a faculty-mentored research, scholarly, or creative project in your area of study/interest	50.0% (6)	50.0% (6)	0.0% (0)	0.0% (0)	3.50	12
45. Library hours	61.5% (8)	23.1% (3)	15.4% (2)	0.0% (0)	3.46	13
				answere	ed question	13
				altinna	ed question	0

### 32. Questions 34-48 For each of these items, indicate the extent to which you were satisfied.

46 Effectiveness of library personnel in meeting your information needs	58.3% (7)	33.3% (4)	8.3% (1)	0.0% (0)	3.50	12
47. Access to on-hand or electronic library resources	53.8% (7)	46.2% (6)	0.0% (0)	0.0% (0)	3.54	13
48. Computer, individual and group work spaces available within University Libraries (Waterfield, Pogue and Overby)	50.0% (6)	41.7% (5)	8.3% (1)	0.0% (0)	3.42	12
				answered	l question	13
				skipped	d question	0

## 33. Questions 49-55 University Studies is designed to offer you a broad base of skills and knowledge and to prepare you for upper division study. Please indicate how effective University Studies at Murray State was in helping you achieve these goals.

	Very effective	Effective	Ineffective	Very ineffective	Rating Average	Rating Count
49. Writing skills	33.3% (4)	66.7% (8)	0.0% (0)	0.0% (0)	3.33	12
50. Speaking skills	33.3% (4)	66.7% (8)	0.0% (0)	0.0% (0)	3.33	12
51. Critical thinking skills	33.3% (4)	66.7% (8)	0.0% (0)	0.0% (0)	3.33	12
52. Technology skills/computer skills	45.5% (5)	54.5% (6)	0.0% (0)	0.0% (0)	3.45	11
53. General knowledge in the liberal arts and sciences	33.3% (4)	66.7% (8)	0.0% (0)	0.0% (0)	3.33	12
54. International perspectives	33.3% (4)	41.7% (5)	16.7% (2)	8.3% (1)	3.00	12
55. Stimulation of interest in areas outside your chosen field of study	33.3% (4)	58.3% (7)	8.3% (1)	0.0% (0)	3.25	12
				answere	ed question	12
				skippe	ed question	1

34. Questions 56-89For each of these services, activities or programs that you used, please indicate the extent to which you were satisfied that they met your needs. For those that you did not use, mark the "Did Not Use" option.

	Very satisfied	Satisfied	Dissatisfied	Very dissatisfied	Did Not Use	Rating Average	Rating Count
56. African-American/Multicultural Student Services	0.0% (0)	7.7% (1)	0.0% (0)	0.0% (0)	92.3% (12)	3.00	13
57. Blackboard/Canvas	38.5% (5)	53.8% (7)	7.7% (1)	0.0% (0)	0.0%	3.31	13
58. Career Services Office	15.4%	46.2% (6)	0.0% (0)	0.0% (0)	38.5% (5)	3.25	13
59. Cultural programming and activities	7.7% (1)	15.4% (2)	0.0% (0)	0.0% (0)	76.9% (10)	3.33	13
60. Degree audit (MAP report)	46.2% (6)	46.2% (6)	0.0% (0)	0.0% (0)	7.7% (1)	3.50	13
61. Financial Aid Office customer service	15.4% (2)	53.8% (7)	7.7% (1)	0.0% (0)	23.1% (3)	3.10	13
62. Dining Services	23.1%	69.2% (9)	0.0% (0)	0.0% (0)	7.7% (1)	3.25	13
63. Graduation Office	23.1%	53.8% (7)	0.0% (0)	0.0% (0)	23.1% (3)	3.30	13
64. Greek life and activities	0.0% (0)	7.7% (1)	0.0% (0)	7.7% (1)	84.6% (11)	2.00	13
65. Health Services	33.3% (4)	50.0% (6)	0.0% (0)	0.0% (0)	16.7% (2)	3.40	12
66. Honor Societies/Departmental Clubs/Special Interest Organizations	15.4% (2)	30.8% (4)	0.0% (0)	0.0% (0)	53.8% (7)	3.33	13
67. International programs and activities	7.7% (1)	15.4% (2)	0.0% (0)	0.0% (0)	76.9% (10)	3.33	13
					answere	d question	13
					skippe	d question	C

34. Questions 56-89For each of these services, activities or programs that you used, please indicate the extent to which you were satisfied that they met your needs. For those that you did not use, mark the "Did Not Use" option.

					skipped (	question	
		'			answered o	question	1
81. Services for non-traditional students	0.0% (0)	15.4% (2)	7.7% (1)	0.0% (0)	76.9% (10)	2.67	1
80. Scholarships/grants/student employment	15.4% (2)	61.5% (8)	7.7% (1)	0.0% (0)	15.4% (2)	3.09	
79. Residential College programming and activities	23.1% (3)	30.8% (4)	0.0% (0)	7.7% (1)	38.5% (5)	3.13	
78. Registration through myGate	46.2%	46.2%	7.7% (1)	0.0% (0)	0.0%	3.38	
77. Public Safety/Security Services	30.8%	38.5% (5)	7.7% (1)	0.0% (0)	23.1%	3.30	
76. Online courses that are not Blackboard or Canvas	15.4% (2)	15.4% (2)	7.7% (1)	0.0% (0)	61.5% (8)	3.20	
75. NCAA Sports	7.7% (1)	7.7% (1)	7.7% (1)	0.0% (0)	76.9% (10)	3.00	
74. MSU web site	38.5% (5)	53.8% (7)	7.7% (1)	0.0% (0)	0.0%	3.31	
73. Library	38.5% (5)	53.8% (7)	7.7% (1)	0.0% (0)	0.0%	3.31	
72. Lowry Center/Developmental courses and tutoring	15.4% (2)	15.4% (2)	7.7% (1)	0.0% (0)	61.5% (8)	3.20	
71. LGBT programs	0.0% (0)	7.7% (1)	0.0% (0)	0.0% (0)	92.3%	3.00	
70. Intramural Sports and Recreation	7.7% (1)	23.1% (3)	0.0% (0)	0.0% (0)	69.2% (9)	3.25	
69. Internet and wireless access for study and research needs	38.5% (5)	61.5% (8)	0.0% (0)	0.0% (0)	0.0%	3.38	
68. International student support services	0.0% (0)	7.7% (1)	0.0% (0)	0.0% (0)	92.3% (12)	3.00	

34. Questions 56-89For each of these services, activities or programs that you used, please indicate the extent to which you were satisfied that they met your needs. For those that you did not use, mark the "Did Not Use" option.

7.7% (1) 53.8% (7) 15.4% (2)	30.8% (4) 0.0% (0)	7.7% (1) 0.0% (0)	0.0% (0)	(12) 7.7% (1) 84.6% (11) answered (	3.50 4.00	13 13
<b>53.8%</b> (7) 15.4%	30.8% (4)	7.7% (1)	0.0% (0)	7.7% (1) 84.6%	3.50	13
53.8%		`		7.7%		
7.7% (1)	0.0% (0)	0.0% (0)	0.0% (0)	(12)	4.00	
7.70( (4)	0.00( (0)	0.00( (0)	0.00/ (0)	92.3%	4.00	13
15.4% (2)	0.0% (0)	0.0% (0)	7.7% (1)	76.9% (10)	3.00	13
15.4% (2)	7.7% (1)	7.7% (1)	0.0% (0)	69.2% (9)	3.25	13
15.4% (2)	7.7% (1)	0.0% (0)	0.0% (0)	76.9% (10)	3.67	13
7.7% (1)	38.5% (5)	7.7% (1)	0.0% (0)	46.2% (6)	3.00	13
7.7% (1)	0.0% (0)	0.0% (0)	7.7% (1)	84.6% (11)	2.50	13
	7.7% (1)  15.4% (2)  15.4% (2)  15.4% (2)	7.7% (1) 38.5% (5)  15.4% (2) 7.7% (1)  15.4% (2) 7.7% (1)  15.4% (2) 0.0% (0)	7.7% (1) 38.5% (5) 7.7% (1)  15.4% (2) 7.7% (1) 0.0% (0)  15.4% (2) 7.7% (1) 7.7% (1)  15.4% (2) 0.0% (0) 0.0% (0)	7.7% (1) 38.5% (5) 7.7% (1) 0.0% (0)  15.4% (2) 7.7% (1) 0.0% (0) 0.0% (0)  15.4% (2) 7.7% (1) 7.7% (1) 0.0% (0)  15.4% (2) 0.0% (0) 0.0% (0) 7.7% (1)	7.7% (1) 0.0% (0) 0.0% (0) 7.7% (1) (11)  7.7% (1) 38.5% (5) 7.7% (1) 0.0% (0) 46.2% (6)  15.4% (2) 7.7% (1) 0.0% (0) 0.0% (0) 76.9% (10)  15.4% (2) 7.7% (1) 7.7% (1) 0.0% (0) 69.2% (9)  15.4% (2) 0.0% (0) 0.0% (0) 7.7% (1) 76.9% (10)	7.7% (1) 0.0% (0) 0.0% (0) 7.7% (1) (11) 2.50  7.7% (1) 38.5% (5) 7.7% (1) 0.0% (0) 46.2% (6) 3.00  15.4% (2) 7.7% (1) 0.0% (0) 0.0% (0) 76.9% (10) 3.67  15.4% (2) 7.7% (1) 7.7% (1) 0.0% (0) 69.2% (2) (9) 3.25  15.4% (2) 0.0% (0) 0.0% (0) 7.7% (1) 76.9% (10) 3.00



	Response Percent	Respon Count
Did not participate	33.3%	
Frequently	8.3%	
Occasionally	33.3%	
Seldom	25.0%	
	answered question	
	skipped question	

# 35. 90. To what extent did you participate in Residential College activities? answered question 12 skipped question 1

#### 36. 91. Which phrase best describes your opinion of Residential Colleges?

		Response Percent	Response Count
Not familiar with Residential Colleges		25.0%	
Very positive		16.7%	
Positive		50.0%	
Negative		8.3%	
Very negative		0.0%	
	ansv	ered question	1
	ski	pped question	

## 37. 92. When you graduate how many times will you have studied abroad during your university career?

	Response Percent	Response Count
None	83.3%	10
One	16.7%	2
Two	0.0%	0
Three or more	0.0%	0
	answered question	12
	skipped question	1

## 38. Questions 93-102 The University has formulated ten desired "Characteristics of the Murray State University Graduate." Please indicate how effective your MSU experience was in enhancing your abilities in each area.

	Very effective	Effective	Ineffective	Very ineffective	Rating Average	Rating Count
93. Engage in mature, independent and creative thought and express that thought effectively in oral and written communication;	45.5% (5)	45.5% (5)	9.1% (1)	0.0% (0)	3.36	1
94. Understand and apply the critical and scientific methodologies that academic disciplines employ to discover knowledge and ascertain its validity;	45.5% (5)	54.5% (6)	0.0% (0)	0.0% (0)	3.45	1
95. Apply sound standards of information gathering, analysis and evaluation to reach logical decisions;	45.5% (5)	54.5% (6)	0.0% (0)	0.0% (0)	3.45	1
96. Understand the roles and applications of science and technology in the solution of the problems of a changing world;	45.5% (5)	54.5% (6)	0.0% (0)	0.0% (0)	3.45	1
97. Demonstrate a critical understanding of the world's historical, literary, philosophical and artistic traditions;	54.5% (6)	36.4% (4)	9.1% (1)	0.0% (0)	3.45	1
98. Understand the dynamics of cultural diversity, of competing economic and political systems, and of complex moral and ethical issues;	45.5% (5)	45.5% (5)	9.1% (1)	0.0% (0)	3.36	1
99. Understand the nature of and engage in ethical behavior and responsible citizenship;	54.5% (6)	36.4% (4)	9.1% (1)	0.0% (0)	3.45	1
				answere	ed question	1
				ekinne	ed question	

## 38. Questions 93-102 The University has formulated ten desired "Characteristics of the Murray State University Graduate." Please indicate how effective your MSU experience was in enhancing your abilities in each area.

				skipped	I question	2
				answered	question	11
102. Value intellectual pursuit and continuous learning in a changing world.	54.5% (6)	36.4% (4)	9.1% (1)	0.0% (0)	3.45	11
101. Demonstrate mastery of a chosen field of study;	54.5% (6)	45.5% (5)	0.0% (0)	0.0% (0)	3.55	11
100. Understand the importance of the behaviors necessary to maintain a healthy lifestyle;	54.5% (6)	36.4% (4)	0.0% (0)	9.1% (1)	3.36	11



#### 39. 103. What do you expect to do after you graduate?

	Response Percent	Response Count
I am unsure of my immediate plans.	8.3%	1
I will look for a job.	50.0%	6
I will continue working in the position I now have.	8.3%	1
I will work at a position I recently accepted.	16.7%	2
I will do additional undergraduate work.	0.0%	0
I will go to graduate school.	16.7%	2
I will go to law school.	0.0%	0
I will go to medical school.	0.0%	0
I will go to other professional school.	0.0%	0
I will not work or attend school.	0.0%	0
	answered question	12
	skipped question	1



39. 103. What do you expect to do after you graduate?	
answered question	12
skipped question	1

## 40. 104. If you are already employed, how closely related is your job to your field of study?

		Response Percent	Response Count
Extremely close	R	33.3%	4
Somewhat close		8.3%	1
Somewhat different		0.0%	0
Extremely different		8.3%	1
I cannot determine		0.0%	0
Does not apply		50.0%	6
	answer	ed question	12
	skipp	ed question	1



#### 41. 105. If you intend to work full-time, what do you expect your salary to be?

		Response Percent	Response Count
Above \$75,000		8.3%	1
\$65,000 - \$75,000		0.0%	0
\$55,000 - \$64,999		8.3%	1
\$45,000 - \$54,999		16.7%	2
\$35,000 - \$44,999		25.0%	3
\$25,000 - \$34,999		25.0%	3
Below \$25,000		0.0%	0
Does not apply		16.7%	2
	answer	ed question	12
	skipp	ed question	1



## 41. 105. If you intend to work full-time, what do you expect your salary to be? answered question 12 skipped question 1

### 42. 106. If you intend to continue your education, please indicate which statement best describes the institution you will attend.

		Response Percent	Response Count
Murray State University		41.7%	5
University/College in Kentucky		0.0%	0
University/College outside Kentucky		8.3%	1
Does not apply		50.0%	6
	answe	red question	12
	skip	oed question	1

#### 43. 107. "I would recommend Murray State University to a prospective student."

	Response Percent	Response Count
Strongly agree	76.9%	10
Agree	15.4%	2
Disagree	0.0%	0
Strongly disagree	7.7%	1
	answered question	13
	skipped question	0

44. Feedback:	
	Response Count
	3
answered question	3
skipped question	10



45. 17. Please identify the program/major in which you are earning a degree. If you have a double major, check both of your majors. (Note: Liberal Arts and Integrated Studies Students, check Liberal Arts or Integrated Studies. Do not check your field of study as a major.)

		Response Percent	Response Count
Accounting		0.0%	0
Advertising		0.0%	0
Business Administration (associate's)		0.0%	0
Business Administration (bachelor's)		0.0%	0
Business GIS (certificate)		0.0%	0
Computer Information Systems		0.0%	0
Computer Science		0.0%	0
Economics		0.0%	0
Finance		0.0%	0
Graphic Communications Media		0.0%	0
International Business		0.0%	0
Journalism		0.0%	0
Management	mans	0.0%	0
Marketing		0.0%	0
Organizational Communication		0.0%	0
Public Relations		0.0%	0
Television Production		0.0%	0
Telecommunications Systems Mgmt		0.0%	0
		answered question	0
		skipped question	13

45. 17. Please identify the program/major in which you are earning a degree. If you have a double major, check both of your majors. (Note: Liberal Arts and Integrated Studies Students, check Liberal Arts or Integrated Studies. Do not check your field of study as a major.)

Career & Technical Education (associate's)	0.0%	0
Career & Technical Education (bachelor's)	0.0%	0
Criminal Justice	0.0%	0
Elementary School Education	0.0%	0
Health & Physical Education	0.0%	0
Interdisciplinary Early Childhood Education	0.0%	0
Learning & Behavior Disorders	0.0%	0
Middle School Education	0.0%	0
Recreation & Leisure Services	0.0%	0
Social Work	0.0%	0
Youth & Nonprofit Leadership	0.0%	0
Art	0.0%	0
Creative Writing (BFA)	0.0%	0
English		0
English Education (TESOL)	0.0%	0
Philosophy	0.0%	0
International Affairs	0.0%	0
Political Science	0.0%	0
Public Administration	0.0%	0
	answered question	0
	skipped question	13

45. 17. Please identify the program/major in which you are earning a degree. If you have a double major, check both of your majors. (Note: Liberal Arts and Integrated Studies Students, check Liberal Arts or Integrated Studies. Do not check your field of study as a major.)

Sociology	0.0%	0
History	0.0%	0
Liberal Arts	0.0%	0
French	0.0%	0
German	0.0%	0
Japanese	0.0%	0
Spanish	0.0%	0
Music	0.0%	0
Music Business	0.0%	0
Psychology	0.0%	0
Theatre	0.0%	0
Biology	0.0%	0
Wildlife & Conservation Biology	0.0%	0
Chemistry	0.0%	0
Applied Physics	0.0%	0
Engineering Physics	0.0%	0
Physics	0.0%	0
Geosciences	0.0%	0
Civil Engineering Technology (associate's)	0.0%	0
Civil Engineering Technology (bachelor's)	0.0%	0
	answered question	0
	skipped question	13

45. 17. Please identify the program/major in which you are earning a degree. If you have a double major, check both of your majors. (Note: Liberal Arts and Integrated Studies Students, check Liberal Arts or Integrated Studies. Do not check your field of study as a major.)

Electromechanical Engineering Technology	0.0%	0
Engineering Graphics & Design	0.0%	0
Interior Design	0.0%	0
Manufacturing Technology	0.0%	0
Occupational Safety and Health	0.0%	0
Industrial Technology (associate's)	0.0%	0
Mathematics	0.0%	0
Telecommunications Systems Mgmt	0.0%	0
Agricultural Science & Technology (associate's)	0.0%	0
Agricultural Science (bachelor's)	0.0%	0
Animal Technology/Animal-Equine	0.0%	0
Animal Technology/Vet Tech, Pre-Vet	0.0%	0
Athletic Training		0
Communication Disorders	0.0%	0
Exercise Science	0.0%	0
Nursing	0.0%	0
Nursing/RN to BSN	0.0%	0
Nutrition, Dietetics, & Food Mgmt	0.0%	0
	answered question	0
	skipped question	13

Integrated Studies (BIS)	0.0%	0
General Studies (associate's)	0.0%	0
	answered question	0
	skipped question	13

