MSU Senior Survey

1. 1. Graduation Date

Month

	May	August	December	Response Count
Please select the month and year that you plan to graduate:	68.4% (13)	0.0% (0)	31.6% (6)	19

Year

	2012	2013	2014	2015	2016	2017	2018	2019	2020	Response Count
Please select the month and year that you plan to graduate:	0.0%	0.0%	0.0%	0.0%	31.6% (6)	68.4% (13)	0.0%	0.0%	0.0%	19
							ans	wered q	uestion	19
							sk	ippe <mark>d q</mark>	uestion	0

2. 2. Gender

Response Count	Response Percent		
13	68.4%		Female
6	31.6%		Male
19	red question	answer	
0	ped question	skipp	

3. 3. Ethnic Background

		Response Percent	Response Count
White		94.7%	18
Black/African-American		0.0%	0
Asian		0.0%	0
Hispanic/Latino		5.3%	1
American Indian/Alaskan Native		0.0%	0
Native Hawaiian/Other Pacific Islander		0.0%	0
Two or more races		0.0%	0
	answere	ed question	19
	skippe	ed question	0

4. 4. Are you a U.S. citizen?

	Response Percent	Response Count
Yes	100.0%	19
No	0.0%	0
	answered question	19
	skipped question	0

5. 5. What is you	ır residency	classification	at MSU?

	Response Percent	Response Count
In-state	57.9%	11
Out-of-state	42.1%	8
International	0.0%	0
	answered question	19
	skipped question	0



5. 5. What is your residency classification at MSU? answered question 19 skipped question 0

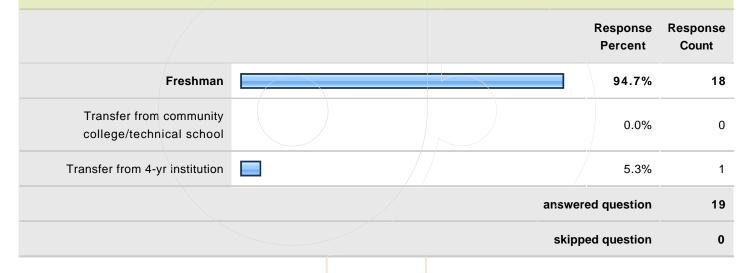
	Response Percent	Response Count
	100.0%	19
	0.0%	0
	0.0%	0
	0.0%	0
answer	ed question	19
skipp	ed question	0
	answer	100.0% 0.0% 0.0%

7. 7. Has either of your parents received a bachelor's degree?		
	Response Percent	Response Count
Yes	78.9%	15
No Paris III III III III III III III III III I	21.1%	4
ansv	vered question	19
ski	pped question	0

8. 8. Has either of your parents received a degree from MSU?

	Response Percent	Response Count
Yes	31.6%	6
No	68.4%	13
	answered question	19
	skipped question	0

9. 9. What was your original entry status to MSU?



10. 10. How many credits were transferred?

	Response Percent	Response Count
12 or fewer	0.0%	0
13-30	0.0%	0
31-60	100.0%	1
Over 60	0.0%	0
	answered question	1
	skipped question	18

11. 11. Approximately what percent of your University Studies (general education) classes did you take at MSU?

	Response Percent	Response Count
Under 25%	0.0%	0
25-49%	0.0%	0
50-74%	100.0%	1
75-100%	0.0%	0
	answered question	1
	skipped question	18

12. 12. What has been your attendance status at MSU?

		Response Percent	Response Count
Primarily full-time		100.0%	19
Primarily part-time		0.0%	0
	answe	ed question	19
	skipp	ed question	0



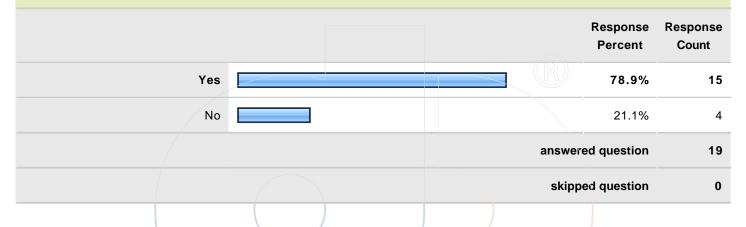
13. 13. In which Residential College are you a member?

		Response Percent	Response Count
Do not know		5.3%	1
Clark College		15.8%	3
Elizabeth College		10.5%	2
Franklin-Springer Colleges		0.0%	0
Hart College		31.6%	6
Hester College		0.0%	0
Regents College		15.8%	3
Richmond College		15.8%	3
White College		5.3%	1
	answer	ed question	19
	skipp	ed question	0



13. 13. In which Residential College are you a member? answered question 19 skipped question 0

14. 14. Have you ever received any type of Financial Aid while at MSU? (scholarships, grants, work-study, etc.)



15. 15. How many years will it take you to complete your degree from the point of your initial enrollment in college (including any time at a previous institution)?

	Response Percent	Response Count
Two	0.0%	0
Three	0.0%	0
Four	73.7%	14
Five	15.8%	3
Six	5.3%	1
More than six	5.3%	1
	answered question	19
	skipped question	0

	Response Percent	Response Count
Less than 2.00	0.0%	C
2.00-2.50	5.3%	,
2.51-3.00	26.3%	
3.01-3.50	42.1%	
3.51-4.00	26.3%	
	answered question	19
	skipped question	

17. 17. Please identify the program/major in which you are earning a degree. If you have a double major, check both of your majors. (Note: Liberal Arts and Integrated Studies Students, check Liberal Arts or Integrated Studies. Do not check your field of study as a major.)

		Response Percent	Response Count
Accounting		0.0%	0
Advertising		0.0%	0
Agricultural Science & Technology (associate's)		0.0%	0
Agricultural Science (bachelor's)		0.0%	0
Animal Technology/Animal-Equine		0.0%	0
Animal Technology/Vet Tech, Pre-Vet		0.0%	0
Applied Physics		0.0%	0
Art		0.0%	0
Athletic Training		0.0%	0
Biology		0.0%	0
Business Administration (associate's)		0.0%	0
Business Administration (bachelor's)	mamieDM	0.0%	0
Career & Technical Education (associate's)		0.0%	0
Career & Technical Education (bachelor's)		0.0%	0
Chemistry		0.0%	0
Civil Engineering Technology (associate's)		0.0%	0
	answer	ed question	19
	skipp	ed question	0

17. 17. Please identify the program/major in which you are earning a degree. If you have a double major, check both of your majors. (Note: Liberal Arts and Integrated Studies Students, check Liberal Arts or Integrated Studies. Do not check your field of study as a major.)

Civil Engineering Technology (bachelor's)	0.0%	0
Communication Disorders	0.0%	0
Community Health	0.0%	0
Computer Information Systems	0.0%	0
Computer Science	0.0%	0
Creative Writing (BFA)	0.0%	0
Criminal Justice	0.0%	0
Economics	0.0%	0
Electromechanical Engineering Technology	0.0%	0
Elementary School Education	0.0%	0
Engineering Graphics & Design	0.0%	0
Engineering Physics	0.0%	0
English	0.0%	0
English Education (TESOL)	0.0%	0
Exercise Science	84.2%	16
Finance	0.0%	0
French	0.0%	0
General Studies (associate's)	0.0%	0
Geosciences	0.0%	0
German	0.0%	0
	answered question	19
	skipped question	0

17. 17. Please identify the program/major in which you are earning a degree. If you have a double major, check both of your majors. (Note: Liberal Arts and Integrated Studies Students, check Liberal Arts or Integrated Studies. Do not check your field of study as a major.)

0	0.0%	Graphic Communications Media
0	0.0%	Health & Physical Education
0	0.0%	Health Information Administration
0	0.0%	History
0	0.0%	Industrial Technology (associate's)
0	0.0%	Integrated Studies (BIS)
0	0.0%	Interdisciplinary Early Childhood Education
0	0.0%	Interior Design
0	0.0%	International Business
0	0.0%	International Studies
0	0.0%	Japanese
0	0.0%	Journalism
0	0.0%	Learning & Behavior Disorders
0	0.0%	Liberal Arts
0	0.0%	Logistics & Supply Chain Management
0	0.0%	Management
0	0.0%	Manufacturing Technology
0	0.0%	Marketing
0	0.0%	Mathematics
19	ed question	
0	ed question	

17. 17. Please identify the program/major in which you are earning a degree. If you have a double major, check both of your majors. (Note: Liberal Arts and Integrated Studies Students, check Liberal Arts or Integrated Studies. Do not check your field of study as a major.)

Middle School Education		0.0%	0
Music		0.0%	0
Music Business		0.0%	0
Nonprofit Leadership Studies		0.0%	0
Nursing		0.0%	0
Nursing/RN to BSN		0.0%	0
Nutrition, Dietetics, & Food Mgmt		15.8%	3
Occupational Safety and Health		0.0%	0
Organizational Communication		0.0%	0
Philosophy		0.0%	0
Physics		0.0%	0
Political Science		0.0%	0
Psychology		0.0%	0
Public Administration		0.0%	0
Public Relations		0.0%	0
Recreation & Leisure Services		0.0%	0
Social Work		0.0%	0
Sociology		0.0%	0
Spanish		0.0%	0
Telecommunications Systems Mgmt		0.0%	0
	answered	question	19
	skipped	question	0

17. 17. Please identify the program/major in which you are earning a degree. If you have a double major, check both of your majors. (Note: Liberal Arts and Integrated Studies Students, check Liberal Arts or Integrated Studies. Do not check your field of study as a major.)

Television Production	0.0%	0
Theatre	0.0%	0
Wildlife & Conservation Biology	0.0%	0
	answered question	19
	skipped question	0

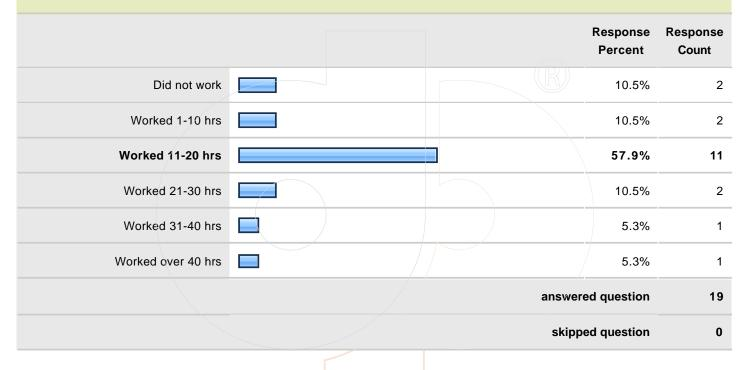
18. 20. What is the highest degree you eventually hope to receive?

		sponse ercent	Response Count
Associate		5.3%	1
Baccalaureate		5.3%	1
Graduate		52.6%	10
Professional		36.8%	7
	answered qu	uestion	19
	skipped qu	uestion	0

	Response Percent	Respons Count
Did not change major/area	31.6%	
Did not initially declare major/area	15.8%	
Changed major/area	52.6%	1
	answered question	1
	skipped question	

19. 21. Which best describes your situation? answered question 19 skipped question 0

20. 22. While school was in session during the past year, how many hours per week, on average, did you work for pay?



21. 23. For the most part, were classes offered at times convenient to you?

	Response Percent	Response Count
Yes	100.0%	19
No	0.0%	0
	answered question	19
	skipped question	0

22. 24. What time would you have preferred?

	Response Percent	Response Count
Late afternoon	0.0%	0
Evening	0.0%	0
Weekend	0.0%	0
During the day	0.0%	0
Online	0.0%	0
	answered question	0
	skipped question	19

23. 25. Which best describes the location where you completed the majority of your courses?

	Response Percent	Response Count
Murray	100.0%	19
Paducah	0.0%	0
Ft. Campbell	0.0%	0
Madisonville	0.0%	0
Hopkinsville	0.0%	0
Henderson	0.0%	0
Online	0.0%	0
Other (please specify)	0.0%	0
	answered question	19
	skipped question	0

24. 26. Did you take any online courses while at Murray State?

	Response Percent	Response Count
Yes	100.0%	19
No	0.0%	0
	answered question	19
	skipped question	0

25. 27. Did it take you an extra semester or more to complete degree requirements at Murray State?

	Response Percent	Response Count
Yes	52.6%	10
No	47.4%	9
	answered question	19
	skipped question	0



26. 28. Why did it take you an extra semester or more?

	Respons Percent	
Work obligation limited my enrollment.	10.09	6 1
Family obligations limited my enrollment.	0.09	6 0
Tuition and other costs of attendance limited my enrollment.	0.09	6 0
A decision to change majors added to my requirements.	70.09	6 7
A required course or courses were not offered.	20.09	6 2
Credits were lost transferring to Murray State.	0.09	6 0
Other (please specify)	20.09	6 2
	answered questio	n 10
	skipped questio	n 9



26. 28. Why did it take you an extra semester or more? answered question 10 skipped question 9

27. 29. Did you have trouble getting any course(s) you needed while at Murray State?

Response Percent		Response Count
31.6%	Yes	6
68.4%	No	13
answered question	answe	19
skipped question	skip	0

28. 30. Why did you have trouble getting the course?

		Response Percent	Response Count
The course was not offered the semester I needed it.		20.0%	1
The course was not offered at hours convenient to my work schedule.		20.0%	1
The course was not offered at hours suitable for my school schedule.		40.0%	2
All course sections were closed.		20.0%	1
I was unaware of the prerequisites for the course.		0.0%	0
	answere	d question	5
	skippe	d question	14

29. 31. Which statement best describes your experience with off-campus coop/internship?

	F	Response Percent	Response Count
Cannot judge; I did not have one.		10.5%	2
My experience was very valuable.		57.9%	11
My experience was valuable.		26.3%	5
My experience was of little value.		5.3%	1
My experience was of no value.		0.0%	0
	answered	I question	19
	skipped	I question	0

30. 32. Which statement best describes your experience with on-campus faculty-directed research, scholarly, or creative project?

	Response Percent	Response Count
Cannot judge; I did not have one.	47.4%	9
My experience was very valuable.	21.1%	4
My experience was valuable.	31.6%	6
My experience was of little value.	0.0%	0
My experience was of no value.	0.0%	0
	answered question	19
	skipped question	0

31. 33. Which statement best describes your experience with academic advising in your major/area?

	Response Percent	e Response Count
Cannot judge; I did not make use of the opportunity.	0.0%	5 0
I was satisfied with information my adviser provided.	89.5%	5 17
Advice was inaccurate, incomplete, or misleading.	10.5%	5 2
My adviser was not available.	0.0%	5 0
	answered question	n 19
	skipped question	0



31. 33. Which statement best describes your experience with academic advising in your major/area?

19	answered question	
0	skipped question	



32. Questions 34-48 For each of these items, indicate the extent to which you were satisfied.

	Very satisfied	Satisfied	Dissatisfied	Very dissatisfied	Rating Average	Rating Count
34. Class size relative to type of course	36.8% (7)	63.2% (12)	0.0% (0)	0.0% (0)	3.37	19
35. Out-of-class availability of faculty	21.1% (4)	73.7% (14)	5.3% (1)	0.0% (0)	3.16	19
36. Effectiveness of your high school preparation for college work	21.1% (4)	63.2% (12)	15.8% (3)	0.0% (0)	3.05	19
37. Fairness of faculty in their treatment of individual students	26.3% (5)	63.2% (12)	10.5% (2)	0.0% (0)	3.16	19
38. Overall quality of instruction at Murray State	31.6% (6)	68.4% (13)	0.0% (0)	0.0% (0)	3.32	19
39. Quality of instruction in University Studies (General Education) courses	26.3% (5)	47.4% (9)	26.3% (5)	0.0% (0)	3.00	19
40. Quality of instruction in your major	27.8% (5)	72.2% (13)	0.0% (0)	0.0% (0)	3.28	18
41. Clarity of program objectives in your major	26.3% (5)	73.7% (14)	0.0% (0)	0.0% (0)	3.26	19
42. Intellectual challenge of the academic program	42.1% (8)	52.6% (10)	5.3% (1)	0.0% (0)	3.37	19
43. Encouragement and information from your major department for employment after graduation	36.8% (7)	52.6% (10)	10.5% (2)	0.0% (0)	3.26	19
44. Availability of opportunities to engage in a faculty-mentored research, scholarly, or creative project in your area of study/interest	31.6% (6)	57.9% (11)	5.3% (1)	5.3% (1)	3.16	19
45. Library hours	38.9% (7)	44.4% (8)	16.7% (3)	0.0% (0)	3.22	18
				answere	ed question	19
				-1	ed question	0

32. Questions 34-48 For each of these items, indicate the extent to which you were satisfied.

			answered	question	19
				Laurantian	40
		, ,			
16.7% (3)	3) 77.8% (14)	5.6% (1)	0.0% (0)	3.11	18
27.8% (5)	66.7% (12)	5.6% (1)	0.0% (0)	3.22	18
27.8% (5)	72.2% (13)	0.0% (0)	0.0% (0)	3.28	18
	27.8% (5) 27.8% (5) 16.7% (3)	27.8% (5) 72.2% (13) 27.8% (5) 66.7% (12) 16.7% (3) 77.8% (14)	27.8% (5) 72.2% (13) 0.0% (0) 27.8% (5) 66.7% (12) 5.6% (1) 16.7% (3) 77.8% (14) 5.6% (1)	27.8% (5) 72.2% (13) 0.0% (0) 0.0% (0) 27.8% (5) 66.7% (12) 5.6% (1) 0.0% (0) 16.7% (3) 77.8% (14) 5.6% (1) 0.0% (0)	27.8% (5) 72.2% (13) 0.0% (0) 0.0% (0) 3.28 27.8% (5) 66.7% (12) 5.6% (1) 0.0% (0) 3.22 16.7% (3) 77.8% (14) 5.6% (1) 0.0% (0) 3.11

33. Questions 49-55 University Studies is designed to offer you a broad base of skills and knowledge and to prepare you for upper division study. Please indicate how effective University Studies at Murray State was in helping you achieve these goals.

	Very effective	Effective	Ineffective	Very ineffective	Rating Average	Rating Count
49. Writing skills	16.7% (3)	72.2% (13)	11.1% (2)	0.0% (0)	3.06	18
50. Speaking skills	27.8% (5)	66.7% (12)	5.6% (1)	0.0% (0)	3.22	18
51. Critical thinking skills	22.2% (4)	77.8% (14)	0.0% (0)	0.0% (0)	3.22	18
52. Technology skills/computer skills	16.7% (3)	77.8% (14)	5.6% (1)	0.0% (0)	3.11	18
53. General knowledge in the liberal arts and sciences	16.7% (3)	66.7% (12)	11.1% (2)	5.6% (1)	2.94	18
54. International perspectives	16.7% (3)	66.7% (12)	11.1% (2)	5.6% (1)	2.94	18
55. Stimulation of interest in areas outside your chosen field of study	16.7% (3)	66.7% (12)	16.7% (3)	0.0% (0)	3.00	18
				answere	ed question	18
				skippe	ed question	1

34. Questions 56-89For each of these services, activities or programs that you used, please indicate the extent to which you were satisfied that they met your needs. For those that you did not use, mark the "Did Not Use" option.

	Very satisfied	Satisfied	Dissatisfied	Very dissatisfied	Did Not Use	Rating Average	Rating Count
56. African-American/Multicultural Student Services	5.9% (1)	17.6% (3)	0.0% (0)	0.0% (0)	76.5% (13)	3.25	17
57. Blackboard/Canvas	17.6% (3)	82.4% (14)	0.0% (0)	0.0% (0)	0.0%	3.18	17
58. Career Services Office	17.6%	41.2% (7)	0.0% (0)	0.0% (0)	41.2% (7)	3.30	17
59. Cultural programming and activities	5.9% (1)	23.5% (4)	0.0% (0)	0.0% (0)	70.6% (12)	3.20	17
60. Degree audit (MAP report)	23.5% (4)	64.7% (11)	0.0% (0)	0.0% (0)	11.8% (2)	3.27	17
61. Financial Aid Office customer service	17.6% (3)	52.9% (9)	0.0% (0)	0.0% (0)	29.4% (5)	3.25	17
62. Dining Services	11.8% (2)	82.4% (14)	5.9% (1)	0.0% (0)	0.0%	3.06	17
63. Graduation Office	17.6%	58.8% (10)	0.0% (0)	0.0% (0)	23.5% (4)	3.23	17
64. Greek life and activities	35.3% (6)	41.2% (7)	0.0% (0)	0.0% (0)	23.5% (4)	3.46	17
65. Health Services	23.5% (4)	58.8% (10)	0.0% (0)	0.0% (0)	17.6% (3)	3.29	17
66. Honor Societies/Departmental Clubs/Special Interest Organizations	23.5% (4)	47.1% (8)	0.0% (0)	0.0% (0)	29.4% (5)	3.33	17
67. International programs and activities	11.8% (2)	29.4% (5)	0.0% (0)	0.0% (0)	58.8% (10)	3.29	17
					answere	d question	17
					skippe	d question	2

34. Questions 56-89For each of these services, activities or programs that you used, please indicate the extent to which you were satisfied that they met your needs. For those that you did not use, mark the "Did Not Use" option.

					skipped o	question	
					answered o	question	1
81. Services for non-traditional students	5.9% (1)	17.6% (3)	0.0% (0)	0.0% (0)	76.5% (13)	3.25	,
80. Scholarships/grants/student employment	17.6% (3)	70.6% (12)	5.9% (1)	0.0% (0)	5.9% (1)	3.13	
79. Residential College programming and activities	5.9% (1)	52.9% (9)	5.9% (1)	0.0% (0)	35.3% (6)	3.00	
78. Registration through myGate	17.6%	82.4% (14)	0.0% (0)	0.0% (0)	0.0%	3.18	
77. Public Safety/Security Services	17.6% (3)	64.7% (11)	0.0% (0)	0.0% (0)	17.6% (3)	3.21	
76. Online courses that are not Blackboard or Canvas	5.9% (1)	35.3% (6)	0.0% (0)	0.0% (0)	58.8% (10)	3.14	
75. NCAA Sports	5.9% (1)	35.3% (6)	0.0% (0)	0.0% (0)	58.8% (10)	3.14	
74. MSU web site	11.8% (2)	88.2% (15)	0.0% (0)	0.0% (0)	0.0%	3.12	
73. Library	17.6%	70.6% (12)	5.9% (1)	0.0% (0)	5.9% (1)	3.13	
72. Lowry Center/Developmental courses and tutoring	5.9% (1)	29.4% (5)	0.0% (0)	0.0% (0)	64.7% (11)	3.17	
71. LGBT programs	0.0% (0)	11.8% (2)	5.9% (1)	0.0% (0)	82.4% (14)	2.67	
70. Intramural Sports and Recreation	29.4% (5)	52.9% (9)	0.0% (0)	0.0% (0)	17.6% (3)	3.36	
69. Internet and wireless access for study and research needs	18.8% (3)	68.8% (11)	12.5% (2)	0.0% (0)	0.0%	3.06	
68. International student support services	11.8% (2)	17.6% (3)	0.0% (0)	0.0% (0)	70.6% (12)	3.40	

34. Questions 56-89For each of these services, activities or programs that you used, please indicate the extent to which you were satisfied that they met your needs. For those that you did not use, mark the "Did Not Use" option.

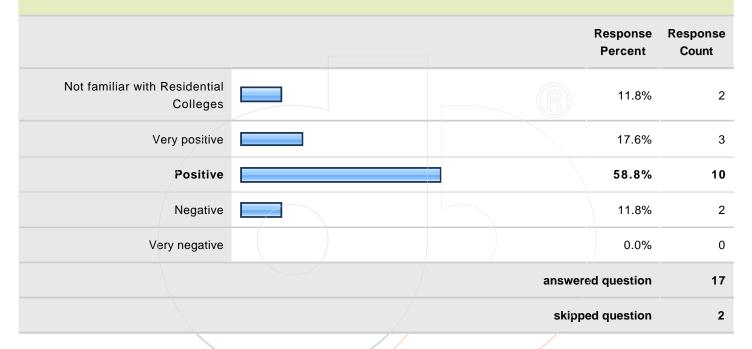
					skipped	question	2
					answered (question	17
89. Women's Center	5.9% (1)	11.8% (2)	0.0% (0)	0.0% (0)	82.4% (14)	3.33	17
88. Wellness Center	47.1% (8)	52.9% (9)	0.0% (0)	0.0% (0)	0.0%	3.47	17
87. Veteran Services	5.9% (1)	11.8% (2)	0.0% (0)	0.0% (0)	82.4% (14)	3.33	17
86. University Counseling Services	5.9% (1)	17.6% (3)	5.9% (1)	0.0% (0)	70.6% (12)	3.00	17
85. Transfer Center	11.8% (2)	52.9% (9)	0.0% (0)	0.0% (0)	35.3% (6)	3.18	17
84. Student Support Services (SSS)	5.9% (1)	29.4% (5)	0.0% (0)	0.0% (0)	64.7% (11)	3.17	17
83. Transcript requests	17.6% (3)	70.6% (12)	11.8% (2)	0.0% (0)	0.0%	3.06	17
82. Student Disability Services (SDS)	17.6% (3)	11.8% (2)	0.0% (0)	0.0% (0)	70.6% (12)	3.60	17



	Response Percent	Respon Count
Did not participate	23.5%	
Frequently	5.9%	
Occasionally	41.2%	
Seldom	29.4%	
	answered question	
	skipped question	

35. 90. To what extent did you participate in Residential College activities? answered question 17 skipped question 2

36. 91. Which phrase best describes your opinion of Residential Colleges?



37. 92. When you graduate how many times will you have studied abroad during your university career?

	Response Percent	Response Count
None	76.5%	13
One	23.5%	4
Two	0.0%	0
Three or more	0.0%	0
	answered question	17
	skipped question	2

38. Questions 93-102 The University has formulated ten desired "Characteristics of the Murray State University Graduate." Please indicate how effective your MSU experience was in enhancing your abilities in each area.

	Very effective	Effective	Ineffective	Very ineffective	Rating Average	Rating Count
93. Engage in mature, independent and creative thought and express that thought effectively in oral and written communication;	37.5% (6)	62.5% (10)	0.0% (0)	0.0% (0)	3.38	16
94. Understand and apply the critical and scientific methodologies that academic disciplines employ to discover knowledge and ascertain its validity;	43.8% (7)	56.3% (9)	0.0% (0)	0.0% (0)	3.44	16
95. Apply sound standards of information gathering, analysis and evaluation to reach logical decisions;	43.8% (7)	56.3% (9)	0.0% (0)	0.0% (0)	3.44	16
96. Understand the roles and applications of science and technology in the solution of the problems of a changing world;	37.5% (6)	62.5% (10)	0.0% (0)	0.0% (0)	3.38	16
97. Demonstrate a critical understanding of the world's historical, literary, philosophical and artistic traditions;	31.3% (5)	68.8% (11)	0.0% (0)	0.0% (0)	3.31	16
98. Understand the dynamics of cultural diversity, of competing economic and political systems, and of complex moral and ethical issues;	43.8% (7)	56.3% (9)	0.0% (0)	0.0% (0)	3.44	16
99. Understand the nature of and engage in ethical behavior and responsible citizenship;	37.5% (6)	62.5% (10)	0.0% (0)	0.0% (0)	3.38	16
				answere	ed question	16
				skinne	ed question	3

38. Questions 93-102 The University has formulated ten desired "Characteristics of the Murray State University Graduate." Please indicate how effective your MSU experience was in enhancing your abilities in each area.

				skipped	question	3
				answered	question	16
102. Value intellectual pursuit and continuous learning in a changing world.	43.8% (7)	56.3% (9)	0.0% (0)	0.0% (0)	3.44	16
101. Demonstrate mastery of a chosen field of study;	43.8% (7)	56.3% (9)	0.0% (0)	0.0% (0)	3.44	16
100. Understand the importance of the behaviors necessary to maintain a healthy lifestyle;	43.8% (7)	56.3% (9)	0.0% (0)	0.0% (0)	3.44	16



39. 103. What do you expect to do after you graduate?

		Response Percent	Response Count
I am unsure of my immediate plans.		0.0%	0
I will look for a job.		17.6%	3
I will continue working in the position I now have.		0.0%	0
I will work at a position I recently accepted.		0.0%	0
I will do additional undergraduate work.		5.9%	1
I will go to graduate school.		58.8%	10
I will go to law school.		0.0%	0
I will go to medical school.		0.0%	0
I will go to other professional school.		17.6%	3
I will not work or attend school.		0.0%	0
	answe	red question	17
	skipp	ped question	2



39. 103. What do you expect to do after you graduate?	
answered question	17
skipped question	2

40. 104. If you are already employed, how closely related is your job to your field of study?

			Response Percent	Response Count
Extremely close		R	0.0%	0
Somewhat close			23.5%	4
Somewhat different			0.0%	0
Extremely different			5.9%	1
I cannot determine			0.0%	0
Does not apply			70.6%	12
		answer	ed question	17
		skipp	ed question	2



41. 105. If you intend to work full-time, what do you expect your salary to be?

		Response Percent	Response Count
Above \$75,000		0.0%	0
\$65,000 - \$75,000		0.0%	0
\$55,000 - \$64,999		5.9%	1
\$45,000 - \$54,999		5.9%	1
\$35,000 - \$44,999		17.6%	3
\$25,000 - \$34,999		0.0%	0
Below \$25,000		11.8%	2
Does not apply		58.8%	10
	answer	ed question	17
	skipp	ed question	2



41. 105. If you intend to work full-time, what do you expect your salary to be? answered question 17 skipped question 2

42. 106. If you intend to continue your education, please indicate which statement best describes the institution you will attend.

		Response Percent	Response Count
Murray State University	B	0.0%	0
University/College in Kentucky		41.2%	7
University/College outside Kentucky		47.1%	8
Does not apply		11.8%	2
	answer	ed question	17
	skipp	ed question	2

43. 107. "I would recommend Murray State University to a prospective student."

	Response Percent	Response Count
Strongly agree	52.9%	9
Agree	41.2%	7
Disagree	5.9%	1
Strongly disagree	0.0%	0
	answered question	17
	skipped question	2

44. Feedback:	
	Response Count
	0
answered question	0
skipped question	19



45. 17. Please identify the program/major in which you are earning a degree. If you have a double major, check both of your majors. (Note: Liberal Arts and Integrated Studies Students, check Liberal Arts or Integrated Studies. Do not check your field of study as a major.)

		Response Percent	Respons Count
Accounting		0.0%	
Advertising		0.0%	
Business Administration (associate's)		0.0%	
Business Administration (bachelor's)		0.0%	
Business GIS (certificate)		0.0%	
Computer Information Systems		0.0%	
Computer Science		0.0%	
Economics		0.0%	
Finance		0.0%	
Graphic Communications Media		0.0%	
International Business		0.0%	
Journalism		0.0%	
Management	mamield) N	0.0%	
Marketing		0.0%	
Organizational Communication		0.0%	
Public Relations		0.0%	
Television Production		0.0%	
Telecommunications Systems Mgmt		0.0%	
	answer	ed question	
	skipp	ed question	1

45. 17. Please identify the program/major in which you are earning a degree. If you have a double major, check both of your majors. (Note: Liberal Arts and Integrated Studies Students, check Liberal Arts or Integrated Studies. Do not check your field of study as a major.)

Career & Technical Education (associate's)	0.0%	0
Career & Technical Education (bachelor's)	0.0%	0
Criminal Justice	0.0%	0
Elementary School Education	0.0%	0
Health & Physical Education	0.0%	0
Interdisciplinary Early Childhood Education	0.0%	0
Learning & Behavior Disorders	0.0%	0
Middle School Education	0.0%	0
Recreation & Leisure Services	0.0%	0
Social Work	0.0%	0
Youth & Nonprofit Leadership	0.0%	0
Art	0.0%	0
Creative Writing (BFA)	0.0%	0
English		0
English Education (TESOL)	0.0%	0
Philosophy	0.0%	0
International Affairs	0.0%	0
Political Science	0.0%	0
Public Administration	0.0%	0
	answered question	0
	skipped question	19

45. 17. Please identify the program/major in which you are earning a degree. If you have a double major, check both of your majors. (Note: Liberal Arts and Integrated Studies Students, check Liberal Arts or Integrated Studies. Do not check your field of study as a major.)

Sociology	0.0%	0
History	0.0%	0
Liberal Arts	0.0%	0
French	0.0%	0
German	0.0%	0
Japanese	0.0%	0
Spanish	0.0%	0
Music	0.0%	0
Music Business	0.0%	0
Psychology	0.0%	0
Theatre	0.0%	0
Biology	0.0%	0
Wildlife & Conservation Biology	0.0%	0
Chemistry	0.0%	0
Applied Physics	0.0%	0
Engineering Physics	0.0%	0
Physics	0.0%	0
Geosciences	0.0%	0
Civil Engineering Technology (associate's)	0.0%	0
Civil Engineering Technology (bachelor's)	0.0%	0
	answered question	0
	skipped question	19

45. 17. Please identify the program/major in which you are earning a degree. If you have a double major, check both of your majors. (Note: Liberal Arts and Integrated Studies Students, check Liberal Arts or Integrated Studies. Do not check your field of study as a major.)

Electromechanical Engineering Technology	0.0%	0
Engineering Graphics & Design	0.0%	0
Interior Design	0.0%	0
Manufacturing Technology	0.0%	0
Occupational Safety and Health	0.0%	0
Industrial Technology (associate's)	0.0%	0
Mathematics	0.0%	0
Telecommunications Systems Mgmt	0.0%	0
Agricultural Science & Technology (associate's)	0.0%	0
Agricultural Science (bachelor's)	0.0%	0
Animal Technology/Animal-Equine	0.0%	0
Animal Technology/Vet Tech, Pre-Vet	0.0%	0
Athletic Training	0.0%	0
Communication Disorders	0.0%	0
Exercise Science	0.0%	0
Nursing	0.0%	0
Nursing/RN to BSN	0.0%	0
Nutrition, Dietetics, & Food Mgmt	0.0%	0
	answered question	0
	skipped question	19

45. 17. Please identify the program/major in which you are earning a degree. If you have a double major, check both of your majors. (Note: Liberal Arts and Integrated Studies Students, check Liberal Arts or Integrated Studies. Do not check your field of study as a major.)

Integrated Studies (BIS)	0.0%	0
General Studies (associate's)	0.0%	0
	answered question	0
	skipped question	19

