## **MSU Senior Survey**

#### 1. 1. Graduation Date

#### **Month**

	May	August	December	Response Count
Please select the month and year that you plan to graduate:	43.2% (16)	5.4% (2)	51.4% (19)	37

#### Year

		/								
Response Count	2020	2019	2018	2017	2016	2015	2014	2013	2012	
37	0.0%	0.0%	0.0%	45.9% (17)	54.1% (20)	0.0%	0.0%	0.0%	0.0%	Please select the month and year that you plan to graduate:
37	uestion	wered q	ans							
0	uestion	inned a	sk							

#### 2. 2. Gender

2. 2. 33.143.			
		Response Percent	Response Count
Female		73.0%	27
Male		27.0%	10
	answer	ed question	37
	skipp	ed question	0

### 3. 3. Ethnic Background

		esponse Percent	Response Count
White		81.1%	30
Black/African-American		10.8%	4
Asian		0.0%	0
Hispanic/Latino		0.0%	0
American Indian/Alaskan Native		2.7%	1
Native Hawaiian/Other Pacific Islander		2.7%	1
Two or more races		2.7%	1
	answered o	question	37
	skipped o	question	0

### 4. 4. Are you a U.S. citizen?

Response Count	Response Percent			
37	100.0%		Yes	
0	0.0%		No	
37	vered question	answ		
0	pped question	skip		

In-state Out-of-state International
International

# 5. 5. What is your residency classification at MSU? answered question 37 skipped question 0

6. 6. Age			
		Response Percent	Response Count
24 or younger		21.6%	8
25-34		21.6%	8
35-44		43.2%	16
45 or older		13.5%	5
	answere	ed question	37
	skippe	ed question	0

# 7. 7. Has either of your parents received a bachelor's degree? Response Percent Count Yes 29.7% 11 No 70.3% 26 answered question 37 skipped question 0

### 8. 8. Has either of your parents received a degree from MSU?

	Response Percent	Response Count
Yes	10.8%	4
No	89.2%	33
	answered question	37
	skipped question	0

#### 9. 9. What was your original entry status to MSU?

		Response Percent	Response Count
Freshman		18.9%	7
Transfer from community college/technical school		67.6%	25
Transfer from 4-yr institution		13.5%	5
		answered question	37
		skipped question	0

### 10. 10. How many credits were transferred?

	Response Percent	Response Count
12 or fewer	0.0%	0
13-30	3.3%	1
31-60	23.3%	7
Over 60	73.3%	22
	answered question	30
	skipped question	7

# 11. 11. Approximately what percent of your University Studies (general education) classes did you take at MSU?

	Response Percent	Response Count
Under 25%	43.3%	13
25-49%	26.7%	8
50-74%	26.7%	8
75-100%	3.3%	1
	answered question	30
	skipped question	7

#### 12. 12. What has been your attendance status at MSU?

		Response Percent	Response Count
Primarily full-time		75.7%	28
Primarily part-time		24.3%	9
	answe	red question	37
	skip	ped question	0



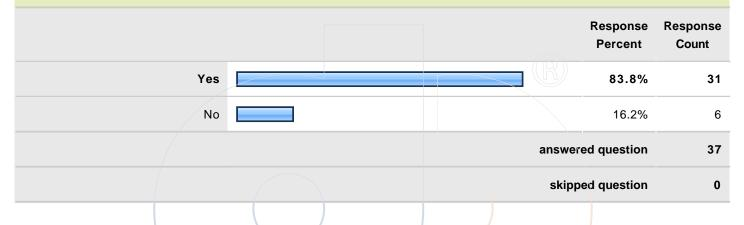
#### 13. 13. In which Residential College are you a member?

		Response Percent	Response Count
Do not know		18.9%	7
Clark College		16.2%	6
Elizabeth College		8.1%	3
Franklin-Springer Colleges		8.1%	3
Hart College		13.5%	5
Hester College		10.8%	4
Regents College		2.7%	1
Richmond College		10.8%	4
White College		10.8%	4
	answered	d question	37
	skippe	d question	0



# 13. 13. In which Residential College are you a member? answered question 37 skipped question 0

# 14. 14. Have you ever received any type of Financial Aid while at MSU? (scholarships, grants, work-study, etc.)



# 15. 15. How many years will it take you to complete your degree from the point of your initial enrollment in college (including any time at a previous institution)?

		Response Percent	Response Count
Two		19.4%	7
Three		8.3%	3
Four		13.9%	5
Five		16.7%	6
Six		13.9%	5
More than six		27.8%	10
	answei	ed question	36
	skipp	ed question	1

16. 16. In what range doe	s your grade point average fall?	
	Response Percent	Response Count
Less than 2.00	0.0%	0
2.00-2.50	2.7%	1
2.51-3.00	35.1%	13
3.01-3.50	27.0%	10
3.51-4.00	35.1%	13
	answered question	37
	skipped question	0

17. 17. Please identify the program/major in which you are earning a degree. If you have a double major, check both of your majors. (Note: Liberal Arts and Integrated Studies Students, check Liberal Arts or Integrated Studies. Do not check your field of study as a major.)

		Response Percent	Response Count
Accounting		0.0%	0
Advertising		0.0%	0
Agricultural Science & Technology (associate's)		0.0%	0
Agricultural Science (bachelor's)		0.0%	0
Animal Technology/Animal-Equine		0.0%	0
Animal Technology/Vet Tech, Pre-Vet		0.0%	0
Applied Physics		0.0%	0
Art		0.0%	0
Athletic Training		0.0%	0
Biology		2.7%	1
Business Administration (associate's)		0.0%	0
Business Administration (bachelor's)		0.0%	0
Career & Technical Education (associate's)		0.0%	0
Career & Technical Education (bachelor's)		0.0%	0
Chemistry		0.0%	0
Civil Engineering Technology (associate's)		0.0%	0
	answer	ed question	37
	skipp	ed question	0

17. 17. Please identify the program/major in which you are earning a degree. If you have a double major, check both of your majors. (Note: Liberal Arts and Integrated Studies Students, check Liberal Arts or Integrated Studies. Do not check your field of study as a major.)

Civil Engineering Technology (bachelor's)	0.0%	0
Communication Disorders	0.0%	0
Community Health	0.0%	0
Computer Information Systems	2.7%	1
Computer Science	0.0%	0
Creative Writing (BFA)	0.0%	0
Criminal Justice	0.0%	0
Economics	0.0%	0
Electromechanical Engineering Technology	0.0%	0
Elementary School Education	0.0%	0
Engineering Graphics & Design	0.0%	0
Engineering Physics	2.7%	1
English	0.0%	0
English Education (TESOL)	0.0%	0
Exercise Science	0.0%	0
Finance	0.0%	0
French	0.0%	0
General Studies (associate's)	5.4%	2
Geosciences	0.0%	0
German	0.0%	0
	answered question	37
	skipped question	0

17. 17. Please identify the program/major in which you are earning a degree. If you have a double major, check both of your majors. (Note: Liberal Arts and Integrated Studies Students, check Liberal Arts or Integrated Studies. Do not check your field of study as a major.)

0	0.0%	Graphic Communications Media
0	0.0%	Health & Physical Education
0	0.0%	Health Information Administration
0	0.0%	History
0	0.0%	Industrial Technology (associate's)
35	94.6%	Integrated Studies (BIS)
0	0.0%	Interdisciplinary Early Childhood Education
0	0.0%	Interior Design
0	0.0%	International Business
0	0.0%	International Studies
0	0.0%	Japanese
0	0.0%	Journalism
0	0.0%	Learning & Behavior Disorders
0	0.0%	Liberal Arts
0	0.0%	Logistics & Supply Chain Management
0	0.0%	Management
0	0.0%	Manufacturing Technology
0	0.0%	Marketing
0	0.0%	Mathematics
37	d question	
0	d question	

17. 17. Please identify the program/major in which you are earning a degree. If you have a double major, check both of your majors. (Note: Liberal Arts and Integrated Studies Students, check Liberal Arts or Integrated Studies. Do not check your field of study as a major.)

Middle School Education	0.0%	0
Music	0.0%	0
Music Business	0.0%	0
Nonprofit Leadership Studies	0.0%	0
Nursing	0.0%	0
Nursing/RN to BSN	0.0%	0
Nutrition, Dietetics, & Food Mgmt	0.0%	0
Occupational Safety and Health	0.0%	0
Organizational Communication	0.0%	0
Philosophy	0.0%	0
Physics	0.0%	0
Political Science	0.0%	0
Psychology	0.0%	0
Public Administration	0.0%	0
Public Relations	0.0%	0
Recreation & Leisure Services	0.0%	0
Social Work	0.0%	0
Sociology	0.0%	0
Spanish	0.0%	0
Telecommunications Systems Mgmt	0.0%	0
	answered question	37
	skipped question	0

17. 17. Please identify the program/major in which you are earning a degree. If you have a double major, check both of your majors. (Note: Liberal Arts and Integrated Studies Students, check Liberal Arts or Integrated Studies. Do not check your field of study as a major.)

Television Production	0.0%	0
Theatre	0.0%	0
Wildlife & Conservation Biology	0.0%	0
	answered question	37
	skipped question	0

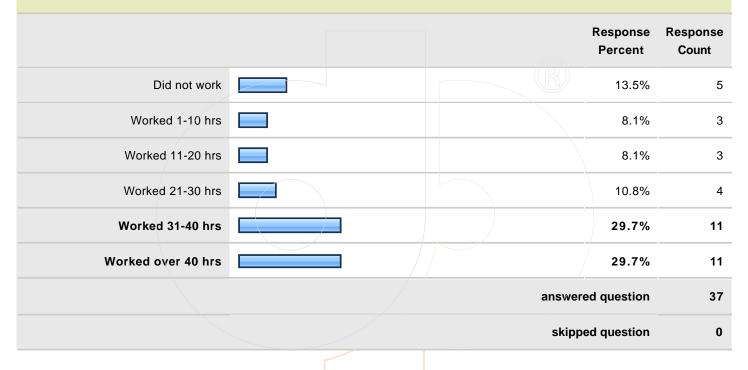
#### 18. 20. What is the highest degree you eventually hope to receive?

		Response Percent	Response Count
Associate		0.0%	0
Baccalaureate		43.2%	16
Graduate		45.9%	17
Professional		10.8%	4
	ansv	vered question	37
	ski	pped question	0

	Response Percent	Respons Count
Did not change major/area	35.1%	1
Did not initially declare major/area	2.7%	
Changed major/area	62.2%	2
	answered question	3
	skipped question	

# 19. 21. Which best describes your situation? answered question 37 skipped question 0

# 20. 22. While school was in session during the past year, how many hours per week, on average, did you work for pay?



#### 21. 23. For the most part, were classes offered at times convenient to you?

	Response Percent	Response Count
Yes	94.6%	35
No	5.4%	2
	answered question	37
	skipped question	0

#### 22. 24. What time would you have preferred?

	Response Percent	Response Count
Late afternoon	0.0%	0
Evening	0.0%	0
Weekend	50.0%	1
During the day	50.0%	1
Online	0.0%	0
	answered question	2
	skipped question	35

# 23. 25. Which best describes the location where you completed the majority of your courses?

		Response Percent	Response Count
Murray		35.1%	13
Paducah		13.5%	5
Ft. Campbell		0.0%	0
Madisonville		5.4%	2
Hopkinsville		5.4%	2
Henderson		10.8%	4
Online		29.7%	11
Other (please specify)		0.0%	0
	answered	question	37
	skipped	question	0

#### 24. 26. Did you take any online courses while at Murray State?

	Response Percent	Response Count
Yes	91.9%	34
No	8.1%	3
	answered question	37
	skipped question	0

# 25. 27. Did it take you an extra semester or more to complete degree requirements at Murray State?

		Response Percent	Response Count
Yes		51.4%	19
No		48.6%	18
	answer	ed question	37
	skipp	ed question	0



#### 26. 28. Why did it take you an extra semester or more?

	·	oonse cent	Response Count
Work obligation limited my enrollment.	4	2.1%	8
Family obligations limited my enrollment.	3	36.8%	7
Tuition and other costs of attendance limited my enrollment.		21.1%	4
A decision to change majors added to my requirements.		36.8%	7
A required course or courses were not offered.		5.3%	1
Credits were lost transferring to Murray State.	1	10.5%	2
Other (please specify)	1	10.5%	2
	answered que	estion	19
	skipped que	estion	18



19 of 42

26. 28. Why did it take you an extra semester or more?	
answered question	19
skipped question	18

#### 27. 29. Did you have trouble getting any course(s) you needed while at Murray State?

		Response Percent	Response Count
Yes		18.9%	7
No		81.1%	30
		answered question	37
		skipped question	0
		\	

### 28. 30. Why did you have trouble getting the course?

		Response Percent	Response Count
The course was not offered the semester I needed it.		85.7%	6
The course was not offered at hours convenient to my work schedule.		0.0%	0
The course was not offered at hours suitable for my school schedule.		14.3%	1
All course sections were closed.		0.0%	0
I was unaware of the prerequisites for the course.		0.0%	0
	answere	ed question	7
	skippe	ed question	30

# 29. 31. Which statement best describes your experience with off-campus coop/internship?

	Response Percent	Response Count
Cannot judge; I did not have one.	73.0%	27
My experience was very valuable.	10.8%	4
My experience was valuable.	10.8%	4
My experience was of little value.	2.7%	1
My experience was of no value.	2.7%	1
	answered question	37
	skipped question	0

# 30. 32. Which statement best describes your experience with on-campus faculty-directed research, scholarly, or creative project?

	Response Percent	Response Count
Cannot judge; I did not have one.	29.7%	11
My experience was very valuable.	35.1%	13
My experience was valuable.	18.9%	7
My experience was of little value.	13.5%	5
My experience was of no value.	2.7%	1
	answered question	37
	skipped question	0

# 31. 33. Which statement best describes your experience with academic advising in your major/area?

		Response Percent	Response Count
Cannot judge; I did not make use of the opportunity.		8.1%	3
was satisfied with information my adviser provided.		78.4%	29
Advice was inaccurate, incomplete, or misleading.		10.8%	4
My adviser was not available.		2.7%	1
	answe	red question	37
	skip	ped question	0

# 31. 33. Which statement best describes your experience with academic advising in your major/area?

37	answered question	
0	skipped question	



# 32. Questions 34-48 For each of these items, indicate the extent to which you were satisfied.

	Very satisfied	Satisfied	Dissatisfied	Very dissatisfied	Rating Average	Rating Count
34. Class size relative to type of course	29.4% (10)	70.6% (24)	0.0% (0)	0.0% (0)	3.29	34
35. Out-of-class availability of faculty	22.9% (8)	74.3% (26)	2.9% (1)	0.0% (0)	3.20	35
36. Effectiveness of your high school preparation for college work	19.4% (7)	55.6% (20)	25.0% (9)	0.0% (0)	2.94	36
37. Fairness of faculty in their treatment of individual students	28.6% (10)	68.6% (24)	2.9% (1)	0.0% (0)	3.26	35
38. Overall quality of instruction at Murray State	36.1% (13)	61.1% (22)	2.8% (1)	0.0% (0)	3.33	36
39. Quality of instruction in University Studies (General Education) courses	36.4% (12)	57.6% (19)	6.1% (2)	0.0% (0)	3.30	33
40. Quality of instruction in your major	44.4% (16)	52.8% (19)	2.8% (1)	0.0% (0)	3.42	36
41. Clarity of program objectives in your major	41.7% (15)	52.8% (19)	5.6% (2)	0.0% (0)	3.36	36
42. Intellectual challenge of the academic program	38.9% (14)	58.3% (21)	2.8% (1)	0.0% (0)	3.36	36
43. Encouragement and information from your major department for employment after graduation	22.9% (8)	54.3% (19)	17.1% (6)	5.7% (2)	2.94	35
44. Availability of opportunities to engage in a faculty-mentored research, scholarly, or creative project in your area of study/interest	28.6% (10)	54.3% (19)	17.1% (6)	0.0% (0)	3.11	35
45. Library hours	37.1% (13)	54.3% (19)	5.7% (2)	2.9% (1)	3.26	35
				answere	ed question	36
				akinna	ed question	1

# 32. Questions 34-48 For each of these items, indicate the extent to which you were satisfied.

					I question I question	36
work spaces available within University Libraries (Waterfield, Pogue and Overby)	36.4% (12)	57.6% (19)	3.0% (1)	3.0% (1)	3.27	33
47. Access to on-hand or electronic library resources 48. Computer, individual and group	30.6% (11)	66.7% (24)	2.8% (1)	0.0% (0)	3.28	36
46 Effectiveness of library personnel in meeting your information needs	28.6% (10)	65.7% (23)	2.9% (1)	2.9% (1)	3.20	35

# 33. Questions 49-55 University Studies is designed to offer you a broad base of skills and knowledge and to prepare you for upper division study. Please indicate how effective University Studies at Murray State was in helping you achieve these goals.

	Very effective	Effective	Ineffective	Very ineffective	Rating Average	Rating Count
49. Writing skills	39.4% (13)	54.5% (18)	6.1% (2)	0.0% (0)	3.33	33
50. Speaking skills	27.3% (9)	69.7% (23)	3.0% (1)	0.0% (0)	3.24	33
51. Critical thinking skills	36.4% (12)	57.6% (19)	6.1% (2)	0.0% (0)	3.30	33
52. Technology skills/computer skills	30.3% (10)	57.6% (19)	12.1% (4)	0.0% (0)	3.18	33
53. General knowledge in the liberal arts and sciences	27.3% (9)	60.6% (20)	12.1% (4)	0.0% (0)	3.15	33
54. International perspectives	24.2% (8)	60.6% (20)	15.2% (5)	0.0% (0)	3.09	33
55. Stimulation of interest in areas outside your chosen field of study	33.3% (11)	54.5% (18)	12.1% (4)	0.0% (0)	3.21	33
				answere	ed question	33
				skippe	ed question	4

34. Questions 56-89For each of these services, activities or programs that you used, please indicate the extent to which you were satisfied that they met your needs. For those that you did not use, mark the "Did Not Use" option.

	Very satisfied	Satisfied	Dissatisfied	Very dissatisfied	Did Not Use	Rating Average	Rating Count
56. African-American/Multicultural Student Services	8.8% (3)	11.8% (4)	2.9% (1)	0.0% (0)	76.5% (26)	3.25	3
57. Blackboard/Canvas	45.7% (16)	51.4% (18)	0.0% (0)	2.9% (1)	0.0%	3.40	3
58. Career Services Office	14.7%	23.5% (8)	2.9% (1)	0.0% (0)	58.8% (20)	3.29	3
59. Cultural programming and activities	5.9% (2)	23.5% (8)	0.0% (0)	0.0% (0)	70.6% (24)	3.20	3
60. Degree audit (MAP report)	37.1% (13)	57.1% (20)	2.9% (1)	0.0% (0)	2.9% (1)	3.35	3
61. Financial Aid Office customer service	38.2% (13)	55.9% (19)	0.0% (0)	2.9% (1)	2.9% (1)	3.33	3
62. Dining Services	14.7% (5)	17.6% (6)	5.9% (2)	0.0% (0)	61.8% (21)	3.23	3
63. Graduation Office	39.4% (13)	36.4% (12)	3.0% (1)	0.0% (0)	21.2% (7)	3.46	3
64. Greek life and activities	5.9% (2)	11.8% (4)	0.0% (0)	2.9% (1)	79.4% (27)	3.00	3
65. Health Services	8.8% (3)	11.8% (4)	0.0% (0)	0.0% (0)	79.4% (27)	3.43	3
66. Honor Societies/Departmental Clubs/Special Interest Organizations	5.9% (2)	23.5% (8)	5.9% (2)	0.0% (0)	64.7% (22)	3.00	3
67. International programs and activities	2.9% (1)	8.8% (3)	2.9% (1)	0.0% (0)	85.3% (29)	3.00	3
					answere	d question	3
					skinno	d question	

34. Questions 56-89For each of these services, activities or programs that you used, please indicate the extent to which you were satisfied that they met your needs. For those that you did not use, mark the "Did Not Use" option.

					skipped (	question	
					answered (	question	;
81. Services for non-traditional students	12.1% (4)	27.3% (9)	6.1% (2)	6.1% (2)	48.5% (16)	2.88	;
80. Scholarships/grants/student employment	17.6% (6)	44.1% (15)	5.9% (2)	0.0% (0)	32.4% (11)	3.17	
79. Residential College programming and activities	11.8% (4)	20.6% (7)	2.9% (1)	2.9% (1)	61.8% (21)	3.08	
78. Registration through myGate	41.2%	58.8% (20)	0.0% (0)	0.0% (0)	0.0%	3.41	
77. Public Safety/Security Services	14.7% (5)	35.3% (12)	0.0% (0)	2.9% (1)	47.1% (16)	3.17	
76. Online courses that are not Blackboard or Canvas	14.7%	32.4% (11)	5.9% (2)	0.0% (0)	47.1% (16)	3.17	
75. NCAA Sports	18.2% (6)	9.1% (3)	6.1% (2)	0.0% (0)	66.7% (22)	3.36	
74. MSU web site	41.2% (14)	47.1% (16)	5.9% (2)	0.0% (0)	5.9% (2)	3.38	
73. Library	36.4% (12)	39.4% (13)	3.0% (1)	0.0% (0)	21.2%	3.42	
72. Lowry Center/Developmental courses and tutoring	5.9% (2)	11.8% (4)	2.9% (1)	0.0% (0)	79.4% (27)	3.14	
71. LGBT programs	2.9% (1)	8.8% (3)	2.9% (1)	0.0% (0)	85.3% (29)	3.00	
70. Intramural Sports and Recreation	6.3% (2)	15.6% (5)	0.0% (0)	0.0% (0)	78.1% (25)	3.29	
69. Internet and wireless access for study and research needs	32.4% (11)	32.4% (11)	8.8% (3)	0.0% (0)	26.5% (9)	3.32	
68. International student support services	6.1% (2)	9.1% (3)	3.0% (1)	0.0% (0)	81.8% (27)	3.17	

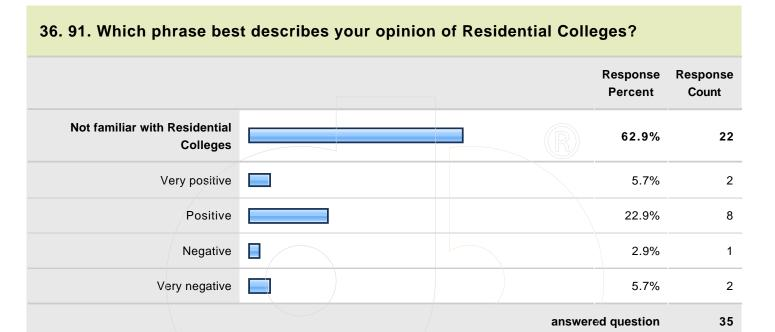
34. Questions 56-89For each of these services, activities or programs that you used, please indicate the extent to which you were satisfied that they met your needs. For those that you did not use, mark the "Did Not Use" option.

					skipped	question	2
					answered	question	35
89. Women's Center	6.1% (2)	9.1% (3)	3.0% (1)	0.0% (0)	81.8% (27)	3.17	33
88. Wellness Center	14.7% (5)	17.6% (6)	0.0% (0)	0.0% (0)	67.6% (23)	3.45	34
87. Veteran Services	8.8% (3)	8.8% (3)	0.0% (0)	0.0% (0)	82.4% (28)	3.50	34
86. University Counseling Services	11.8% (4)	14.7% (5)	2.9% (1)	0.0% (0)	70.6% (24)	3.30	34
85. Transfer Center	26.5% (9)	41.2% (14)	5.9% (2)	0.0% (0)	26.5% (9)	3.28	34
84. Student Support Services (SSS)	9.1% (3)	33.3% (11)	6.1% (2)	0.0% (0)	51.5% (17)	3.06	33
83. Transcript requests	18.2% (6)	45.5% (15)	3.0% (1)	0.0% (0)	33.3% (11)	3.23	33
82. Student Disability Services (SDS)	11.8% (4)	11.8% (4)	5.9% (2)	0.0% (0)	70.6% (24)	3.20	34



	Response Percent
Did not participate	80.0%
Frequently	2.9%
Occasionally	2.9%
Seldom	14.3%
	answered question
	skipped question

# 35. 90. To what extent did you participate in Residential College activities? answered question 35 skipped question 2



#### university career? Response Response Percent Count None 97.1% 34 One 2.9% 1 Two 0.0% 0 Three or more 0.0% 0 answered question 35 skipped question 2

37. 92. When you graduate how many times will you have studied abroad during your

skipped question

2

# 38. Questions 93-102 The University has formulated ten desired "Characteristics of the Murray State University Graduate." Please indicate how effective your MSU experience was in enhancing your abilities in each area.

	Very effective	Effective	Ineffective	Very ineffective	Rating Average	Rating Count
93. Engage in mature, independent and creative thought and express that thought effectively in oral and written communication;	50.0% (17)	44.1% (15)	5.9% (2)	0.0% (0)	3.44	34
94. Understand and apply the critical and scientific methodologies that academic disciplines employ to discover knowledge and ascertain its validity;	32.4% (11)	64.7% (22)	2.9% (1)	0.0% (0)	3.29	34
95. Apply sound standards of information gathering, analysis and evaluation to reach logical decisions;	41.2% (14)	55.9% (19)	2.9% (1)	0.0% (0)	3.38	34
96. Understand the roles and applications of science and technology in the solution of the problems of a changing world;	38.2% (13)	55.9% (19)	5.9% (2)	0.0% (0)	3.32	34
97. Demonstrate a critical understanding of the world's historical, literary, philosophical and artistic traditions;	41.2% (14)	47.1% (16)	8.8% (3)	2.9% (1)	3.26	34
98. Understand the dynamics of cultural diversity, of competing economic and political systems, and of complex moral and ethical issues;	44.1% (15)	52.9% (18)	0.0% (0)	2.9% (1)	3.38	34
99. Understand the nature of and engage in ethical behavior and responsible citizenship;	42.4% (14)	51.5% (17)	3.0% (1)	3.0% (1)	3.33	33
				answere	d question	34
				skippe	ed question	3

# 38. Questions 93-102 The University has formulated ten desired "Characteristics of the Murray State University Graduate." Please indicate how effective your MSU experience was in enhancing your abilities in each area.

101. Demonstrate mastery of a	41.2% (14)	52.9% (18)	5.9% (2)	0.0% (0)	3.35	34
chosen field of study;	. ,					
102. Value intellectual pursuit and continuous learning in a changing	35.3% (12)	55.9% (19)	2.9% (1)	5.9% (2)	3.21	34
world.						
				answered	question	34



#### 39. 103. What do you expect to do after you graduate?

		Response Percent	Response Count
I am unsure of my immediate plans.		11.8%	4
I will look for a job.		32.4%	11
I will continue working in the position I now have.		20.6%	7
I will work at a position I recently accepted.		2.9%	1
I will do additional undergraduate work.		0.0%	0
I will go to graduate school.		23.5%	8
I will go to law school.		2.9%	1
I will go to medical school.		0.0%	0
I will go to other professional school.		5.9%	2
I will not work or attend school.		0.0%	0
	ans	wered question	34
	sk	ipped question	3



39. 103. What do you expect to do after you graduate?	
answered question	34
skipped question	3

# 40. 104. If you are already employed, how closely related is your job to your field of study?

	Response Percent	Response Count
Extremely close	24.2%	8
Somewhat close	9.1%	3
Somewhat different	12.1%	4
Extremely different	21.2%	7
I cannot determine	0.0%	0
Does not apply	33.3%	11
	answered question	33
	skipped question	4



#### 41. 105. If you intend to work full-time, what do you expect your salary to be?

		Response Percent	Response Count
Above \$75,000		20.6%	7
\$65,000 - \$75,000		5.9%	2
\$55,000 - \$64,999		8.8%	3
\$45,000 - \$54,999		8.8%	3
\$35,000 - \$44,999		17.6%	6
\$25,000 - \$34,999		17.6%	6
Below \$25,000		2.9%	1
Does not apply		17.6%	6
	answere	ed question	34
	skippo	ed question	3



# 41. 105. If you intend to work full-time, what do you expect your salary to be? answered question 34 skipped question 3

# 42. 106. If you intend to continue your education, please indicate which statement best describes the institution you will attend.

		Response Percent	Response Count
Murray State University		50.0%	17
University/College in Kentucky		11.8%	4
University/College outside Kentucky		5.9%	2
Does not apply		32.4%	11
	answer	ed question	34
	skipp	ed question	3

### 43. 107. "I would recommend Murray State University to a prospective student."

	Response Percent	Response Count
Strongly agree	70.6%	24
Agree	23.5%	8
Disagree	2.9%	1
Strongly disagree	2.9%	1
	answered question	34
	skipped question	3

44. Feedback:	
	Response Count
	8
answered question	8
skipped question	29



45. 17. Please identify the program/major in which you are earning a degree. If you have a double major, check both of your majors. (Note: Liberal Arts and Integrated Studies Students, check Liberal Arts or Integrated Studies. Do not check your field of study as a major.)

		Response Percent	Response Count
Accounting		0.0%	0
Advertising		0.0%	0
Business Administration (associate's)		0.0%	0
Business Administration (bachelor's)		0.0%	0
Business GIS (certificate)		0.0%	0
Computer Information Systems		0.0%	0
Computer Science		0.0%	0
Economics		0.0%	0
Finance		0.0%	0
Graphic Communications Media		0.0%	0
International Business		0.0%	0
Journalism		0.0%	0
Management	mam	0.0%	0
Marketing		0.0%	0
Organizational Communication		0.0%	0
Public Relations		0.0%	0
Television Production		0.0%	0
Telecommunications Systems Mgmt		0.0%	0
		answered question	0
		skipped question	37

45. 17. Please identify the program/major in which you are earning a degree. If you have a double major, check both of your majors. (Note: Liberal Arts and Integrated Studies Students, check Liberal Arts or Integrated Studies. Do not check your field of study as a major.)

Career & Technical Education (associate's)	0.0%	0
Career & Technical Education (bachelor's)	0.0%	0
Criminal Justice	0.0%	0
Elementary School Education	0.0%	0
Health & Physical Education	0.0%	0
Interdisciplinary Early Childhood Education	0.0%	0
Learning & Behavior Disorders	0.0%	0
Middle School Education	0.0%	0
Recreation & Leisure Services	0.0%	0
Social Work	0.0%	0
Youth & Nonprofit Leadership	0.0%	0
Art	0.0%	0
Creative Writing (BFA)	0.0%	0
English		0
English Education (TESOL)	0.0%	0
Philosophy	0.0%	0
International Affairs	0.0%	0
Political Science	0.0%	0
Public Administration	0.0%	0
	answered question	0
	skipped question	37

45. 17. Please identify the program/major in which you are earning a degree. If you have a double major, check both of your majors. (Note: Liberal Arts and Integrated Studies Students, check Liberal Arts or Integrated Studies. Do not check your field of study as a major.)

Sociology			0.0%	0
History			0.0%	0
Liberal Arts			0.0%	0
French			0.0%	0
German			0.0%	0
Japanese			0.0%	0
Spanish			0.0%	0
Music			0.0%	0
Music Business			0.0%	0
Psychology			0.0%	0
Theatre	//		0.0%	0
Biology			0.0%	0
Wildlife & Conservation Biology			0.0%	0
Chemistry			0.0%	0
Applied Physics	0		0.0%	0
Engineering Physics	M ( M ) ( M		0.0%	0
Physics			0.0%	0
Geosciences			0.0%	0
Civil Engineering Technology (associate's)			0.0%	0
Civil Engineering Technology (bachelor's)			0.0%	0
		answere	d question	0
		skippe	d question	37

45. 17. Please identify the program/major in which you are earning a degree. If you have a double major, check both of your majors. (Note: Liberal Arts and Integrated Studies Students, check Liberal Arts or Integrated Studies. Do not check your field of study as a major.)

Electromechanical Engineering Technology	0.0%	0
Engineering Graphics & Design	0.0%	0
Interior Design	0.0%	0
Manufacturing Technology	0.0%	0
Occupational Safety and Health	0.0%	0
Industrial Technology (associate's)	0.0%	0
Mathematics	0.0%	0
Telecommunications Systems Mgmt	0.0%	0
Agricultural Science & Technology (associate's)	0.0%	0
Agricultural Science (bachelor's)	0.0%	0
Animal Technology/Animal-Equine	0.0%	0
Animal Technology/Vet Tech, Pre-Vet	0.0%	0
Athletic Training	0.0%	0
Communication Disorders	0.0%	0
Exercise Science	0.0%	0
Nursing	0.0%	0
Nursing/RN to BSN	0.0%	0
Nutrition, Dietetics, & Food Mgmt	0.0%	0
	answered question	0
	skipped question	37

45. 17. Please identify the program/major in which you are earning a degree. If you have a double major, check both of your majors. (Note: Liberal Arts and Integrated Studies Students, check Liberal Arts or Integrated Studies. Do not check your field of study as a major.)

Integrated Studies (BIS)	0.0%	0
General Studies (associate's)	0.0%	0
	answered question	0
	answered question	U

