MSU Senior Survey

1. 1. Graduation Date

Month

	May	August	December	Response Count
Please select the month and year that you plan to graduate:	71.4% (5)	0.0% (0)	28.6% (2)	7

Year

	2012	2013	2014	2015	2016	2017	2018	2019	2020	Response Count
Please select the month and year that you plan to graduate:	0.0%	0.0%	0.0%	0.0%	28.6% (2)	71.4% (5)	0.0%	0.0%	0.0%	7
							ansv	wered q	uestion	7

0

skipped question

2. 2. Gender

Response Count	Response Percent		
3	42.9%		Female
4	57.1%		Male
7	red question	answer	
C	ed question	skipp	

3. 3. Ethnic Background

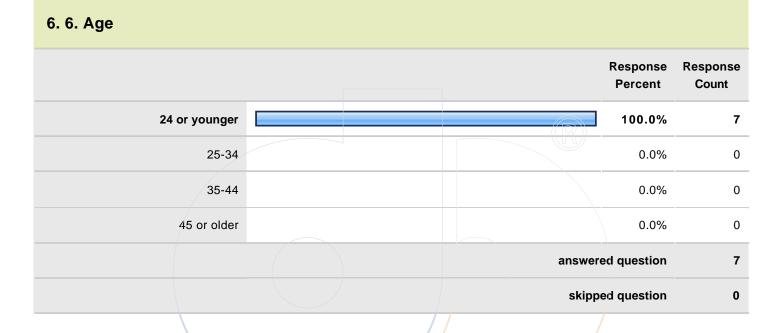
		Response Percent	Response Count
White		100.0%	7
Black/African-American		0.0%	0
Asian		0.0%	0
Hispanic/Latino		0.0%	0
American Indian/Alaskan Native		0.0%	0
Native Hawaiian/Other Pacific Islander		0.0%	0
Two or more races		0.0%	0
	answere	d question	7
	skippe	d question	0

4. 4. Are you a U.S. citizen?

Response Count	Response Percent				
5	83.3%			Yes	
1	16.7%		0	No	
6	ed question	answer			
1	ed question	skipp			

	Percent
In-state	71.4%
Out-of-state	14.3%
International	14.3%
	answered question
	skipped question

5. 5. What is your residency classification at MSU? answered question 7 skipped question 0



7. 7. Has either of your pa	rents received a bachelor's degree?	
	Response Percent	Response Count
Yes	28.6%	2
No	71.4%	5
	answered question	7
	skipped question	0

8. 8. Has either of your parents received a degree from MSU?

	Response Percent	Response Count
Yes	28.6%	2
No	71.4%	5
	answered question	7
	skipped question	0

9. 9. What was your original entry status to MSU?



10. 10. How many credits were transferred?

	Response Percent	Response Count
12 or fewer	0.0%	0
13-30	50.0%	1
31-60	0.0%	0
Over 60	50.0%	1
	answered question	2
	skipped question	5

11. 11. Approximately what percent of your University Studies (general education) classes did you take at MSU?

Response Percent	Response Count
0.0%	0
0.0%	0
100.0%	2
0.0%	0
answered question	2
skipped question	5
	0.0% 0.0% 100.0% 0.0% answered question

12. 12. What has been your attendance status at MSU?

		Response Percent	Response Count
Primarily full-time		100.0%	7
Primarily part-time		0.0%	0
	answei	ed question	7
	skipp	ed question	0



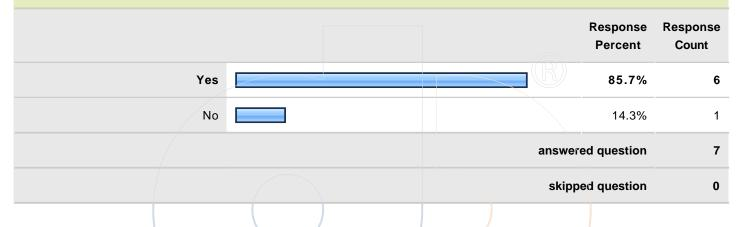
13. 13. In which Residential College are you a member?

		Response Percent	Response Count
Do not know		14.3%	1
Clark College		0.0%	0
Elizabeth College		0.0%	0
Franklin-Springer Colleges		14.3%	1
Hart College		42.9%	3
Hester College		14.3%	1
Regents College		0.0%	0
Richmond College		0.0%	0
White College		14.3%	1
	answer	ed question	7
	skipp	ed question	0



13. 13. In which Residential College are you a member? answered question 7 skipped question 0

14. 14. Have you ever received any type of Financial Aid while at MSU? (scholarships, grants, work-study, etc.)



15. 15. How many years will it take you to complete your degree from the point of your initial enrollment in college (including any time at a previous institution)?

	Response Percent	Response Count
Two	0.0%	0
Three	14.3%	1
Four	57.1%	4
Five	28.6%	2
Six	0.0%	0
More than six	0.0%	0
	answered question	7
	skipped question	0

	Response Percent	Respons Count
Less than 2.00	0.0%	
2.00-2.50	0.0%	
2.51-3.00	42.9%	
3.01-3.50	14.3%	
3.51-4.00	42.9%	
	answered question	
	skipped question	

17. 17. Please identify the program/major in which you are earning a degree. If you have a double major, check both of your majors. (Note: Liberal Arts and Integrated Studies Students, check Liberal Arts or Integrated Studies. Do not check your field of study as a major.)

		Response Percent	Response Count
Accounting		0.0%	0
Advertising		0.0%	0
Agricultural Science & Technology (associate's)		0.0%	0
Agricultural Science (bachelor's)		0.0%	0
Animal Technology/Animal-Equine		0.0%	0
Animal Technology/Vet Tech, Pre-Vet		0.0%	0
Applied Physics		0.0%	0
Art		0.0%	0
Athletic Training		0.0%	0
Biology		14.3%	1
Business Administration (associate's)		0.0%	0
Business Administration (bachelor's)		0.0%	0
Career & Technical Education (associate's)		0.0%	0
Career & Technical Education (bachelor's)		0.0%	0
Chemistry		100.0%	7
Civil Engineering Technology (associate's)		0.0%	0
	answered	question	7
	skipped	question	0

Civil Engineering Technology (bachelor's)	0.0%	0
Communication Disorders	0.0%	0
Community Health	0.0%	0
Computer Information Systems	0.0%	0
Computer Science	0.0%	0
Creative Writing (BFA)	0.0%	0
Criminal Justice	14.3%	1
Economics	0.0%	0
Electromechanical Engineering Technology	0.0%	0
Elementary School Education	0.0%	0
Engineering Graphics & Design	0.0%	0
Engineering Physics	0.0%	0
English	0.0%	0
English Education (TESOL)	0.0%	0
Exercise Science	0.0%	0
Finance	0.0%	0
French	0.0%	0
General Studies (associate's)	0.0%	0
Geosciences	0.0%	0
German	0.0%	0
	answered question	7
	skipped question	0

Graphic Communications Media	0.0%	0
Health & Physical Education	0.0%	0
Health Information Administration	0.0%	0
History	0.0%	0
Industrial Technology (associate's)	0.0%	0
Integrated Studies (BIS)	0.0%	0
Interdisciplinary Early Childhood Education	0.0%	0
Interior Design	0.0%	0
International Business	0.0%	0
International Studies	0.0%	0
Japanese	0.0%	0
Journalism	0.0%	0
Learning & Behavior Disorders	0.0%	0
Liberal Arts	0.0%	0
Logistics & Supply Chain Management	0.0%	0
Management	0.0%	0
Manufacturing Technology	0.0%	0
Marketing	0.0%	0
Mathematics	0.0%	0
	answered question	7
	skipped question	0

17. 17. Please identify the program/major in which you are earning a degree. If you have a double major, check both of your majors. (Note: Liberal Arts and Integrated Studies Students, check Liberal Arts or Integrated Studies. Do not check your field of study as a major.)

Middle School Education	0.0%	0
Music	0.0%	0
Music Business	0.0%	0
Nonprofit Leadership Studies	0.0%	0
Nursing	0.0%	0
Nursing/RN to BSN	0.0%	0
Nutrition, Dietetics, & Food Mgmt	0.0%	0
Occupational Safety and Health	0.0%	0
Organizational Communication	0.0%	0
Philosophy	0.0%	0
Physics	0.0%	0
Political Science	0.0%	0
Psychology	0.0%	0
Public Administration	0.0%	0
Public Relations	0.0%	0
Recreation & Leisure Services	0.0%	0
Social Work	0.0%	0
Sociology	0.0%	0
Spanish	0.0%	0
Telecommunications Systems Mgmt	0.0%	0
	answered question	7
	skipped question	0

Television Production	0.0%	0
Theatre	0.0%	0
Wildlife & Conservation Biology	0.0%	0
	answered question	7
	skipped question	0

18. 20. What is the highest degree you eventually hope to receive?

		Response Percent	Response Count
Associate		0.0%	0
Baccalaureate		28.6%	2
Graduate		42.9%	3
Professional		28.6%	2
		answered question	7
		skipped question	0

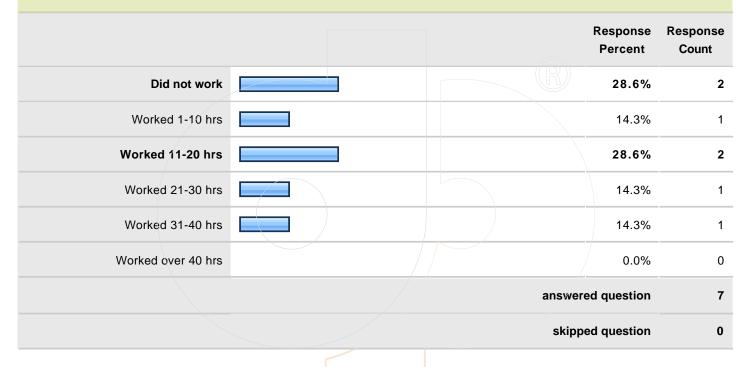
19. 21	Which be	st describes	s your situation?
--------	----------	--------------	-------------------

	Response Percent	Response Count
Did not change major/area	28.6%	2
Did not initially declare major/area	0.0%	0
Changed major/area	71.4%	5
	answered question	7
	skipped question	0



19. 21. Which best describes your situation? answered question 7 skipped question 0

20. 22. While school was in session during the past year, how many hours per week, on average, did you work for pay?



21. 23. For the most part, were classes offered at times convenient to you?

	Response Percent	Response Count
Yes	85.7%	6
No	14.3%	1
	answered question	7
	skipped question	0

22. 24. What time would you have preferred?

	Response Percent	Response Count
Late afternoon	0.0%	0
Evening	100.0%	1
Weekend	0.0%	0
During the day	0.0%	0
Online	0.0%	0
	answered question	1
	skipped question	6

23. 25. Which best describes the location where you completed the majority of your courses?

	Response Percent	Response Count
Murray	100.0%	7
Paducah	0.0%	0
Ft. Campbell	0.0%	0
Madisonville	0.0%	0
Hopkinsville	0.0%	0
Henderson	0.0%	0
Online	0.0%	0
Other (please specify)	0.0%	0
	answered question	7
	skipped question	0

24. 26. Did you take any online courses while at Murray State?

	Response Percent	Response Count
Yes	71.4%	5
No	28.6%	2
	answered question	7
	skipped question	0

25. 27. Did it take you an extra semester or more to complete degree requirements at Murray State?

	Response Percent	Response Count
Yes	42.9%	3
No	57.1%	4
	answered question	7
	skipped question	0



26. 28. Why did it take you an extra semester or more?

		Response Percent	Response Count
Work obligation limited my enrollment.		0.0%	0
Family obligations limited my enrollment.		0.0%	0
Tuition and other costs of attendance limited my enrollment.		0.0%	0
A decision to change majors added to my requirements.		33.3%	1
A required course or courses were not offered.		33.3%	1
Credits were lost transferring to Murray State.		0.0%	0
Other (please specify)		33.3%	1
	answer	ed question	3
	skipp	ed question	4



26. 28. Why did it take you an extra semester or more? answered question 3 skipped question 4

27. 29. Did you have trouble getting any course(s) you needed while at Murray State?

	Response Percent	
3.6% 2	28.6%	Yes
.4% 5	71.4%	No
ition 7	answered question	
stion 0	skipped question	

28. 30. Why did you have trouble getting the course?

		Response Percent	Response Count
The course was not offered the semester I needed it.		50.0%	1
The course was not offered at hours convenient to my work schedule.		0.0%	0
The course was not offered at hours suitable for my school schedule.		50.0%	1
All course sections were closed.		0.0%	0
I was unaware of the prerequisites for the course.		0.0%	0
	answere	ed question	2
	skippe	ed question	5

29. 31. Which statement best describes your experience with off-campus coop/internship?

		Response Percent	Response Count
Cannot judge; I did not have one.		57.1%	4
My experience was very valuable.		14.3%	1
My experience was valuable.		28.6%	2
My experience was of little value.		0.0%	0
My experience was of no value.		0.0%	0
	answered	d question	7
	skippe	d question	0

30. 32. Which statement best describes your experience with on-campus faculty-directed research, scholarly, or creative project?

	Response Percent	Response Count
Cannot judge; I did not have one.	14.3%	1
My experience was very valuable.	14.3%	1
My experience was valuable.	71.4%	5
My experience was of little value.	0.0%	0
My experience was of no value.	0.0%	0
	answered question	7
	skipped question	0

31. 33. Which statement best describes your experience with academic advising in your major/area?

	Response Percent	Response Count
Cannot judge; I did not make use of the opportunity.	0.0%	0
I was satisfied with information my adviser provided.	71.4%	5
Advice was inaccurate, incomplete, or misleading.	28.6%	2
My adviser was not available.	0.0%	0
	answered question	7
	skipped question	0
/		



31. 33. Which statement best describes your experience with academic advising in your major/area?

7	answered question	
0	skipped question	



32. Questions 34-48 For each of these items, indicate the extent to which you were satisfied.

	Very satisfied	Satisfied	Dissatisfied	Very dissatisfied	Rating Average	Rating Count
34. Class size relative to type of course	33.3% (2)	66.7% (4)	0.0% (0)	0.0% (0)	3.33	6
35. Out-of-class availability of faculty	0.0% (0)	100.0% (6)	0.0% (0)	0.0% (0)	3.00	6
36. Effectiveness of your high school preparation for college work	16.7% (1)	50.0% (3)	16.7% (1)	16.7% (1)	2.67	6
37. Fairness of faculty in their treatment of individual students	0.0% (0)	83.3% (5)	16.7% (1)	0.0% (0)	2.83	6
38. Overall quality of instruction at Murray State	16.7% (1)	66.7% (4)	16.7% (1)	0.0% (0)	3.00	6
39. Quality of instruction in University Studies (General Education) courses	0.0% (0)	83.3% (5)	0.0% (0)	16.7% (1)	2.67	6
40. Quality of instruction in your major	16.7% (1)	83.3% (5)	0.0% (0)	0.0% (0)	3.17	6
41. Clarity of program objectives in your major	33.3% (2)	50.0% (3)	16.7% (1)	0.0% (0)	3.17	6
42. Intellectual challenge of the academic program	33.3% (2)	66.7% (4)	0.0% (0)	0.0% (0)	3.33	6
43. Encouragement and information from your major department for employment after graduation	16.7% (1)	50.0% (3)	16.7% (1)	16.7% (1)	2.67	(
44. Availability of opportunities to engage in a faculty-mentored research, scholarly, or creative project in your area of study/interest	33.3% (2)	16.7% (1)	50.0% (3)	0.0% (0)	2.83	(
45. Library hours	0.0% (0)	83.3% (5)	0.0% (0)	16.7% (1)	2.67	(
				answere	ed question	(
					ed question	,

32. Questions 34-48 For each of these items, indicate the extent to which you were satisfied.

47. Access to on-hand or						
electronic library resources	0.0% (0)	100.0% (6)	0.0% (0)	0.0% (0)	3.00	6
48. Computer, individual and group						,
work spaces available within University Libraries (Waterfield,	16.7% (1)	66.7% (4)	16.7% (1)	0.0% (0)	3.00	6
Pogue and Overby)						
				answered	question	6

33. Questions 49-55 University Studies is designed to offer you a broad base of skills and knowledge and to prepare you for upper division study. Please indicate how effective University Studies at Murray State was in helping you achieve these goals.

	Very effective	Effective	Ineffective	Very ineffective	Rating Average	Rating Count
49. Writing skills	16.7% (1)	66.7% (4)	16.7% (1)	0.0% (0)	3.00	6
50. Speaking skills	16.7% (1)	66.7% (4)	0.0% (0)	16.7% (1)	2.83	6
51. Critical thinking skills	33.3% (2)	66.7% (4)	0.0% (0)	0.0% (0)	3.33	6
52. Technology skills/computer skills	16.7% (1)	83.3% (5)	0.0% (0)	0.0% (0)	3.17	6
53. General knowledge in the liberal arts and sciences	16.7% (1)	83.3% (5)	0.0% (0)	0.0% (0)	3.17	6
54. International perspectives	16.7% (1)	66.7% (4)	0.0% (0)	16.7% (1)	2.83	6
55. Stimulation of interest in areas outside your chosen field of study	16.7% (1)	66.7% (4)	0.0% (0)	16.7% (1)	2.83	6
				answere	ed question	6
				skippe	ed question	1

34. Questions 56-89For each of these services, activities or programs that you used, please indicate the extent to which you were satisfied that they met your needs. For those that you did not use, mark the "Did Not Use" option.

	Very satisfied	Satisfied	Dissatisfied	Very dissatisfied	Did Not Use	Rating Average	Rating Count
56. African-American/Multicultural Student Services	0.0% (0)	16.7% (1)	0.0% (0)	0.0% (0)	83.3% (5)	3.00	6
57. Blackboard/Canvas	0.0% (0)	83.3% (5)	0.0% (0)	16.7% (1)	0.0%	2.67	6
58. Career Services Office	0.0% (0)	66.7% (4)	0.0% (0)	0.0% (0)	33.3% (2)	3.00	6
59. Cultural programming and activities	0.0% (0)	16.7% (1)	0.0% (0)	0.0% (0)	83.3% (5)	3.00	6
60. Degree audit (MAP report)	50.0% (3)	33.3% (2)	0.0% (0)	0.0% (0)	16.7% (1)	3.60	6
61. Financial Aid Office customer service	0.0% (0)	83.3% (5)	16.7% (1)	0.0% (0)	0.0%	2.83	6
62. Dining Services	0.0% (0)	66.7% (4)	0.0% (0)	0.0% (0)	33.3% (2)	3.00	6
63. Graduation Office	0.0% (0)	50.0% (3)	16.7% (1)	0.0% (0)	33.3% (2)	2.75	6
64. Greek life and activities	16.7% (1)	66.7% (4)	0.0% (0)	0.0% (0)	16.7% (1)	3.20	6
65. Health Services	16.7% (1)	33.3% (2)	0.0% (0)	0.0% (0)	50.0% (3)	3.33	6
66. Honor Societies/Departmental Clubs/Special Interest Organizations	16.7% (1)	33.3% (2)	0.0% (0)	0.0% (0)	50.0% (3)	3.33	6
67. International programs and activities	0.0% (0)	16.7% (1)	0.0% (0)	0.0% (0)	83.3% (5)	3.00	6
					answere	d question	6
					skippe	d question	1

34. Questions 56-89For each of these services, activities or programs that you used, please indicate the extent to which you were satisfied that they met your needs. For those that you did not use, mark the "Did Not Use" option.

					skipped (question	
					answered (question	
81. Services for non-traditional students	0.0% (0)	16.7% (1)	0.0% (0)	0.0% (0)	83.3% (5)	3.00	
80. Scholarships/grants/student employment	16.7% (1)	66.7% (4)	0.0% (0)	0.0% (0)	16.7% (1)	3.20	
79. Residential College programming and activities	16.7% (1)	33.3% (2)	0.0% (0)	0.0% (0)	50.0% (3)	3.33	
78. Registration through myGate	16.7%	66.7%	16.7% (1)	0.0% (0)	0.0%	3.00	
77. Public Safety/Security Services	16.7% (1)	50.0% (3)	0.0% (0)	16.7% (1)	16.7% (1)	2.80	
76. Online courses that are not Blackboard or Canvas	0.0% (0)	16.7% (1)	0.0% (0)	0.0% (0)	83.3% (5)	3.00	
75. NCAA Sports	16.7% (1)	50.0% (3)	0.0% (0)	0.0% (0)	33.3% (2)	3.25	
74. MSU web site	16.7% (1)	83.3% (5)	0.0% (0)	0.0% (0)	0.0%	3.17	
73. Library	16.7% (1)	83.3% (5)	0.0% (0)	0.0% (0)	0.0%	3.17	
72. Lowry Center/Developmental courses and tutoring	0.0% (0)	16.7% (1)	0.0% (0)	0.0% (0)	83.3% (5)	3.00	
71. LGBT programs	0.0% (0)	16.7% (1)	0.0% (0)	0.0% (0)	83.3% (5)	3.00	
70. Intramural Sports and Recreation	16.7% (1)	33.3% (2)	0.0% (0)	0.0% (0)	50.0% (3)	3.33	
69. Internet and wireless access for study and research needs	16.7% (1)	83.3% (5)	0.0% (0)	0.0% (0)	0.0%	3.17	
68. International student support services	0.0% (0)	16.7% (1)	0.0% (0)	0.0% (0)	83.3% (5)	3.00	

34. Questions 56-89For each of these services, activities or programs that you used, please indicate the extent to which you were satisfied that they met your needs. For those that you did not use, mark the "Did Not Use" option.

					skipped	question	1
					answered	question	6
89. Women's Center	0.0% (0)	16.7% (1)	0.0% (0)	0.0% (0)	83.3% (5)	3.00	6
88. Wellness Center	16.7% (1)	66.7% (4)	0.0% (0)	0.0% (0)	16.7% (1)	3.20	6
87. Veteran Services	0.0% (0)	16.7% (1)	0.0% (0)	0.0% (0)	83.3% (5)	3.00	6
86. University Counseling Services	16.7% (1)	16.7% (1)	16.7% (1)	0.0% (0)	50.0%	3.00	6
85. Transfer Center	0.0% (0)	66.7% (4)	0.0% (0)	0.0% (0)	33.3%	3.00	6
84. Student Support Services (SSS)	0.0% (0)	33.3% (2)	0.0% (0)	0.0% (0)	66.7% (4)	3.00	6
83. Transcript requests	0.0% (0)	50.0% (3)	16.7% (1)	0.0% (0)	33.3% (2)	2.75	6
82. Student Disability Services (SDS)	0.0% (0)	33.3% (2)	0.0% (0)	0.0% (0)	66.7% (4)	3.00	6



	Response Percent	Respo Cou
Did not participate	50.0%	
Frequently	33.3%	
Occasionally	0.0%	
Seldom	16.7%	
	answered question	
	skipped question	

35. 90. To what extent did you participate in Residential College activities? answered question 6 skipped question 1

36. 91. Which phrase best describes your opinion of Residential Colleges?

		Response Percent	Response Count
Not familiar with Residential Colleges		16.7%	1
Very positive		16.7%	1
Positive		50.0%	3
Negative		16.7%	1
Very negative		0.0%	0
	answer	ed question	6
	skipp	ed question	1

37. 92. When you graduate how many times will you have studied abroad during your university career?

	Response Percent	Response Count
None	100.0%	6
One	0.0%	0
Two	0.0%	0
Three or more	0.0%	0
	answered question	6
	skipped question	1

38. Questions 93-102 The University has formulated ten desired "Characteristics of the Murray State University Graduate." Please indicate how effective your MSU experience was in enhancing your abilities in each area.

	Very effective	Effective	Ineffective	Very ineffective	Rating Average	Rating Count
93. Engage in mature, independent and creative thought and express that thought effectively in oral and written communication;	33.3% (2)	50.0% (3)	16.7% (1)	0.0% (0)	3.17	6
94. Understand and apply the critical and scientific						
methodologies that academic disciplines employ to discover knowledge and ascertain its validity;	33.3% (2)	66.7% (4)	0.0% (0)	0.0% (0)	3.33	6
95. Apply sound standards of information gathering, analysis and evaluation to reach logical decisions;	33.3% (2)	66.7% (4)	0.0% (0)	0.0% (0)	3.33	6
96. Understand the roles and applications of science and technology in the solution of the problems of a changing world;	33.3% (2)	66.7% (4)	0.0% (0)	0.0% (0)	3.33	6
97. Demonstrate a critical understanding of the world's historical, literary, philosophical and artistic traditions;	16.7% (1)	66.7% (4)	16.7% (1)	0.0% (0)	3.00	6
98. Understand the dynamics of cultural diversity, of competing economic and political systems, and of complex moral and ethical issues;	16.7% (1)	83.3% (5)	0.0% (0)	0.0% (0)	3.17	6
99. Understand the nature of and engage in ethical behavior and responsible citizenship;	16.7% (1)	83.3% (5)	0.0% (0)	0.0% (0)	3.17	6
				answere	ed question	6
				skinne	ed question	1

38. Questions 93-102 The University has formulated ten desired "Characteristics of the Murray State University Graduate." Please indicate how effective your MSU experience was in enhancing your abilities in each area.

				answered	question	6
continuous learning in a changing world.	40.0% (2)	40.0% (2)	20.0% (1)	0.0% (0)	3.20	5
102. Value intellectual pursuit and						
101. Demonstrate mastery of a chosen field of study;	33.3% (2)	66.7% (4)	0.0% (0)	0.0% (0)	3.33	6
100. Understand the importance of the behaviors necessary to maintain a healthy lifestyle;	16.7% (1)	66.7% (4)	0.0% (0)	16.7% (1)	2.83	6



39. 103. What do you expect to do after you graduate?

	Response Percent	Response Count
I am unsure of my immediate plans.	0.0%	0
I will look for a job.	50.0%	3
I will continue working in the position I now have.	0.0%	0
I will work at a position I recently accepted.	0.0%	0
I will do additional undergraduate work.	0.0%	0
I will go to graduate school.	16.7%	1
I will go to law school.	0.0%	0
I will go to medical school.	16.7%	1
I will go to other professional school.	16.7%	1
I will not work or attend school.	0.0%	0
	answered question	6
	skipped question	1



39. 103. What do you expect to do after you graduate?	
answered question	6
skipped question	1

40. 104. If you are already employed, how closely related is your job to your field of study?

		Response Percent	Response Count
Extremely close		0.0%	0
Somewhat close		16.7%	1
Somewhat different		0.0%	0
Extremely different		0.0%	0
I cannot determine		0.0%	0
Does not apply		83.3%	5
	answer	ed question	6
	skipp	ed question	1



41. 105. If you intend to work full-time, what do you expect your salary to be?

	Response Percent	Response Count
Above \$75,000	16.7%	1
\$65,000 - \$75,000	0.0%	0
\$55,000 - \$64,999	33.3%	2
\$45,000 - \$54,999	33.3%	2
\$35,000 - \$44,999	0.0%	0
\$25,000 - \$34,999	0.0%	0
Below \$25,000	16.7%	1
Does not apply	0.0%	0
	answered question	6
	skipped question	1



41. 105. If you intend to work full-time, what do you expect your salary to be? answered question 6 skipped question 1

42. 106. If you intend to continue your education, please indicate which statement best describes the institution you will attend.

		Response Percent	Response Count
Murray State University	B	16.7%	1
University/College in Kentucky		33.3%	2
University/College outside Kentucky		16.7%	1
Does not apply		33.3%	2
	answe	red question	6
	skipp	ed question	1

43. 107. "I would recommend Murray State University to a prospective student."

	Response Percent	Response Count
Strongly agree	66.7%	4
Agree	33.3%	2
Disagree	0.0%	0
Strongly disagree	0.0%	0
	answered question	
	skipped question	1

44. Feedback:	
	Response Count
	0
answered question	0
skipped question	7



45. 17. Please identify the program/major in which you are earning a degree. If you have a double major, check both of your majors. (Note: Liberal Arts and Integrated Studies Students, check Liberal Arts or Integrated Studies. Do not check your field of study as a major.)

		Response Percent	Response Count
Accounting		0.0%	0
Advertising		0.0%	0
Business Administration (associate's)		0.0%	0
Business Administration (bachelor's)		0.0%	0
Business GIS (certificate)		0.0%	0
Computer Information Systems		0.0%	0
Computer Science		0.0%	0
Economics		0.0%	0
Finance		0.0%	0
Graphic Communications Media		0.0%	0
International Business		0.0%	0
Journalism		0.0%	0
Management	m a m	0.0%	0
Marketing		0.0%	0
Organizational Communication		0.0%	0
Public Relations		0.0%	0
Television Production		0.0%	0
Telecommunications Systems Mgmt		0.0%	0
		answered question	0
		skipped question	7

45. 17. Please identify the program/major in which you are earning a degree. If you have a double major, check both of your majors. (Note: Liberal Arts and Integrated Studies Students, check Liberal Arts or Integrated Studies. Do not check your field of study as a major.)

Career & Technical Education (associate's) Career & Technical Education (bachelor's) Criminal Justice Elementary School Education Health & Physical Education Interdisciplinary Early Childhood Education Learning & Behavior Disorders Middle School Education Recreation & Leisure Services Social Work Youth & Nonprofit Leadership Art Creative Writing (BFA) English English Education (TESOL) Philosophy 0.0% 0.0% 0.0% 0.0% 0.0% 0.0% 0.0% 0.0% 0.0% 0.0% 0.0% 0.0% 0.0% 0.0%	
(bachelor's) Criminal Justice Elementary School Education Health & Physical Education Interdisciplinary Early Childhood Education Learning & Behavior Disorders Middle School Education Recreation & Leisure Services Social Work Youth & Nonprofit Leadership Art Creative Writing (BFA) English English Education (TESOL)	0
Elementary School Education Health & Physical Education O.0% Interdisciplinary Early Childhood Education Learning & Behavior Disorders Middle School Education Recreation & Leisure Services O.0% Youth & Nonprofit Leadership Art O.0% Creative Writing (BFA) English English Education (TESOL)	0
Health & Physical Education Interdisciplinary Early Childhood Education Learning & Behavior Disorders Middle School Education Recreation & Leisure Services Social Work Youth & Nonprofit Leadership Art 0.0% Creative Writing (BFA) English English Education (TESOL)	0
Interdisciplinary Early Childhood Education Learning & Behavior Disorders 0.0% Middle School Education Recreation & Leisure Services 0.0% Social Work 0.0% Youth & Nonprofit Leadership 0.0% Creative Writing (BFA) English English Education (TESOL) 0.0%	0
Education Learning & Behavior Disorders 0.0% Middle School Education Recreation & Leisure Services 0.0% Social Work 0.0% Youth & Nonprofit Leadership 0.0% Creative Writing (BFA) English English Education (TESOL)	0
Middle School Education Recreation & Leisure Services 0.0% Social Work Youth & Nonprofit Leadership 0.0% Art 0.0% Creative Writing (BFA) English English Education (TESOL)	0
Recreation & Leisure Services 0.0% Social Work 7 outh & Nonprofit Leadership 0.0% Art 0.0% Creative Writing (BFA) English English Education (TESOL) 0.0%	0
Social Work Youth & Nonprofit Leadership 0.0% Art 0.0% Creative Writing (BFA) English English Education (TESOL) 0.0%	0
Youth & Nonprofit Leadership Art 0.0% Creative Writing (BFA) English 0.0% English Education (TESOL)	0
Art 0.0% Creative Writing (BFA) 0.0% English 0.0% English Education (TESOL) 0.0%	0
Creative Writing (BFA) English 0.0% English Education (TESOL) 0.0%	0
English 0.0% English Education (TESOL) 0.0%	0
English Education (TESOL) 0.0%	0
	0
Philosophy 0.0%	0
	0
International Affairs 0.0%	0
Political Science 0.0%	0
Public Administration 0.0%	0
answered question	0
skipped question	7

45. 17. Please identify the program/major in which you are earning a degree. If you have a double major, check both of your majors. (Note: Liberal Arts and Integrated Studies Students, check Liberal Arts or Integrated Studies. Do not check your field of study as a major.)

skipped question	7
answered question	0
0.0%	0
0.0%	0
0.0%	0
0.0%	0
0.0%	0
0.0%	0
0.0%	0
0.0%	0
0.0%	C
0.0%	0
	(
	(
	(
0.0%	C
	0.0% 0.0% 0.0% 0.0% 0.0% 0.0% 0.0% 0.0%

45. 17. Please identify the program/major in which you are earning a degree. If you have a double major, check both of your majors. (Note: Liberal Arts and Integrated Studies Students, check Liberal Arts or Integrated Studies. Do not check your field of study as a major.)

Electromechanical Engineering Technology	0.0%	0
Engineering Graphics & Design	0.0%	0
Interior Design	0.0%	0
Manufacturing Technology	0.0%	0
Occupational Safety and Health	0.0%	0
Industrial Technology (associate's)	0.0%	0
Mathematics	0.0%	0
Telecommunications Systems Mgmt	0.0%	0
Agricultural Science & Technology (associate's)	0.0%	0
Agricultural Science (bachelor's)	0.0%	0
Animal Technology/Animal-Equine	0.0%	0
Animal Technology/Vet Tech, Pre-Vet	0.0%	0
Athletic Training		0
Communication Disorders	0.0%	0
Exercise Science	0.0%	0
Nursing	0.0%	0
Nursing/RN to BSN	0.0%	0
Nutrition, Dietetics, & Food Mgmt	0.0%	0
	answered question	0
	skipped question	7

Integrated Studies (BIS)	0.0%	0
General Studies (associate's)	0.0%	0
	answered question	0
	skipped question	7

