#### **MSU Senior Survey**

#### 1. 1. Graduation Date

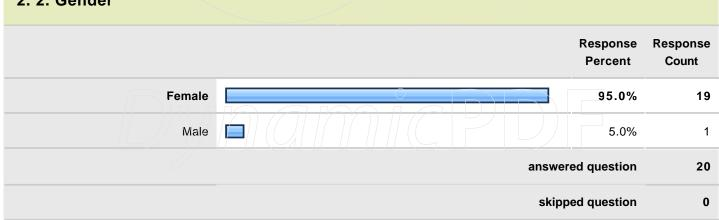
#### Month

	Мау	August	December	Response Count
Please select the month and year that you plan to graduate:	100.0% (20)	0.0% (0)	0.0% (0)	20

#### Year

	2012	2013	2014	2015	2016	2017	2018	2019	2020	Response Count
Please select the month and year that you plan to graduate:	0.0%	0.0%	0.0%	0.0%	0.0%	100.0% (20)	0.0%	0.0%	0.0%	20
							ans	wered q	uestion	20
							sk	ipped q	uestion	0

#### 2. 2. Gender



#### 3. 3. Ethnic Background

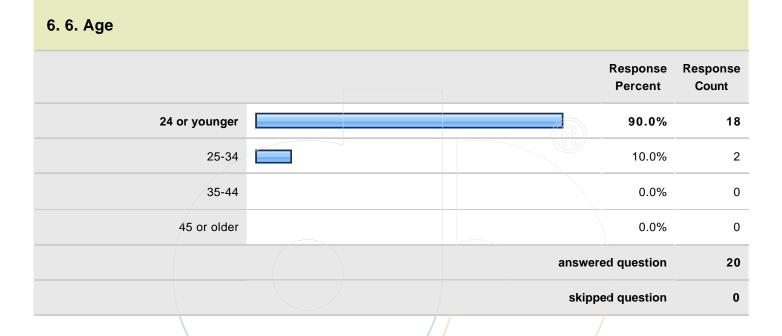
		Response Percent	Response Count
White		95.0%	19
Black/African-American		5.0%	1
Asian		0.0%	0
Hispanic/Latino		0.0%	0
American Indian/Alaskan Native		0.0%	0
Native Hawaiian/Other Pacific Islander		0.0%	0
Two or more races		0.0%	0
	answere	ed question	20
	skippe	ed question	0

#### 4. 4. Are you a U.S. citizen?

Response Count	Response Percent			
20	100.0%			Yes
0	0.0%			No
20	red question	answer		
0	ed question	skipp		

5. 5. What is your residen	cy classification at MSU?	
	Response Percent	Response Count
In-state	75.0%	15
Out-of-state	25.0%	5
International	0.0%	0
	answered question	20
	skipped question	0

# 5. 5. What is your residency classification at MSU? answered question 20 skipped question 0

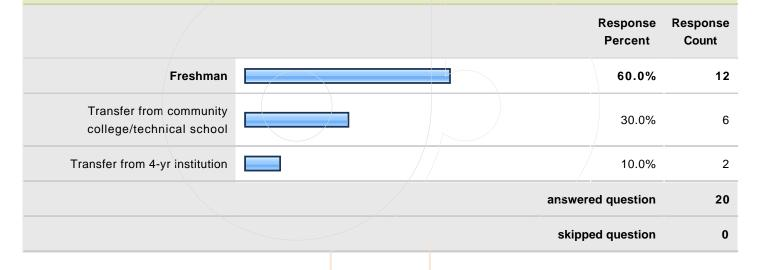


7. 7. Has either of your par	ents received a bachelor's degree?	
	Response Percent	Response Count
Yes	63.2%	12
No	36.8%	7
	answered question	19
	skipped question	1

#### 8. 8. Has either of your parents received a degree from MSU?

	Response Percent	Response Count
Yes	20.0%	4
No	80.0%	16
	answered question	20
	skipped question	0

#### 9. 9. What was your original entry status to MSU?



#### 10. 10. How many credits were transferred?

	Response Percent	Response Count
12 or fewer	12.5%	1
13-30	0.0%	0
31-60	25.0%	2
Over 60	62.5%	5
	answered question	8
	skipped question	12

### 11. 11. Approximately what percent of your University Studies (general education) classes did you take at MSU?

	Response Percent	Response Count
Under 25%	50.0%	4
25-49%	12.5%	1
50-74%	25.0%	2
75-100%	12.5%	1
	answered question	8
	skipped question	12

#### 12. 12. What has been your attendance status at MSU?

		Response Percent	Response Count
Primarily full-time		100.0%	20
Primarily part-time		0.0%	0
	answe	ed question	20
	skipp	ed question	0



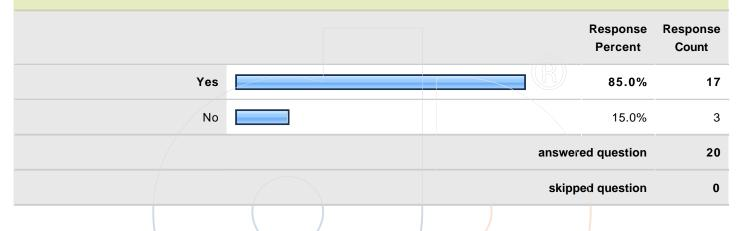
#### 13. 13. In which Residential College are you a member?

		Response Percent	Response Count
Do not know		10.0%	2
Clark College		5.0%	1
Elizabeth College		15.0%	3
Franklin-Springer Colleges		10.0%	2
Hart College		10.0%	2
Hester College	B	15.0%	3
Regents College		35.0%	7
Richmond College		0.0%	0
White College		0.0%	0
	answer	ed question	20
	skipp	ed question	0



# 13. 13. In which Residential College are you a member? answered question 20 skipped question 0

## 14. 14. Have you ever received any type of Financial Aid while at MSU? (scholarships, grants, work-study, etc.)



## 15. 15. How many years will it take you to complete your degree from the point of your initial enrollment in college (including any time at a previous institution)?

	Response Percent	Response Count
Two	0.0%	0
Three	15.0%	3
Four	65.0%	13
Five	5.0%	1
Six	10.0%	2
More than six	5.0%	1
	answered question	20
	skipped question	0

16. 16. In what range doe	s your grade point average fall?	
	Response Percent	Response Count
Less than 2.00	0.0%	0
2.00-2.50	0.0%	0
2.51-3.00	0.0%	0
3.01-3.50	50.0%	10
3.51-4.00	50.0%	10
	answered question	20
	skipped question	0

17. 17. Please identify the program/major in which you are earning a degree. If you have a double major, check both of your majors. (Note: Liberal Arts and Integrated Studies Students, check Liberal Arts or Integrated Studies. Do not check your field of study as a major.)

		Response Percent	Response Count
Accounting		0.0%	0
Advertising		0.0%	0
Agricultural Science & Technology (associate's)		0.0%	0
Agricultural Science (bachelor's)		0.0%	0
Animal Technology/Animal-Equine		0.0%	0
Animal Technology/Vet Tech, Pre-Vet		0.0%	0
Applied Physics		0.0%	0
Art		0.0%	0
Athletic Training		0.0%	0
Biology		0.0%	C
Business Administration (associate's)		0.0%	C
Business Administration (bachelor's)	mamiaDM	0.0%	C
Career & Technical Education (associate's)		0.0%	C
Career & Technical Education (bachelor's)		0.0%	C
Chemistry		0.0%	C
Civil Engineering Technology (associate's)		0.0%	C
	answere	ed question	20
	skippe	ed question	0

Civil Engineering Technology (bachelor's)	0.0%	0
Communication Disorders	100.0%	20
Community Health	0.0%	0
Computer Information Systems	0.0%	0
Computer Science	0.0%	0
Creative Writing (BFA)	0.0%	0
Criminal Justice	0.0%	0
Economics	0.0%	0
Electromechanical Engineering Technology	0.0%	0
Elementary School Education	0.0%	0
Engineering Graphics & Design	0.0%	0
Engineering Physics	0.0%	0
English	0.0%	0
English Education (TESOL)	0.0%	0
Exercise Science	0.0%	0
Finance	0.0%	0
French	0.0%	0
General Studies (associate's)	0.0%	0
Geosciences	0.0%	0
German	0.0%	0
	answered question	20
	skipped question	0

0	0.0%	Graphic Communications Media
0	0.0%	Health & Physical Education
0	0.0%	Health Information Administration
0	0.0%	History
0	0.0%	Industrial Technology (associate's)
0	0.0%	Integrated Studies (BIS)
0	0.0%	Interdisciplinary Early Childhood Education
C	0.0%	Interior Design
0	0.0%	International Business
0	0.0%	International Studies
0	0.0%	Japanese
0	0.0%	Journalism
C	0.0%	Learning & Behavior Disorders
C	0.0%	Liberal Arts
0	0.0%	Logistics & Supply Chain Management
C	0.0%	Management
C	0.0%	Manufacturing Technology
0	0.0%	Marketing
C	0.0%	Mathematics
20	ed question	
0	ed question	

17. 17. Please identify the program/major in which you are earning a degree. If you have a double major, check both of your majors. (Note: Liberal Arts and Integrated Studies Students, check Liberal Arts or Integrated Studies. Do not check your field of study as a major.)

Middle School Education	0.0%	0
Music	0.0%	0
Music Business	0.0%	0
Nonprofit Leadership Studies	0.0%	0
Nursing	0.0%	0
Nursing/RN to BSN	0.0%	0
Nutrition, Dietetics, & Food Mgmt	0.0%	0
Occupational Safety and Health	0.0%	0
Organizational Communication	0.0%	0
Philosophy	0.0%	0
Physics	0.0%	0
Political Science	0.0%	0
Psychology	0.0%	0
Public Administration	0.0%	0
Public Relations	0.0%	0
Recreation & Leisure Services	0.0%	0
Social Work	0.0%	0
Sociology	0.0%	0
Spanish	0.0%	0
Telecommunications Systems Mgmt	0.0%	0
	answered question	20
	skipped question	0


Television Production	0.0%	0
Theatre	0.0%	0
Wildlife & Conservation Biology	0.0%	0
	answered question	20
	skipped question	0

#### 18. 20. What is the highest degree you eventually hope to receive?

		Response Percent	Response Count
Associate		0.0%	0
Baccalaureate		5.0%	1
Graduate		90.0%	18
Professional		5.0%	1
		answered question	20
		skipped question	0

#### 19. 21. Which best describes your situation?

	Response Percent	Response Count
Did not change major/area	75.0%	15
Did not initially declare major/area	0.0%	0
Changed major/area	25.0%	5
	answered question	20
	skipped question	0



# 19. 21. Which best describes your situation? answered question 20 skipped question 0

## 20. 22. While school was in session during the past year, how many hours per week, on average, did you work for pay?



#### 21. 23. For the most part, were classes offered at times convenient to you?

	Response Percent	Response Count
Yes	100.0%	20
No	0.0%	0
	answered question	20
	skipped question	0

#### 22. 24. What time would you have preferred?

	Response Percent	Response Count
Late afternoon	0.0%	0
Evening	0.0%	0
Weekend	0.0%	0
During the day	0.0%	0
Online	0.0%	0
	answered question	0
	skipped question	20

## 23. 25. Which best describes the location where you completed the majority of your courses?

	Response Percent	Response Count
Murray	100.0%	20
Paducah	0.0%	0
Ft. Campbell	0.0%	0
Madisonville	0.0%	0
Hopkinsville	0.0%	0
Henderson	0.0%	0
Online	0.0%	0
Other (please specify)	0.0%	0
	answered question	20
	skipped question	0

	Response Percent	Response Count
Yes	90.0%	18
No	10.0%	2
	answered question	20
	skipped question	0

## 25. 27. Did it take you an extra semester or more to complete degree requirements at Murray State?

		Response Percent	Response Count
Yes		20.0%	4
No		80.0%	16
	answe	red question	20
	skip	ped question	0



#### 26. 28. Why did it take you an extra semester or more?

		Response Percent	Response Count
Work obligation limited my enrollment.		0.0%	0
Family obligations limited my enrollment.		0.0%	0
Tuition and other costs of attendance limited my enrollment.		0.0%	0
A decision to change majors added to my requirements.		75.0%	3
A required course or courses were not offered.		0.0%	0
Credits were lost transferring to Murray State.		0.0%	0
Other (please specify)		25.0%	1
	answer	ed question	4
	skipp	ed question	16



## 26. 28. Why did it take you an extra semester or more? answered question 4 skipped question 16

#### 27. 29. Did you have trouble getting any course(s) you needed while at Murray State?

			Response Percent	Response Count
Yes			10.0%	2
No			90.0%	18
		answe	red question	20
		skipį	ed question	0

#### 28. 30. Why did you have trouble getting the course?

		Response Percent	Response Count
The course was not offered the semester I needed it.		50.0%	1
The course was not offered at hours convenient to my work schedule.	mamieDM	0.0%	0
The course was not offered at hours suitable for my school schedule.		50.0%	1
All course sections were closed.		0.0%	0
I was unaware of the prerequisites for the course.		0.0%	0
	answere	d question	2
	skippe	d question	18

## 29. 31. Which statement best describes your experience with off-campus coop/internship?

	Response Percent	Response Count
Cannot judge; I did not have one.	80.0%	16
My experience was very valuable.	0.0%	0
My experience was valuable.	15.0%	3
My experience was of little value.	5.0%	1
My experience was of no value.	0.0%	0
	answered question	20
	skipped question	0

## 30. 32. Which statement best describes your experience with on-campus faculty-directed research, scholarly, or creative project?

	Response Percent	Response Count
Cannot judge; I did not have one.	60.0%	12
My experience was very valuable.	20.0%	4
My experience was valuable.	20.0%	4
My experience was of little value.	0.0%	0
My experience was of no value.	0.0%	0
	answered question	20
	skipped question	0

### 31. 33. Which statement best describes your experience with academic advising in your major/area?

	Response Percent	Response Count
Cannot judge; I did not make use of the opportunity.	0.0%	0
I was satisfied with information my adviser provided.	95.0%	19
Advice was inaccurate, incomplete, or misleading.	5.0%	1
My adviser was not available.	0.0%	0
	answered question	20
	skipped question	0



### 31. 33. Which statement best describes your experience with academic advising in your major/area?

n 20	answered question
n 0	skipped question



### 32. Questions 34-48 For each of these items, indicate the extent to which you were satisfied.

	Very satisfied	Satisfied	Dissatisfied	Very dissatisfied	Rating Average	Rating Count
34. Class size relative to type of course	35.0% (7)	60.0% (12)	5.0% (1)	0.0% (0)	3.30	20
35. Out-of-class availability of faculty	35.0% (7)	55.0% (11)	10.0% (2)	0.0% (0)	3.25	20
36. Effectiveness of your high school preparation for college work	15.0% (3)	60.0% (12)	15.0% (3)	10.0% (2)	2.80	20
37. Fairness of faculty in their treatment of individual students	30.0% (6)	60.0% (12)	5.0% (1)	5.0% (1)	3.15	20
38. Overall quality of instruction at Murray State	30.0% (6)	65.0% (13)	0.0% (0)	5.0% (1)	3.20	20
39. Quality of instruction in University Studies (General Education) courses	10.0% (2)	65.0% (13)	25.0% (5)	0.0% (0)	2.85	20
40. Quality of instruction in your major	50.0% (10)	35.0% (7)	10.0% (2)	5.0% (1)	3.30	20
41. Clarity of program objectives in your major	50.0% (10)	40.0% (8)	5.0% (1)	5.0% (1)	3.35	20
42. Intellectual challenge of the academic program	70.0% (14)	25.0% (5)	0.0% (0)	5.0% (1)	3.60	20
43. Encouragement and information from your major department for employment after graduation	55.0% (11)	30.0% (6)	10.0% (2)	5.0% (1)	3.35	20
44. Availability of opportunities to engage in a faculty-mentored research, scholarly, or creative project in your area of study/interest	20.0% (4)	50.0% (10)	25.0% (5)	5.0% (1)	2.85	20
45. Library hours	25.0% (5)	70.0% (14)	0.0% (0)	5.0% (1)	3.15	20
				answere	ed question	20
				-1-5	ed question	0

### 32. Questions 34-48 For each of these items, indicate the extent to which you were satisfied.

46 Effectiveness of library personnel in meeting your information needs	25.0% (5)	70.0% (14)	0.0% (0)	5.0% (1)	3.15	20
47. Access to on-hand or electronic library resources	25.0% (5)	75.0% (15)	0.0% (0)	0.0% (0)	3.25	20
48. Computer, individual and group work spaces available within University Libraries (Waterfield, Pogue and Overby)	30.0% (6)	55.0% (11)	15.0% (3)	0.0% (0)	3.15	20
				answered	l question	20
				skipped	I question	0

## 33. Questions 49-55 University Studies is designed to offer you a broad base of skills and knowledge and to prepare you for upper division study. Please indicate how effective University Studies at Murray State was in helping you achieve these goals.

	Very effective	Effective	Ineffective	Very ineffective	Rating Average	Rating Count
49. Writing skills	30.0% (6)	45.0% (9)	25.0% (5)	0.0% (0)	3.05	20
50. Speaking skills	45.0% (9)	55.0% (11)	0.0% (0)	0.0% (0)	3.45	20
51. Critical thinking skills	35.0% (7)	55.0% (11)	10.0% (2)	0.0% (0)	3.25	20
52. Technology skills/computer skills	15.0% (3)	50.0% (10)	35.0% (7)	0.0% (0)	2.80	20
53. General knowledge in the liberal arts and sciences	10.0% (2)	75.0% (15)	15.0% (3)	0.0% (0)	2.95	20
54. International perspectives	25.0% (5)	65.0% (13)	10.0% (2)	0.0% (0)	3.15	20
55. Stimulation of interest in areas outside your chosen field of study	30.0% (6)	65.0% (13)	5.0% (1)	0.0% (0)	3.25	20
				answere	ed question	20
				skippe	ed question	0

34. Questions 56-89For each of these services, activities or programs that you used, please indicate the extent to which you were satisfied that they met your needs. For those that you did not use, mark the "Did Not Use" option.

	Very satisfied	Satisfied	Dissatisfied	Very dissatisfied	Did Not Use	Rating Average	Rating Count
56. African-American/Multicultural Student Services	0.0% (0)	11.1% (2)	0.0% (0)	0.0% (0)	88.9% (16)	3.00	1
57. Blackboard/Canvas	5.6% (1)	88.9% (16)	5.6% (1)	0.0% (0)	0.0%	3.00	1
58. Career Services Office	5.6% (1)	33.3% (6)	0.0% (0)	0.0% (0)	61.1% (11)	3.14	1
59. Cultural programming and activities	5.9% (1)	11.8% (2)	0.0% (0)	0.0% (0)	82.4% (14)	3.33	1
60. Degree audit (MAP report)	35.3% (6)	58.8% (10)	0.0% (0)	0.0% (0)	5.9% (1)	3.38	1
61. Financial Aid Office customer service	5.9% (1)	58.8% (10)	5.9% (1)	5.9% (1)	23.5% (4)	2.85	1
62. Dining Services	11.8% (2)	47.1% (8)	5.9% (1)	17.6% (3)	17.6% (3)	2.64	1
63. Graduation Office	5.9% (1)	64.7% (11)	0.0% (0)	5.9% (1)	23.5% (4)	2.92	1
64. Greek life and activities	29.4% (5)	11.8% (2)	0.0% (0)	0.0% (0)	58.8% (10)	3.71	1
65. Health Services	16.7%	50.0% (9)	16.7% (3)	0.0% (0)	16.7% (3)	3.00	1
66. Honor Societies/Departmental Clubs/Special Interest Organizations	17.6% (3)	58.8% (10)	0.0% (0)	0.0% (0)	23.5% (4)	3.23	1
67. International programs and activities	0.0% (0)	17.6% (3)	0.0% (0)	0.0% (0)	82.4% (14)	3.00	1
					answere	d question	1
					ekinno	d question	

34. Questions 56-89For each of these services, activities or programs that you used, please indicate the extent to which you were satisfied that they met your needs. For those that you did not use, mark the "Did Not Use" option.

					skipped (	question	
					answered o	question	1
81. Services for non-traditional students	0.0% (0)	5.9% (1)	0.0% (0)	0.0% (0)	94.1% (16)	3.00	1
80. Scholarships/grants/student employment	33.3% (6)	38.9% (7)	11.1% (2)	0.0% (0)	16.7% (3)	3.27	
79. Residential College programming and activities	5.9% (1)	47.1% (8)	0.0% (0)	0.0% (0)	47.1% (8)	3.11	
78. Registration through myGate	11.8%	88.2% (15)	0.0% (0)	0.0% (0)	0.0%	3.12	
77. Public Safety/Security Services	12.5% (2)	31.3% (5)	0.0% (0)	12.5% (2)	43.8% (7)	2.78	
76. Online courses that are not Blackboard or Canvas	5.9% (1)	23.5% (4)	5.9% (1)	0.0% (0)	64.7% (11)	3.00	
75. NCAA Sports	11.8% (2)	17.6% (3)	0.0% (0)	0.0% (0)	70.6% (12)	3.40	
74. MSU web site	11.8% (2)	76.5% (13)	11.8% (2)	0.0% (0)	0.0%	3.00	
73. Library	29.4%	47.1% (8)	5.9% (1)	5.9% (1)	11.8% (2)	3.13	
72. Lowry Center/Developmental courses and tutoring	0.0% (0)	17.6% (3)	0.0% (0)	0.0% (0)	82.4% (14)	3.00	
71. LGBT programs	0.0% (0)	5.9% (1)	0.0% (0)	0.0% (0)	94.1% (16)	3.00	
70. Intramural Sports and Recreation	11.8% (2)	35.3% (6)	0.0% (0)	5.9% (1)	47.1% (8)	3.00	
69. Internet and wireless access for study and research needs	11.1% (2)	61.1% (11)	16.7% (3)	0.0% (0)	11.1% (2)	2.94	
68. International student support services	0.0% (0)	5.9% (1)	0.0% (0)	0.0% (0)	94.1% (16)	3.00	

34. Questions 56-89For each of these services, activities or programs that you used, please indicate the extent to which you were satisfied that they met your needs. For those that you did not use, mark the "Did Not Use" option.

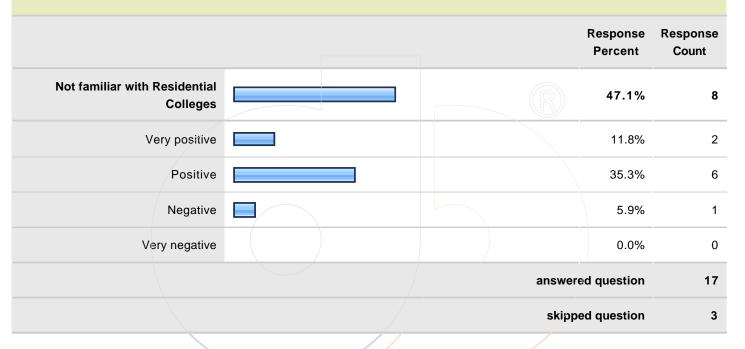
					skipped	question	2
					answered (	question	18
89. Women's Center	0.0% (0)	11.8% (2)	0.0% (0)	0.0% (0)	88.2% (15)	3.00	17
88. Wellness Center	27.8% (5)	44.4% (8)	11.1% (2)	0.0% (0)	16.7% (3)	3.20	18
87. Veteran Services	0.0% (0)	5.9% (1)	0.0% (0)	0.0% (0)	94.1% (16)	3.00	17
86. University Counseling Services	0.0% (0)	5.9% (1)	5.9% (1)	0.0% (0)	88.2% (15)	2.50	17
85. Transfer Center	11.8% (2)	23.5% (4)	0.0% (0)	0.0% (0)	64.7%	3.33	17
84. Student Support Services (SSS)	5.9% (1)	5.9% (1)	0.0% (0)	0.0% (0)	88.2% (15)	3.50	17
83. Transcript requests	27.8% (5)	50.0% (9)	11.1% (2)	0.0% (0)	11.1% (2)	3.19	18
82. Student Disability Services (SDS)	0.0% (0)	5.9% (1)	0.0% (0)	0.0% (0)	94.1% (16)	3.00	17



	Response Percent	Respon Count
Did not participate	44.4%	
Frequently	5.6%	
Occasionally	22.2%	
Seldom	27.8%	
	answered question	
	skipped question	

# 35. 90. To what extent did you participate in Residential College activities? answered question 18 skipped question 2

#### 36. 91. Which phrase best describes your opinion of Residential Colleges?



## 37. 92. When you graduate how many times will you have studied abroad during your university career?

	Response Percent	Response Count
None	70.6%	12
One	23.5%	4
Two	5.9%	1
Three or more	0.0%	0
	answered question	17
	skipped question	3

## 38. Questions 93-102 The University has formulated ten desired "Characteristics of the Murray State University Graduate." Please indicate how effective your MSU experience was in enhancing your abilities in each area.

	Very effective	Effective	Ineffective	Very ineffective	Rating Average	Rating Count
93. Engage in mature, independent and creative thought and express that thought effectively in oral and written communication;	58.8% (10)	41.2% (7)	0.0% (0)	0.0% (0)	3.59	17
94. Understand and apply the critical and scientific methodologies that academic disciplines employ to discover knowledge and ascertain its validity;	29.4% (5)	58.8% (10)	11.8% (2)	0.0% (0)	3.18	17
95. Apply sound standards of information gathering, analysis and evaluation to reach logical decisions;	41.2% (7)	52.9% (9)	5.9% (1)	0.0% (0)	3.35	17
96. Understand the roles and applications of science and technology in the solution of the problems of a changing world;	23.5% (4)	70.6% (12)	5.9% (1)	0.0% (0)	3.18	17
97. Demonstrate a critical understanding of the world's historical, literary, philosophical and artistic traditions;	17.6% (3)	76.5% (13)	5.9% (1)	0.0% (0)	3.12	17
98. Understand the dynamics of cultural diversity, of competing economic and political systems, and of complex moral and ethical issues;	29.4% (5)	58.8% (10)	11.8% (2)	0.0% (0)	3.18	17
99. Understand the nature of and engage in ethical behavior and responsible citizenship;	35.3% (6)	58.8% (10)	5.9% (1)	0.0% (0)	3.29	17
				answere	ed question	17
				skinne	ed question	3

## 38. Questions 93-102 The University has formulated ten desired "Characteristics of the Murray State University Graduate." Please indicate how effective your MSU experience was in enhancing your abilities in each area.

101. Demonstrate mastery of a	64.7% (11)	35.3% (6)	0.0% (0)	0.0% (0)	3.65	17
chosen field of study;	,					
102. Value intellectual pursuit and continuous learning in a changing world.	64.7% (11)	35.3% (6)	0.0% (0)	0.0% (0)	3.65	17
				answered	I question	17



#### 39. 103. What do you expect to do after you graduate?

		ponse rcent	Response Count
I am unsure of my immediate plans.		5.6%	1
I will look for a job.		5.6%	1
I will continue working in the position I now have.		0.0%	0
I will work at a position I recently accepted.		0.0%	0
I will do additional undergraduate work.		0.0%	0
I will go to graduate school.	8	88.9%	16
I will go to law school.		0.0%	0
I will go to medical school.		0.0%	0
I will go to other professional school.		0.0%	0
I will not work or attend school.		0.0%	0
	answered que	estion	18
	skipped qu	estion	2



39. 103. What do you expect to do after you graduate?	
answered question	18
skipped question	2

## 40. 104. If you are already employed, how closely related is your job to your field of study?

		Response Percent	Response Count
Extremely close	B	0.0%	0
Somewhat close		17.6%	3
Somewhat different		0.0%	0
Extremely different		11.8%	2
I cannot determine		0.0%	0
Does not apply		70.6%	12
	answer	ed question	17
	skipp	ed question	3



#### 41. 105. If you intend to work full-time, what do you expect your salary to be?

		Response Percent	Response Count
Above \$75,000		0.0%	0
\$65,000 - \$75,000		17.6%	3
\$55,000 - \$64,999		5.9%	1
\$45,000 - \$54,999		0.0%	0
\$35,000 - \$44,999		5.9%	1
\$25,000 - \$34,999		5.9%	1
Below \$25,000		5.9%	1
Does not apply		58.8%	10
	answere	ed question	17
	skippe	ed question	3



## 41. 105. If you intend to work full-time, what do you expect your salary to be? answered question 17 skipped question 3

### 42. 106. If you intend to continue your education, please indicate which statement best describes the institution you will attend.

		Response Percent	Response Count
Murray State University	(R)	47.1%	8
University/College in Kentucky		0.0%	0
University/College outside Kentucky		47.1%	8
Does not apply		5.9%	1
	answer	ed question	17
	skipp	ed question	3

#### 43. 107. "I would recommend Murray State University to a prospective student."

	Response Percent	Response Count
Strongly agree	50.0%	9
Agree	44.4%	8
Disagree	0.0%	0
Strongly disagree	5.6%	1
answered question		18
skipped question		2

44. Feedback:	
	Response Count
	4
answered question	4
skipped question	16



45. 17. Please identify the program/major in which you are earning a degree. If you have a double major, check both of your majors. (Note: Liberal Arts and Integrated Studies Students, check Liberal Arts or Integrated Studies. Do not check your field of study as a major.)

		Response Percent	Response Count
Accounting		0.0%	0
Advertising		0.0%	0
Business Administration (associate's)		0.0%	0
Business Administration (bachelor's)		0.0%	0
Business GIS (certificate)		0.0%	0
Computer Information Systems		0.0%	0
Computer Science		0.0%	0
Economics		0.0%	0
Finance		0.0%	0
Graphic Communications Media		0.0%	0
International Business		0.0%	0
Journalism		0.0%	0
Management	manne	0.0%	0
Marketing		0.0%	0
Organizational Communication		0.0%	0
Public Relations		0.0%	0
Television Production		0.0%	0
Telecommunications Systems Mgmt		0.0%	0
		answered question	0
		skipped question	20

45. 17. Please identify the program/major in which you are earning a degree. If you have a double major, check both of your majors. (Note: Liberal Arts and Integrated Studies Students, check Liberal Arts or Integrated Studies. Do not check your field of study as a major.)

Career & Technical Education (associate's)	0.0%	0
Career & Technical Education (bachelor's)	0.0%	0
Criminal Justice	0.0%	0
Elementary School Education	0.0%	0
Health & Physical Education	0.0%	0
Interdisciplinary Early Childhood Education	0.0%	0
Learning & Behavior Disorders	0.0%	0
Middle School Education	0.0%	0
Recreation & Leisure Services	0.0%	0
Social Work	0.0%	0
Youth & Nonprofit Leadership	0.0%	0
Art	0.0%	0
Creative Writing (BFA)	0.0%	0
English		0
English Education (TESOL)	0.0%	0
Philosophy	0.0%	0
International Affairs	0.0%	0
Political Science	0.0%	0
Public Administration	0.0%	0
	answered question	0
	skipped question	20

45. 17. Please identify the program/major in which you are earning a degree. If you have a double major, check both of your majors. (Note: Liberal Arts and Integrated Studies Students, check Liberal Arts or Integrated Studies. Do not check your field of study as a major.)

Sociology	0.0%	0
History	0.0%	0
Liberal Arts	0.0%	0
French	0.0%	0
German	0.0%	0
Japanese	0.0%	0
Spanish	0.0%	0
Music	0.0%	0
Music Business	0.0%	0
Psychology	0.0%	0
Theatre	0.0%	0
Biology	0.0%	0
Wildlife & Conservation Biology	0.0%	0
Chemistry	0.0%	0
Applied Physics	0.0%	0
Engineering Physics	0.0%	0
Physics	0.0%	0
Geosciences	0.0%	0
Civil Engineering Technology (associate's)	0.0%	0
Civil Engineering Technology (bachelor's)	0.0%	0
	answered question	0
	skipped question	20

45. 17. Please identify the program/major in which you are earning a degree. If you have a double major, check both of your majors. (Note: Liberal Arts and Integrated Studies Students, check Liberal Arts or Integrated Studies. Do not check your field of study as a major.)

Electromechanical Engineering Technology	0.0%	0
Engineering Graphics & Design	0.0%	0
Interior Design	0.0%	0
Manufacturing Technology	0.0%	0
Occupational Safety and Health	0.0%	0
Industrial Technology (associate's)	0.0%	0
Mathematics	0.0%	0
Telecommunications Systems Mgmt	0.0%	0
Agricultural Science & Technology (associate's)	0.0%	0
Agricultural Science (bachelor's)	0.0%	0
Animal Technology/Animal-Equine	0.0%	0
Animal Technology/Vet Tech, Pre-Vet	0.0%	0
Athletic Training		0
Communication Disorders	0.0%	0
Exercise Science	0.0%	0
Nursing	0.0%	0
Nursing/RN to BSN	0.0%	0
Nutrition, Dietetics, & Food Mgmt	0.0%	0
	answered question	0
	skipped question	20

Integrated Studies (BIS)	0.0%	0
General Studies (associate's)	0.0%	0
	answered question	0
	skipped question	20

