MSU Senior Survey

1. 1. Graduation Date

Month

	May	August	December	Response Count
Please select the month and year that you plan to graduate:	78.6% (11)	0.0% (0)	21.4% (3)	14

Year

	2012	2013	2014	2015	2016	2017	2018	2019	2020	Response Count
Please select the month and year that you plan to graduate:	0.0%	7.1% (1)	0.0%	0.0%	21.4% (3)	71.4% (10)	0.0%	0.0%	0.0%	14

answered question 14

0

skipped question

2. 2. Gender

	Response Percent	Response Count
Female	85.7%	12
Male Male	14.3%	2
answer	red question	14
skipp	ed question	0

3. 3. Ethnic Background

	Response Percent	Response Count
White	92.9%	13
Black/African-American	0.0%	0
Asian	7.1%	1
Hispanic/Latino	0.0%	0
American Indian/Alaskan Native	0.0%	0
Native Hawaiian/Other Pacific Islander	0.0%	0
Two or more races	0.0%	0
	answered question	14
	skipped question	0

4. 4. Are you a U.S. citizen?

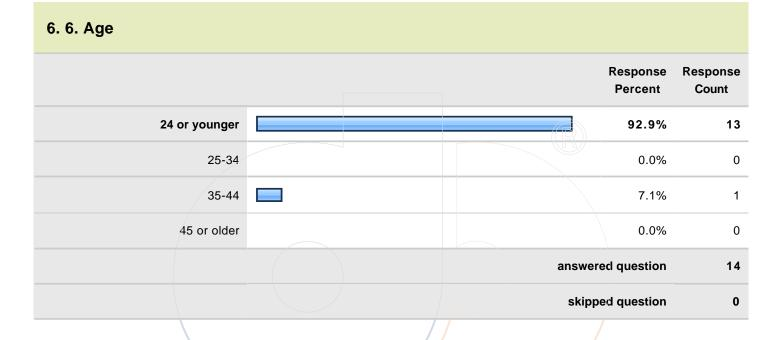
Response Count	Response Percent			
13	92.9%			Yes
1	7.1%			No
14	swered question	an		
0	kipped question			

5. 5. What is your residency classification at MSU?

	Response Percent	Response Count
In-state	100.0%	14
Out-of-state	0.0%	0
International	0.0%	0
	answered question	14
	skipped question	0



5. 5. What is your residency classification at MSU? answered question 14 skipped question 0



7. 7. Has either of your parents received a bachelor's degree? Response Percent Count Yes 57.1% 8 No 42.9% 6 answered question 14 skipped question 0

8. 8. Has either of your parents received a degree from MSU?

	Response Percent	Response Count
Yes	14.3%	2
No	85.7%	12
	answered question	14
	skipped question	0

9. 9. What was your original entry status to MSU?

	Response Percent	Response Count
Freshman	85.7%	12
Transfer from community college/technical school	14.3%	2
Transfer from 4-yr institution	0.0%	0
	answered question	14
	skipped question	0

10. 10. How many credits were transferred?

	Response Percent	Response Count
12 or fewer	0.0%	0
13-30	0.0%	0
31-60	50.0%	1
Over 60	50.0%	1
	answered question	2
	skipped question	12

11. 11. Approximately what percent of your University Studies (general education) classes did you take at MSU?

	Response Percent	Response Count
Under 25%	100.0%	2
25-49%	0.0%	0
50-74%	0.0%	0
75-100%	0.0%	0
	answered question	2
	skipped question	12

12. 12. What has been your attendance status at MSU?

		Response Percent	Response Count
Primarily full-time		100.0%	14
Primarily part-time		0.0%	0
	answer	ed question	14
	skipp	ed question	0



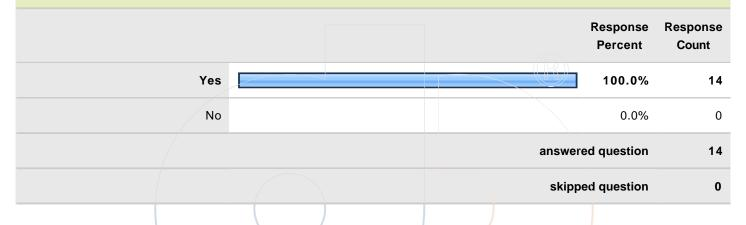
13. 13. In which Residential College are you a member?

	Response Percent	Response Count
Do not know	0.0%	0
Clark College	0.0%	0
Elizabeth College	0.0%	0
Franklin-Springer Colleges	14.3%	2
Hart College	21.4%	3
Hester College	21.4%	3
Regents College	21.4%	3
Richmond College	7.1%	1
White College	14.3%	2
	answered question	14
	skipped question	0



13. 13. In which Residential College are you a member? answered question 14 skipped question 0

14. 14. Have you ever received any type of Financial Aid while at MSU? (scholarships, grants, work-study, etc.)



15. 15. How many years will it take you to complete your degree from the point of your initial enrollment in college (including any time at a previous institution)?

	Response Percent	Response Count
Two	0.0%	0
Three	14.3%	2
Four	57.1%	8
Five	28.6%	4
Six	0.0%	0
More than six	0.0%	0
	answered question	14
	skipped question	0

	Response Percent	Response Count
Less than 2.00	0.0%	(
2.00-2.50	0.0%	(
2.51-3.00	14.3%	2
3.01-3.50	28.6%	4
3.51-4.00	57.1%	
	answered question	1
	skipped question	

	Response Percent	Response Count
Accounting	0.0%	0
Advertising	0.0%	0
Agricultural Science & Technology (associate's)	0.0%	0
Agricultural Science (bachelor's)	0.0%	0
Animal Technology/Animal-Equine	0.0%	0
Animal Technology/Vet Tech, Pre-Vet	0.0%	0
Applied Physics	0.0%	0
Art	0.0%	0
Athletic Training	0.0%	0
Biology	0.0%	0
Business Administration (associate's)	0.0%	0
Business Administration (bachelor's)	0.0%	0
Career & Technical Education (associate's)	0.0%	0
Career & Technical Education (bachelor's)	0.0%	0
Chemistry	0.0%	0
Civil Engineering Technology (associate's)	0.0%	0
	answered question	14
	skipped question	0

17. 17. Please identify the program/major in which you are earning a degree. If you have a double major, check both of your majors. (Note: Liberal Arts and Integrated Studies Students, check Liberal Arts or Integrated Studies. Do not check your field of study as a major.)

Civil Engineering Technology (bachelor's)	0.0%	0
Communication Disorders	0.0%	0
Community Health	0.0%	0
Computer Information Systems	0.0%	0
Computer Science	0.0%	0
Creative Writing (BFA)	14.3%	2
Criminal Justice	0.0%	0
Economics	0.0%	0
Electromechanical Engineering Technology	0.0%	0
Elementary School Education	0.0%	0
Engineering Graphics & Design	0.0%	0
Engineering Physics	0.0%	0
English	64.3%	9
English Education (TESOL)	35.7%	5
Exercise Science	0.0%	0
Finance	0.0%	0
French	0.0%	0
General Studies (associate's)	0.0%	0
Geosciences	0.0%	0
German	7.1%	1
	answered question	14
	skipped question	0

Graphic Communications Media	0.0%	0
Health & Physical Education	0.0%	0
Health Information Administration	0.0%	0
History	0.0%	0
Industrial Technology (associate's)	0.0%	0
Integrated Studies (BIS)	0.0%	0
Interdisciplinary Early Childhood Education	0.0%	0
Interior Design	0.0%	0
International Business	0.0%	0
International Studies	0.0%	0
Japanese	0.0%	0
Journalism	0.0%	0
Learning & Behavior Disorders	0.0%	0
Liberal Arts	0.0%	0
Logistics & Supply Chain Management	0.0%	0
Management	0.0%	0
Manufacturing Technology	0.0%	0
Marketing	0.0%	0
Mathematics	0.0%	0
	answered question	14
	skipped question	0

17. 17. Please identify the program/major in which you are earning a degree. If you have a double major, check both of your majors. (Note: Liberal Arts and Integrated Studies Students, check Liberal Arts or Integrated Studies. Do not check your field of study as a major.)

Middle School Education	0.0%	0
Music	0.0%	0
Music Business	0.0%	0
Nonprofit Leadership Studies	0.0%	0
Nursing	0.0%	0
Nursing/RN to BSN	0.0%	0
Nutrition, Dietetics, & Food Mgmt	0.0%	0
Occupational Safety and Health	0.0%	0
Organizational Communication	0.0%	0
Philosophy	0.0%	0
Physics	0.0%	0
Political Science	0.0%	0
Psychology	0.0%	0
Public Administration	0.0%	0
Public Relations	0.0%	0
Recreation & Leisure Services	0.0%	0
Social Work	0.0%	0
Sociology	0.0%	0
Spanish	0.0%	0
Telecommunications Systems Mgmt	0.0%	0
	answered question	14
	skipped question	0

Television Production	0.0%	0
Theatre	0.0%	0
Wildlife & Conservation Biology	0.0%	0
	answered question	14
	skipped question	0

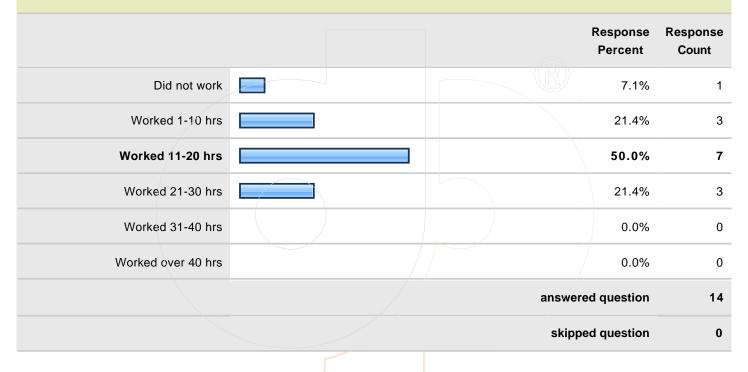
18. 20. What is the highest degree you eventually hope to receive?

		Response Percent	Response Count
Associate		0.0%	0
Baccalaureate		21.4%	3
Graduate		57.1%	8
Professional		21.4%	3
	answered	question	14
	skipped	question	0

19. 21. Which best describes your situation?			
	Respons Percent		
Did not change major/area	57.19	6 8	
Did not initially declare major/area	0.0	6 0	
Changed major/area	42.9	6	
	answered question	n 14	
	skipped question	n 0	

19. 21. Which best describes your situation? answered question 14 skipped question 0

20. 22. While school was in session during the past year, how many hours per week, on average, did you work for pay?



21. 23. For the most part, were classes offered at times convenient to you?

	Response Percent	Response Count
Yes	100.0%	14
No	0.0%	0
	answered question	14
	skipped question	0

22. 24. What time would you have preferred?

	Response Percent	Response Count
Late afternoon	0.0%	0
Evening	0.0%	0
Weekend	0.0%	0
During the day	0.0%	0
Online	0.0%	0
	answered question	0
	skipped question	14

23. 25. Which best describes the location where you completed the majority of your courses?

	Response Percent	Response Count
Murray	100.0%	14
Paducah	0.0%	0
Ft. Campbell	0.0%	0
Madisonville	0.0%	0
Hopkinsviile	0.0%	0
Henderson	0.0%	0
Online	0.0%	0
Other (please specify)	0.0%	0
	answered question	14
	skipped question	0

	Response Percent	Response Count
Yes	35.7%	5
No	64.3%	9
	answered question	14
	skipped question	0

25. 27. Did it take you an extra semester or more to complete degree requirements at Murray State?

		Response Percent	Response Count
Yes		35.7%	5
No		64.3%	9
		answered question	14
		skipped question	0



26. 28. Why did it take you an extra semester or more?

	Response Percent	Response Count
Work obligation limited my enrollment.	0.0%	0
Family obligations limited my enrollment.	0.0%	0
Tuition and other costs of attendance limited my enrollment.	0.0%	0
A decision to change majors added to my requirements.	60.0%	3
A required course or courses were not offered.	0.0%	0
Credits were lost transferring to Murray State.	0.0%	0
Other (please specify)	60.0%	3
	answered question	5
	skipped question	9



26. 28. Why did it take you an extra semester or more? answered question 5 skipped question 9

27. 29. Did you have trouble getting any course(s) you needed while at Murray State?

Response Percent	Response Count
14.3%	2
85.7%	12
answered question	14
skipped question	0
	Percent 14.3% 85.7% answered question

28. 30. Why did you have trouble getting the course?

Response Percent	Response Count
100.0%	2
	0
0.0%	0
0.0%	0
0.0%	0
answered question	2
skipped question	12
	100.0% 0.0% 0.0% 0.0% answered question

29. 31. Which statement best describes your experience with off-campus coop/internship?

	Response Percent	Response Count
Cannot judge; I did not have one.	50.0%	7
My experience was very valuable.	42.9%	6
My experience was valuable.	7.1%	1
My experience was of little value.	0.0%	0
My experience was of no value.	0.0%	0
	answered question	14
	skipped question	0

30. 32. Which statement best describes your experience with on-campus faculty-directed research, scholarly, or creative project?

	Response Percent	Response Count
Cannot judge; I did not have one.	35.7%	5
My experience was very valuable.	28.6%	4
My experience was valuable.	28.6%	4
My experience was of little value.	7.1%	1
My experience was of no value.	0.0%	0
	answered question	14
	skipped question	0

31. 33. Which statement best describes your experience with academic advising in your major/area?

•		
	Respon Percei	
Cannot judge; I did not make use of the opportunity.	0.0)% (
I was satisfied with information my adviser provided.	85.7	7% 12
Advice was inaccurate, incomplete, or misleading.	14.:	3% 2
My adviser was not available.	0.0)% (
	answered questi	on 14
	skipped questi	on 0



31. 33. Which statement best describes your experience with academic advising in your major/area?

answered question	14
skipped question	0



32. Questions 34-48 For each of these items, indicate the extent to which you were satisfied.

	Very satisfied	Satisfied	Dissatisfied	Very dissatisfied	Rating Average	Rating Count
34. Class size relative to type of course	46.2% (6)	53.8% (7)	0.0% (0)	0.0% (0)	3.46	13
35. Out-of-class availability of faculty	46.2% (6)	53.8% (7)	0.0% (0)	0.0% (0)	3.46	13
36. Effectiveness of your high school preparation for college work	30.8% (4)	38.5% (5)	23.1% (3)	7.7% (1)	2.92	13
37. Fairness of faculty in their treatment of individual students	38.5% (5)	61.5% (8)	0.0% (0)	0.0% (0)	3.38	13
38. Overall quality of instruction at Murray State	23.1% (3)	76.9% (10)	0.0% (0)	0.0% (0)	3.23	13
39. Quality of instruction in University Studies (General Education) courses	15.4% (2)	69.2% (9)	7.7% (1)	7.7% (1)	2.92	13
40. Quality of instruction in your major	76.9% (10)	23.1% (3)	0.0% (0)	0.0% (0)	3.77	13
41. Clarity of program objectives in your major	53.8% (7)	23.1% (3)	15.4% (2)	7.7% (1)	3.23	13
42. Intellectual challenge of the academic program	30.8% (4)	69.2% (9)	0.0% (0)	0.0% (0)	3.31	13
43. Encouragement and information from your major department for employment after graduation	46.2% (6)	30.8% (4)	23.1% (3)	0.0% (0)	3.23	13
44. Availability of opportunities to engage in a faculty-mentored research, scholarly, or creative project in your area of study/interest	38.5% (5)	46.2% (6)	15.4% (2)	0.0% (0)	3.23	13
45. Library hours	53.8% (7)	46.2% (6)	0.0% (0)	0.0% (0)	3.54	13
		answered question			13	
				skippe	ed question	1

32. Questions 34-48 For each of these items, indicate the extent to which you were satisfied.

46 Effectiveness of library personnel in meeting your information needs	46.2% (6)	53.8% (7)	0.0% (0)	0.0% (0)	3.46	13
47. Access to on-hand or electronic library resources	53.8% (7)	30.8% (4)	15.4% (2)	0.0% (0)	3.38	13
48. Computer, individual and group work spaces available within University Libraries (Waterfield, Pogue and Overby)	46.2% (6)	53.8% (7)	0.0% (0)	0.0% (0)	3.46	13
				answered	l question	13
				skipped	d question	1

33. Questions 49-55 University Studies is designed to offer you a broad base of skills and knowledge and to prepare you for upper division study. Please indicate how effective University Studies at Murray State was in helping you achieve these goals.

	Very effective	Effective	Ineffective	Very ineffective	Rating Average	Rating Count
49. Writing skills	46.2% (6)	38.5% (5)	15.4% (2)	0.0% (0)	3.31	13
50. Speaking skills	30.8% (4)	46.2% (6)	23.1% (3)	0.0% (0)	3.08	13
51. Critical thinking skills	38.5% (5)	53.8% (7)	7.7% (1)	0.0% (0)	3.31	13
52. Technology skills/computer skills	15.4% (2)	61.5% (8)	15.4% (2)	7.7% (1)	2.85	13
53. General knowledge in the liberal arts and sciences	15.4% (2)	76.9% (10)	7.7% (1)	0.0% (0)	3.08	13
54. International perspectives	15.4% (2)	76.9% (10)	7.7% (1)	0.0% (0)	3.08	13
55. Stimulation of interest in areas outside your chosen field of study	15.4% (2)	69.2% (9)	15.4% (2)	0.0% (0)	3.00	13
				answere	ed question	13
				skippe	ed question	1

34. Questions 56-89For each of these services, activities or programs that you used, please indicate the extent to which you were satisfied that they met your needs. For those that you did not use, mark the "Did Not Use" option.

	Very satisfied	Satisfied	Dissatisfied	Very dissatisfied	Did Not Use	Rating Average	Rating Count
56. African-American/Multicultural Student Services	0.0% (0)	0.0% (0)	0.0% (0)	0.0% (0)	100.0% (13)	0.00	13
57. Blackboard/Canvas	15.4% (2)	84.6% (11)	0.0% (0)	0.0% (0)	0.0% (0)	3.15	13
58. Career Services Office	7.7% (1)	15.4% (2)	0.0% (0)	0.0% (0)	76.9% (10)	3.33	13
59. Cultural programming and activities	0.0% (0)	46.2% (6)	0.0% (0)	0.0% (0)	53.8% (7)	3.00	13
60. Degree audit (MAP report)	38.5%	53.8%	0.0% (0)	0.0% (0)	7.7% (1)	3.42	13
61. Financial Aid Office customer service	7.7% (1)	46.2% (6)	15.4% (2)	0.0% (0)	30.8% (4)	2.89	13
62. Dining Services	7.7% (1)	53.8% (7)	23.1% (3)	7.7% (1)	7.7% (1)	2.67	13
63. Graduation Office	7.7% (1)	61.5% (8)	0.0% (0)	0.0% (0)	30.8%	3.11	13
64. Greek life and activities	7.7% (1)	0.0% (0)	0.0% (0)	0.0% (0)	92.3% (12)	4.00	13
65. Health Services	7.7% (1)	30.8%	15.4% (2)	0.0% (0)	46.2% (6)	2.86	13
66. Honor Societies/Departmental Clubs/Special Interest Organizations	23.1% (3)	38.5% (5)	0.0% (0)	7.7% (1)	30.8% (4)	3.11	13
67. International programs and activities	15.4% (2)	23.1%	0.0% (0)	0.0% (0)	61.5% (8)	3.40	13
68. International student support services	0.0% (0)	0.0% (0)	0.0% (0)	0.0% (0)	100.0% (12)	0.00	12
					answere	d question	13
					skippe	d question	1

34. Questions 56-89For each of these services, activities or programs that you used, please indicate the extent to which you were satisfied that they met your needs. For those that you did not use, mark the "Did Not Use" option.

					skipped	question	1
					answered o	question	13
82. Student Disability Service (SDS	0.0% (0)	7.7% (1)	0.0% (0)	0.0% (0)	92.3% (12)	3.00	13
81. Services for non-tradition studen	0.0% (0)	0.0% (0)	7.7% (1)	0.0% (0)	92.3% (12)	2.00	1;
80. Scholarships/grants/stude employme	/ /% (1)	69.2% (9)	23.1% (3)	0.0% (0)	0.0% (0)	2.85	1:
79. Residential Colleg	1/1% (1)	61.5%	7.7% (1)	7.7% (1)	15.4%	2.82	1
78. Registration through myGa	te 7.7% (1)	92.3% (12)	0.0% (0)	0.0% (0)	0.0% (0)	3.08	1
77. Public Safety/Securi Service	•	61.5% (8)	15.4% (2)	0.0% (0)	7.7% (1)	3.00	1
76. Online courses that are no Blackboard or Canva	7 7% (1)	0.0% (0)	7.7% (1)	0.0% (0)	84.6% (11)	3.00	1
75. NCAA Spor	ts 0.0% (0)	0.0% (0)	0.0% (0)	0.0% (0)	100.0% (13)	0.00	1
74. MSU web si	30.8% (4)	69.2% (9)	0.0% (0)	0.0% (0)	0.0% (0)	3.31	1
73. Libra	46.2% (6)	53.8% (7)	0.0% (0)	0.0% (0)	0.0% (0)	3.46	1
72. Lowry Center/Development courses and tutoring	() ()% (())	7.7% (1)	0.0% (0)	0.0% (0)	92.3% (12)	3.00	1
71. LGBT program	15.4% (2)	15.4% (2)	0.0% (0)	0.0% (0)	69.2% (9)	3.50	1
70. Intramural Sports an Recreation	7.7% (1)	15.4% (2)	0.0% (0)	0.0% (0)	76.9% (10)	3.33	1
69. Internet and wireless acces for study and research need	7 7% (1)	69.2% (9)	15.4% (2)	0.0% (0)	7.7% (1)	2.92	1

34. Questions 56-89For each of these services, activities or programs that you used, please indicate the extent to which you were satisfied that they met your needs. For those that you did not use, mark the "Did Not Use" option.

83. Transcript requests	0.0% (0)	38.5% (5)	30.8% (4)	0.0% (0)	30.8% (4)	2.56	13
84. Student Support Services (SSS)	0.0% (0)	7.7% (1)	0.0% (0)	0.0% (0)	92.3% (12)	3.00	13
85. Transfer Center	0.0% (0)	15.4% (2)	0.0% (0)	0.0% (0)	84.6% (11)	3.00	13
86. University Counseling Services	7.7% (1)	7.7% (1)	23.1% (3)	0.0% (0)	61.5%	2.60	13
87. Veteran Services	0.0% (0)	0.0% (0)	0.0% (0)	0.0% (0)	100.0% (13)	0.00	13
88. Wellness Center	7.7% (1)	53.8% (7)	7.7% (1)	0.0% (0)	30.8%	3.00	13
89. Women's Center	0.0% (0)	23.1%	0.0% (0)	0.0% (0)	76.9% (10)	3.00	13
					answered o	question	13
					skipped	question	1

35. 90. To what extent did you participate in Residential College activities?

	Response Percent	Response Count
Did not participate	7.7%	1
Frequently	7.7%	1
Occasionally	38.5%	5
Seldom	46.2%	6
	answered question	13
	skipped question	1

36. 91. Which phrase best describes your opinion of Residential Colleges?

	Response Percent	Response Count
Not familiar with Residential Colleges	7.7%	1
Very positive	0.0%	0
Positive	84.6%	11
Negative	7.7%	1
Very negative	0.0%	0
	answered question	13
	skipped question	1

37. 92. When you graduate how many times will you have studied abroad during your university career?

	Response	Response Count
None	46.2%	6
One	46.2%	6
Two	7.7%	1
Three or more		0
	answered question	13
	skipped question	1

38. Questions 93-102 The University has formulated ten desired "Characteristics of the Murray State University Graduate." Please indicate how effective your MSU experience was in enhancing your abilities in each area.

	Very effective	Effective	Ineffective	Very ineffective	Rating Average	Rating Count
93. Engage in mature, independent and creative thought and express that thought effectively in oral and written communication;	53.8% (7)	46.2% (6)	0.0% (0)	0.0% (0)	3.54	13
94. Understand and apply the critical and scientific methodologies that academic disciplines employ to discover knowledge and ascertain its validity;	23.1% (3)	76.9% (10)	0.0% (0)	0.0% (0)	3.23	13
95. Apply sound standards of information gathering, analysis and evaluation to reach logical decisions;	30.8% (4)	61.5% (8)	7.7% (1)	0.0% (0)	3.23	13
96. Understand the roles and applications of science and technology in the solution of the problems of a changing world;	15.4% (2)	76.9% (10)	7.7% (1)	0.0% (0)	3.08	13
97. Demonstrate a critical understanding of the world's historical, literary, philosophical and artistic traditions;	38.5% (5)	61.5% (8)	0.0% (0)	0.0% (0)	3.38	13
98. Understand the dynamics of cultural diversity, of competing economic and political systems, and of complex moral and ethical issues;	53.8% (7)	46.2% (6)	0.0% (0)	0.0% (0)	3.54	13
99. Understand the nature of and engage in ethical behavior and responsible citizenship;	30.8% (4)	69.2% (9)	0.0% (0)	0.0% (0)	3.31	13
				answere	ed question	13
				skippe	ed question	1

38. Questions 93-102 The University has formulated ten desired "Characteristics of the Murray State University Graduate." Please indicate how effective your MSU experience was in enhancing your abilities in each area.

100. Understand the importance of the behaviors necessary to maintain a healthy lifestyle;	23.1% (3)	53.8% (7)	23.1% (3)	0.0% (0)	3.00	13
101. Demonstrate mastery of a chosen field of study;	53.8% (7)	46.2% (6)	0.0% (0)	0.0% (0)	3.54	13
102. Value intellectual pursuit and continuous learning in a changing world.	46.2% (6)	53.8% (7)	0.0% (0)	0.0% (0)	3.46	13
				answered	d question	13
				skipped	d question	1



39. 103. What do you expect to do after you graduate?

	Response Percent	e Response Count
I am unsure of my immediate plans.	7.7%	5 1
I will look for a job.	61.5%	8
I will continue working in the position I now have.	0.0%	6 0
I will work at a position I recently accepted.	7.7%	5 1
I will do additional undergraduate work.	0.0%	6 0
I will go to graduate school.	23.19	3
I will go to law school.	0.09	6 0
I will go to medical school.	0.09	6 0
I will go to other professional school.	0.0%	6 0
I will not work or attend school.	0.0%	6 0
	answered question	n 13
	skipped question	n 1



39. 103. What do you expect to do after you graduate?	
answered question	13
skipped question	1

40. 104. If you are already employed, how closely related is your job to your field of study?

	Response Percent	Response Count
Extremely close	15.4%	2
Somewhat close	15.4%	2
Somewhat different	0.0%	0
Extremely different	15.4%	2
I cannot determine	7.7%	1
Does not apply	46.2%	6
	answered question	13
	skipped question	1



41. 105. If you intend to work full-time, what do you expect your salary to be?

	Response Percent	Response Count
Above \$75,000	0.0%	0
\$65,000 - \$75,000	0.0%	0
\$55,000 - \$64,999	7.7%	1
\$45,000 - \$54,999	0.0%	0
\$35,000 - \$44,999	38.5%	5
\$25,000 - \$34,999	0.0%	0
Below \$25,000	23.1%	3
Does not apply	30.8%	4
	answered question	13
	skipped question	1



41. 105. If you intend to work full-time, what do you expect your salary to be? answered question 13 skipped question 1

42. 106. If you intend to continue your education, please indicate which statement best describes the institution you will attend.

		Response Percent	Response Count
Murray State University	B	23.1%	3
University/College in Kentucky		0.0%	0
University/College outside Kentucky		30.8%	4
Does not apply		46.2%	6
	answere	ed question	13
	skippe	ed question	1

43. 107. "I would recommend Murray State University to a prospective student."

	Response Percent	Response Count
Strongly agree	46.2%	6
Agree	53.8%	7
Disagree	0.0%	0
Strongly disagree	0.0%	0
	answered question	13
	skipped question	1

Response
Count

0

answered question	0
skipped question	14



45. 17. Please identify the program/major in which you are earning a degree. If you have a double major, check both of your majors. (Note: Liberal Arts and Integrated Studies Students, check Liberal Arts or Integrated Studies. Do not check your field of study as a major.)

	Response Percent	Response Count
Accounting	0.0%	0
Advertising	0.0%	0
Business Administration (associate's)	0.0%	0
Business Administration (bachelor's)	0.0%	0
Business GIS (certificate)	0.0%	0
Computer Information Systems	0.0%	0
Computer Science	0.0%	0
Economics	0.0%	0
Finance	0.0%	0
Graphic Communications Media	0.0%	0
International Business	0.0%	0
Journalism	0.0%	0
Management		0
Marketing	0.0%	0
Organizational Communication	0.0%	0
Public Relations	0.0%	0
Television Production	0.0%	0
Telecommunications Systems Mgmt	0.0%	0
	answered question	0
	skipped question	14

45. 17. Please identify the program/major in which you are earning a degree. If you have a double major, check both of your majors. (Note: Liberal Arts and Integrated Studies Students, check Liberal Arts or Integrated Studies. Do not check your field of study as a major.)

Career & Technical Education (associate's)	0.0%	0
Career & Technical Education (bachelor's)	0.0%	0
Criminal Justice	0.0%	0
Elementary School Education	0.0%	0
Health & Physical Education	0.0%	0
Interdisciplinary Early Childhood Education	0.0%	0
Learning & Behavior Disorders	0.0%	0
Middle School Education	0.0%	0
Recreation & Leisure Services	0.0%	0
Social Work	0.0%	0
Youth & Nonprofit Leadership	0.0%	0
Art	0.0%	0
Creative Writing (BFA)	0.0%	0
English		0
English Education (TESOL)	0.0%	0
Philosophy	0.0%	0
International Affairs	0.0%	0
Political Science	0.0%	0
Public Administration	0.0%	0
	answered question	0
	skipped question	14

45. 17. Please identify the program/major in which you are earning a degree. If you have a double major, check both of your majors. (Note: Liberal Arts and Integrated Studies Students, check Liberal Arts or Integrated Studies. Do not check your field of study as a major.)

Civil Engineering Technology (bachelor's) answ	0.0% ered question	0
	0.0%	0
Civil Engineering Technology		
Civil Engineering Technology (associate's)	0.0%	0
Geosciences	0.0%	0
Physics	0.0%	0
Engineering Physics	0.0%	0
Applied Physics	0.0%	0
Chemistry	0.0%	0
Wildlife & Conservation Biology	0.0%	0
Biology	0.0%	0
Theatre	0.0%	0
Psychology	0.0%	0
Music Business	0.0%	0
Music	0.0%	0
Spanish	0.0%	0
Japanese	0.0%	0
German	0.0%	0
French	0.0%	0
Liberal Arts	0.0%	0
Sociology History	0.0%	0

45. 17. Please identify the program/major in which you are earning a degree. If you have a double major, check both of your majors. (Note: Liberal Arts and Integrated Studies Students, check Liberal Arts or Integrated Studies. Do not check your field of study as a major.)

Electromechanical Engineering Technology	0.0%	0
Engineering Graphics & Design	0.0%	0
Interior Design	0.0%	0
Manufacturing Technology	0.0%	0
Occupational Safety and Health	0.0%	0
Industrial Technology (associate's)	0.0%	0
Mathematics	0.0%	0
Telecommunications Systems Mgmt	0.0%	0
Agricultural Science & Technology (associate's)	0.0%	0
Agricultural Science (bachelor's)	0.0%	0
Animal Technology/Animal-Equine	0.0%	0
Animal Technology/Vet Tech, Pre-Vet	0.0%	0
Athletic Training		0
Communication Disorders	0.0%	0
Exercise Science	0.0%	0
Nursing	0.0%	0
Nursing/RN to BSN	0.0%	0
Nutrition, Dietetics, & Food Mgmt	0.0%	0
	answered question	0
	skipped question	14

Integrated Studies (BIS)	0.0%	0
General Studies (associate's)	0.0%	0
	answered question	0
	skipped question	14

