#### **MSU Senior Survey**

#### 1. 1. Graduation Date

#### **Month**

Please select the month and year that you plan to graduate:  50.0% (4) 0.0% (0) 50.0% (4) 8		May	August	December	Response Count
	_	50.0% (4)	0.0% (0)	50.0% (4)	8

#### Year

	2012	2013	2014	2015	2016	2017	2018	2019	2020	Response Count
Please select the month and year that you plan to graduate:	0.0%	0.0%	0.0%	0.0%	62.5% (5)	37.5% (3)	0.0%	0.0% (0)	0.0%	8
							ansı	wered a	uestion	8

answered question

skipped question

0

#### 2. 2. Gender

Response Count	Response Percent		
2	25.0%		Female
(	75.0%		Male
8	ed question	answere	
(	ed question	skippe	

#### 3. 3. Ethnic Background

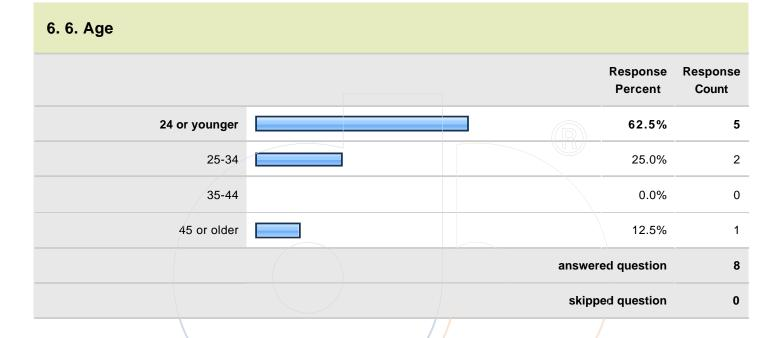
		ponse cent	Response Count
White	10	0.0%	7
Black/African-American		0.0%	0
Asian		0.0%	0
Hispanic/Latino		0.0%	0
American Indian/Alaskan Native		0.0%	0
Native Hawaiian/Other Pacific Islander		0.0%	0
Two or more races		0.0%	0
	answered que	estion	7
	skipped que	estion	1

#### 4. 4. Are you a U.S. citizen?

Response Count	Response Percent		
8	100.0%		Yes
0	0.0%		No
8	ed question	answere	
0	ed question	skipp	

### 5. 5. What is your residency classification at MSU? Response Response Percent Count 7 In-state 87.5% Out-of-state 12.5% 1 International 0.0% 0 answered question 8 skipped question 0

# 5. 5. What is your residency classification at MSU? answered question 8 skipped question 0



7. 7. Has either of your parents received a bachelor's degree?		
	Response Percent	Response Count
Yes	75.0%	6
No Paris de la companya della companya della companya de la companya de la companya della compan	25.0%	2
ar	swered question	8
	skipped question	0

#### 8. 8. Has either of your parents received a degree from MSU?

	Response Percent	Response Count
Yes	25.0%	2
No	75.0%	6
	answered question	8
	skipped question	0

#### 9. 9. What was your original entry status to MSU?

		Response Percent	Response Count
Freshman		50.0%	4
Transfer from community college/technical school		37.5%	3
Transfer from 4-yr institution		12.5%	1
		answered question	8
		skipped question	0

#### 10. 10. How many credits were transferred?

	Response Percent	Response Count
12 or fewer	0.0%	0
13-30	25.0%	1
31-60	50.0%	2
Over 60	25.0%	1
	answered question	4
	skipped question	4

### 11. 11. Approximately what percent of your University Studies (general education) classes did you take at MSU?

Response Count	Response Percent	
2	50.0%	Under 25%
0	0.0%	25-49%
2	50.0%	50-74%
0	0.0%	75-100%
4	answered question	
4	skipped question	

#### 12. 12. What has been your attendance status at MSU?

		Response Percent	Response Count
Primarily full-time		100.0%	8
Primarily part-time		0.0%	0
	answei	ed question	8
	skipp	ed question	0



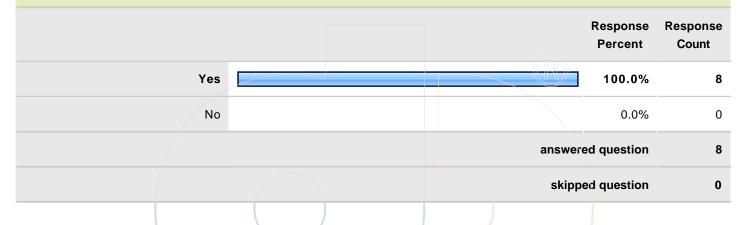
13. 13. In whi	ich Residential Colle	ge are you a member?
----------------	-----------------------	----------------------

		Response Percent	Response Count
Do not know		12.5%	1
Clark College		12.5%	1
Elizabeth College		12.5%	1
Franklin-Springer Colleges		12.5%	1
Hart College		12.5%	1
Hester College		0.0%	0
Regents College		12.5%	1
Richmond College		12.5%	1
White College		12.5%	1
	answer	ed question	8
	skipp	ed question	0



## 13. 13. In which Residential College are you a member? answered question 8 skipped question 0

## 14. 14. Have you ever received any type of Financial Aid while at MSU? (scholarships, grants, work-study, etc.)



## 15. 15. How many years will it take you to complete your degree from the point of your initial enrollment in college (including any time at a previous institution)?

Two 0.0%	0
Three 0.0%	0
Four 75.0%	6
Five 25.0%	2
Six 0.0%	0
More than six 0.0%	0
answered question	8
skipped question	0

Less than 2.00	16. 16. In what range does	s your grade point average fall?	
2.00-2.50			Respons Count
2.51-3.00 0.0%  3.01-3.50 50.0%  3.51-4.00 50.0%  answered question	Less than 2.00	0.0%	
3.01-3.50 50.0% 3.51-4.00 50.0% answered question	2.00-2.50	0.0%	
3.51-4.00 50.0% answered question	2.51-3.00	0.0%	
answered question	3.01-3.50	50.0%	
	3.51-4.00	50.0%	
skipped question		answered question	
		skipped question	

17. 17. Please identify the program/major in which you are earning a degree. If you have a double major, check both of your majors. (Note: Liberal Arts and Integrated Studies Students, check Liberal Arts or Integrated Studies. Do not check your field of study as a major.)

		Response Percent	Response Count
Accounting		0.0%	0
Advertising		0.0%	0
Agricultural Science & Technology (associate's)		0.0%	0
Agricultural Science (bachelor's)		0.0%	0
Animal Technology/Animal-Equine		0.0%	0
Animal Technology/Vet Tech, Pre-Vet		0.0%	0
Applied Physics		0.0%	0
Art		0.0%	0
Athletic Training		0.0%	0
Biology		0.0%	0
Business Administration (associate's)		0.0%	0
Business Administration (bachelor's)	mamieDM	0.0%	0
Career & Technical Education (associate's)		0.0%	0
Career & Technical Education (bachelor's)		0.0%	0
Chemistry		0.0%	0
Civil Engineering Technology (associate's)		0.0%	0
	answer	ed question	8
	skipp	ed question	0

17. 17. Please identify the program/major in which you are earning a degree. If you have a double major, check both of your majors. (Note: Liberal Arts and Integrated Studies Students, check Liberal Arts or Integrated Studies. Do not check your field of study as a major.)

Civil Engineering Technology (bachelor's)	0.0%	0
Communication Disorders	0.0%	0
Community Health	0.0%	0
Computer Information Systems	0.0%	0
Computer Science	0.0%	0
Creative Writing (BFA)	0.0%	0
Criminal Justice	0.0%	0
Economics	12.5%	1
Electromechanical Engineering Technology	0.0%	0
Elementary School Education	0.0%	0
Engineering Graphics & Design	0.0%	0
Engineering Physics	0.0%	0
English	0.0%	0
English Education (TESOL)	0.0%	0
Exercise Science	0.0%	0
Finance	0.0%	0
French	0.0%	0
General Studies (associate's)	0.0%	0
Geosciences	0.0%	0
German	0.0%	0
	answered question	8
	skipped question	0

## 17. 17. Please identify the program/major in which you are earning a degree. If you have a double major, check both of your majors. (Note: Liberal Arts and Integrated Studies Students, check Liberal Arts or Integrated Studies. Do not check your field of study as a major.)

Graphic Communications Media	0.0%	0
Health & Physical Education	0.0%	0
Health Information Administration	0.0%	0
History	100.0%	8
Industrial Technology (associate's)	0.0%	0
Integrated Studies (BIS)	0.0%	0
Interdisciplinary Early Childhood Education	0.0%	0
Interior Design	0.0%	0
International Business	0.0%	0
International Studies	0.0%	0
Japanese	0.0%	0
Journalism	0.0%	0
Learning & Behavior Disorders	0.0%	0
Liberal Arts	0.0%	0
Logistics & Supply Chain Management	0.0%	0
Management	0.0%	0
Manufacturing Technology	0.0%	0
Marketing	0.0%	0
Mathematics	0.0%	0
	answered question	8
	skipped question	0

17. 17. Please identify the program/major in which you are earning a degree. If you have a double major, check both of your majors. (Note: Liberal Arts and Integrated Studies Students, check Liberal Arts or Integrated Studies. Do not check your field of study as a major.)

Middle School Education	0.0%	0
Music	0.0%	0
Music Business	0.0%	0
Nonprofit Leadership Studies	0.0%	0
Nursing	0.0%	0
Nursing/RN to BSN	0.0%	0
Nutrition, Dietetics, & Food Mgmt	0.0%	0
Occupational Safety and Health	0.0%	0
Organizational Communication	0.0%	0
Philosophy	0.0%	0
Physics	0.0%	0
Political Science	0.0%	0
Psychology	0.0%	0
Public Administration	0.0%	0
Public Relations	0.0%	0
Recreation & Leisure Services	0.0%	0
Social Work	0.0%	0
Sociology	0.0%	0
Spanish	0.0%	0
Telecommunications Systems Mgmt	0.0%	0
	answered question	8
	skipped question	0

17. 17. Please identify the program/major in which you are earning a degree. If you have a double major, check both of your majors. (Note: Liberal Arts and Integrated Studies Students, check Liberal Arts or Integrated Studies. Do not check your field of study as a major.)

Television Production	0.0%	0
Theatre	0.0%	0
Wildlife & Conservation Biology	0.0%	0
	answered question	8
	skipped question	0

#### 18. 20. What is the highest degree you eventually hope to receive?

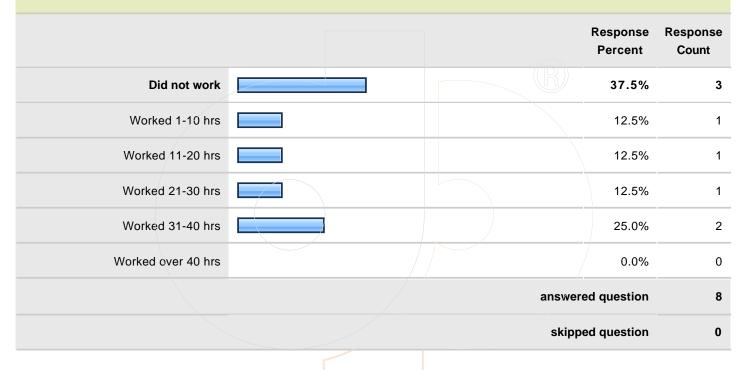
		Response Percent	Response Count
Associate		0.0%	0
Baccalaureate		37.5%	3
Graduate		62.5%	5
Professional		0.0%	0
		answered question	8
		skipped question	0

	Respons Percen	=
Did not change major/area	75.0	% 6
Did not initially declare major/area	0.0	% 0
Changed major/area	25.0	% 2
	answered question	n 8
	skipped question	n 0



## 19. 21. Which best describes your situation? answered question 8 skipped question 0

## 20. 22. While school was in session during the past year, how many hours per week, on average, did you work for pay?



#### 21. 23. For the most part, were classes offered at times convenient to you?

	Response Percent	Response Count
Yes	75.0%	6
No	25.0%	2
	answered question	8
	skipped question	0

#### 22. 24. What time would you have preferred?

	Response Percent	Response Count
Late afternoon	0.0%	0
Evening	0.0%	0
Weekend	0.0%	0
During the day	100.0%	2
Online	0.0%	0
	answered question	2
	skipped question	6

## 23. 25. Which best describes the location where you completed the majority of your courses?

	Response Percent	Response Count
Murray	100.0%	8
Paducah	0.0%	0
Ft. Campbell	0.0%	0
Madisonville	0.0%	0
Hopkinsville	0.0%	0
Henderson	0.0%	0
Online	0.0%	0
Other (please specify)	0.0%	0
	answered question	8
	skipped question	0

	Response Percent	Response Count
Yes	75.0%	6
No	25.0%	2
	answered question	8
	skipped question	0

## 25. 27. Did it take you an extra semester or more to complete degree requirements at Murray State?

		Response Percent	Response Count
Yes		37.5%	3
No		62.5%	5
		answered question	8
		skipped question	0



#### 26. 28. Why did it take you an extra semester or more?

		Response Percent	Response Count
Work obligation limited my enrollment.		33.3%	1
Family obligations limited my enrollment.		0.0%	0
Tuition and other costs of attendance limited my enrollment.		0.0%	0
A decision to change majors added to my requirements.		0.0%	0
A required course or courses were not offered.		33.3%	1
Credits were lost transferring to Murray State.		0.0%	0
Other (please specify)		33.3%	1
	answer	red question	3
	skipp	ped question	5



# 26. 28. Why did it take you an extra semester or more? answered question 3 skipped question 5

#### 27. 29. Did you have trouble getting any course(s) you needed while at Murray State?

Yes 25.0%	2
No 75.0%	6
answered question	8
skipped question	0

#### 28. 30. Why did you have trouble getting the course?

		Response Percent	Response Count
The course was not offered the semester I needed it.		100.0%	2
The course was not offered at hours convenient to my work schedule.		0.0%	0
The course was not offered at hours suitable for my school schedule.		0.0%	0
All course sections were closed.		0.0%	0
I was unaware of the prerequisites for the course.		0.0%	0
	answer	ed question	2
	skipp	ed question	6

## 29. 31. Which statement best describes your experience with off-campus coop/internship?

	Response Percent	Response Count
Cannot judge; I did not have one.	62.5%	5
My experience was very valuable.	37.5%	3
My experience was valuable.	0.0%	0
My experience was of little value.	0.0%	0
My experience was of no value.	0.0%	0
	answered question	8
	skipped question	0

## 30. 32. Which statement best describes your experience with on-campus faculty-directed research, scholarly, or creative project?

	Response Percent	Response Count
Cannot judge; I did not have one.	37.5%	3
My experience was very valuable.	37.5%	3
My experience was valuable.	25.0%	2
My experience was of little value.	0.0%	0
My experience was of no value.	0.0%	0
	answered question	8
	skipped question	0

### 31. 33. Which statement best describes your experience with academic advising in your major/area?

	Response Percent	Response Count
use iity.	0.0%	(
my ed.	87.5%	7
ng.	12.5%	1
ble.	0.0%	C
ans	swered question	8
S	skipped question	0



### 31. 33. Which statement best describes your experience with academic advising in your major/area?

8	answered question
0	skipped question



### 32. Questions 34-48 For each of these items, indicate the extent to which you were satisfied.

	Very satisfied	Satisfied	Dissatisfied	Very dissatisfied	Rating Average	Rating Count
34. Class size relative to type of course	62.5% (5)	37.5% (3)	0.0% (0)	0.0% (0)	3.63	8
35. Out-of-class availability of faculty	75.0% (6)	12.5% (1)	12.5% (1)	0.0% (0)	3.63	8
36. Effectiveness of your high school preparation for college work	37.5% (3)	25.0% (2)	37.5% (3)	0.0% (0)	3.00	8
37. Fairness of faculty in their treatment of individual students	62.5% (5)	25.0% (2)	0.0% (0)	12.5% (1)	3.38	8
38. Overall quality of instruction at Murray State	62.5% (5)	25.0% (2)	12.5% (1)	0.0% (0)	3.50	8
39. Quality of instruction in University Studies (General Education) courses	50.0% (4)	37.5% (3)	0.0% (0)	12.5% (1)	3.25	8
40. Quality of instruction in your major	75.0% (6)	12.5% (1)	0.0% (0)	12.5% (1)	3.50	8
41. Clarity of program objectives in your major	75.0% (6)	12.5% (1)	0.0% (0)	12.5% (1)	3.50	8
42. Intellectual challenge of the academic program	62.5% (5)	25.0% (2)	0.0% (0)	12.5% (1)	3.38	8
43. Encouragement and information from your major department for employment after graduation	62.5% (5)	25.0% (2)	0.0% (0)	12.5% (1)	3.38	3
44. Availability of opportunities to engage in a faculty-mentored research, scholarly, or creative project in your area of study/interest	62.5% (5)	25.0% (2)	0.0% (0)	12.5% (1)	3.38	8
45. Library hours	87.5% (7)	12.5% (1)	0.0% (0)	0.0% (0)	3.88	8
				answere	ed question	8
				alsimm	ed question	

### 32. Questions 34-48 For each of these items, indicate the extent to which you were satisfied.

				answered	d question	8
48. Computer, individual and group work spaces available within University Libraries (Waterfield, Pogue and Overby)	50.0% (4)	50.0% (4)	0.0% (0)	0.0% (0)	3.50	8
47. Access to on-hand or electronic library resources	50.0% (4)	50.0% (4)	0.0% (0)	0.0% (0)	3.50	8
46 Effectiveness of library personnel in meeting your information needs	50.0% (4)	50.0% (4)	0.0% (0)	0.0% (0)	3.50	8

## 33. Questions 49-55 University Studies is designed to offer you a broad base of skills and knowledge and to prepare you for upper division study. Please indicate how effective University Studies at Murray State was in helping you achieve these goals.

	Very effective	Effective	Ineffective	Very ineffective	Rating Average	Rating Count
49. Writing skills	42.9% (3)	28.6% (2)	28.6% (2)	0.0% (0)	3.14	7
50. Speaking skills	62.5% (5)	12.5% (1)	25.0% (2)	0.0% (0)	3.38	8
51. Critical thinking skills	57.1% (4)	42.9% (3)	0.0% (0)	0.0% (0)	3.57	7
52. Technology skills/computer skills	50.0% (4)	37.5% (3)	0.0% (0)	12.5% (1)	3.25	8
53. General knowledge in the liberal arts and sciences	75.0% (6)	25.0% (2)	0.0% (0)	0.0% (0)	3.75	8
54. International perspectives	62.5% (5)	25.0% (2)	0.0% (0)	12.5% (1)	3.38	8
55. Stimulation of interest in areas outside your chosen field of study	75.0% (6)	12.5% (1)	0.0% (0)	12.5% (1)	3.50	8
				answere	ed question	8
				skippe	ed question	0

34. Questions 56-89For each of these services, activities or programs that you used, please indicate the extent to which you were satisfied that they met your needs. For those that you did not use, mark the "Did Not Use" option.

	Very satisfied	Satisfied	Dissatisfied	Very dissatisfied	Did Not Use	Rating Average	Rating Count
56. African-American/Multicultural Student Services	33.3% (2)	0.0% (0)	0.0% (0)	0.0% (0)	66.7% (4)	4.00	6
57. Blackboard/Canvas	50.0% (3)	50.0% (3)	0.0% (0)	0.0% (0)	0.0% (0)	3.50	6
58. Career Services Office	50.0%	0.0% (0)	0.0% (0)	0.0% (0)	50.0%	4.00	6
59. Cultural programming and activities	33.3% (2)	0.0% (0)	0.0% (0)	0.0% (0)	66.7% (4)	4.00	6
60. Degree audit (MAP report)	66.7% (4)	16.7% (1)	16.7% (1)	0.0% (0)	0.0% (0)	3.50	6
61. Financial Aid Office customer service	33.3% (2)	16.7% (1)	16.7% (1)	0.0% (0)	33.3% (2)	3.25	6
62. Dining Services	50.0% (3)	16.7% (1)	0.0% (0)	0.0% (0)	33.3% (2)	3.75	6
63. Graduation Office	50.0%	16.7% (1)	0.0% (0)	0.0% (0)	33.3% (2)	3.75	6
64. Greek life and activities	50.0% (3)	0.0% (0)	0.0% (0)	0.0% (0)	50.0% (3)	4.00	6
65. Health Services	66.7% (4)	0.0% (0)	0.0% (0)	0.0% (0)	33.3% (2)	4.00	6
66. Honor Societies/Departmental Clubs/Special Interest Organizations	83.3% (5)	0.0% (0)	0.0% (0)	0.0% (0)	16.7% (1)	4.00	6
67. International programs and activities	33.3% (2)	0.0% (0)	0.0% (0)	0.0% (0)	66.7% (4)	4.00	6
					answere	d question	6
					skippe	d question	2

34. Questions 56-89For each of these services, activities or programs that you used, please indicate the extent to which you were satisfied that they met your needs. For those that you did not use, mark the "Did Not Use" option.

					skipped (	question	
					answered o	question	
81. Services for non-traditional students	33.3% (2)	0.0% (0)	0.0% (0)	16.7% (1)	50.0% (3)	3.00	
80. Scholarships/grants/student employment	50.0% (3)	33.3% (2)	0.0% (0)	0.0% (0)	16.7% (1)	3.60	
79. Residential College programming and activities	50.0% (3)	16.7% (1)	0.0% (0)	0.0% (0)	33.3% (2)	3.75	
78. Registration through myGate	83.3%	16.7% (1)	0.0% (0)	0.0% (0)	0.0%	3.83	
77. Public Safety/Security Services	50.0%	16.7% (1)	0.0% (0)	0.0% (0)	33.3% (2)	3.75	
76. Online courses that are not Blackboard or Canvas	33.3%	0.0% (0)	0.0% (0)	0.0% (0)	66.7% (4)	4.00	
75. NCAA Sports	66.7% (4)	0.0% (0)	0.0% (0)	0.0% (0)	33.3% (2)	4.00	
74. MSU web site	83.3% (5)	16.7% (1)	0.0% (0)	0.0% (0)	0.0%	3.83	
73. Library	100.0%	0.0% (0)	0.0% (0)	0.0% (0)	0.0% (0)	4.00	
72. Lowry Center/Developmental courses and tutoring	33.3% (2)	0.0% (0)	0.0% (0)	0.0% (0)	66.7% (4)	4.00	
71. LGBT programs	33.3% (2)	0.0% (0)	0.0% (0)	0.0% (0)	66.7% (4)	4.00	
70. Intramural Sports and Recreation	50.0% (3)	16.7% (1)	0.0% (0)	0.0% (0)	33.3% (2)	3.75	
69. Internet and wireless access for study and research needs	50.0% (3)	50.0% (3)	0.0% (0)	0.0% (0)	0.0%	3.50	
68. International student support services	33.3% (2)	0.0% (0)	0.0% (0)	0.0% (0)	66.7% (4)	4.00	

34. Questions 56-89For each of these services, activities or programs that you used, please indicate the extent to which you were satisfied that they met your needs. For those that you did not use, mark the "Did Not Use" option.

82. Student Disability Services (SDS)	33.3% (2)	0.0% (0)	0.0% (0)	0.0% (0)	66.7% (4)	4.00	6
83. Transcript requests	50.0% (3)	0.0% (0)	0.0% (0)	0.0% (0)	50.0%	4.00	6
84. Student Support Services (SSS)	50.0% (3)	0.0% (0)	0.0% (0)	0.0% (0)	50.0%	4.00	6
85. Transfer Center	33.3% (2)	0.0% (0)	0.0% (0)	0.0% (0)	66.7% (4)	4.00	6
86. University Counseling Services	33.3% (2)	0.0% (0)	0.0% (0)	0.0% (0)	66.7% (4)	4.00	6
87. Veteran Services	50.0%	0.0% (0)	0.0% (0)	0.0% (0)	50.0% (3)	4.00	6
88. Wellness Center	66.7% (4)	16.7% (1)	0.0% (0)	0.0% (0)	16.7% (1)	3.80	6
89. Women's Center	33.3% (2)	0.0% (0)	0.0% (0)	0.0% (0)	66.7% (4)	4.00	6
					answered	question	6
					skipped	question	2



	Response Percent	Response Count
Did not participate	50.0%	3
Frequently	16.7%	1
Occasionally	33.3%	2
Seldom	0.0%	C
	answered question	6
	skipped question	2

## 35. 90. To what extent did you participate in Residential College activities? answered question 6 skipped question 2

#### 36. 91. Which phrase best describes your opinion of Residential Colleges?

		Response Percent	Response Count
Not familiar with Residential Colleges		50.0%	3
Very positive		33.3%	2
Positive		16.7%	1
Negative		0.0%	(
Very negative		0.0%	C
	answe	red question	e
	skip	ped question	2

## 37. 92. When you graduate how many times will you have studied abroad during your university career?

	Response Percent	Response Count
None	66.7%	4
One	33.3%	2
Two	0.0%	0
Three or more	0.0%	0
	answered question	6
	skipped question	2

## 38. Questions 93-102 The University has formulated ten desired "Characteristics of the Murray State University Graduate." Please indicate how effective your MSU experience was in enhancing your abilities in each area.

	Very effective	Effective	Ineffective	Very ineffective	Rating Average	Rating Count
93. Engage in mature, independent and creative thought and express that thought effectively in oral and written communication;	83.3% (5)	0.0% (0)	0.0% (0)	16.7% (1)	3.50	6
94. Understand and apply the critical and scientific						
methodologies that academic disciplines employ to discover knowledge and ascertain its validity;	83.3% (5)	16.7% (1)	0.0% (0)	0.0% (0)	3.83	6
95. Apply sound standards of information gathering, analysis and evaluation to reach logical decisions;	83.3% (5)	16.7% (1)	0.0% (0)	0.0% (0)	3.83	6
96. Understand the roles and applications of science and technology in the solution of the problems of a changing world;	50.0% (3)	50.0% (3)	0.0% (0)	0.0% (0)	3.50	6
97. Demonstrate a critical understanding of the world's historical, literary, philosophical and artistic traditions;	66.7% (4)	16.7% (1)	16.7% (1)	0.0% (0)	3.50	(
98. Understand the dynamics of cultural diversity, of competing economic and political systems, and of complex moral and ethical issues;	83.3% (5)	16.7% (1)	0.0% (0)	0.0% (0)	3.83	6
99. Understand the nature of and engage in ethical behavior and responsible citizenship;	66.7% (4)	16.7% (1)	16.7% (1)	0.0% (0)	3.50	6
				answere	ed question	(
				akinne	ed question	2

## 38. Questions 93-102 The University has formulated ten desired "Characteristics of the Murray State University Graduate." Please indicate how effective your MSU experience was in enhancing your abilities in each area.

				skinned		2
				answered	question	6
102. Value intellectual pursuit and continuous learning in a changing world.	66.7% (4)	16.7% (1)	16.7% (1)	0.0% (0)	3.50	6
101. Demonstrate mastery of a chosen field of study;	66.7% (4)	16.7% (1)	16.7% (1)	0.0% (0)	3.50	6
100. Understand the importance of the behaviors necessary to maintain a healthy lifestyle;	50.0% (3)	33.3% (2)	16.7% (1)	0.0% (0)	3.33	6



#### 39. 103. What do you expect to do after you graduate?

		Response Percent	Response Count
I am unsure of my immediate plans.		33.3%	2
I will look for a job.		50.0%	3
I will continue working in the position I now have.		0.0%	0
I will work at a position I recently accepted.		0.0%	0
I will do additional undergraduate work.		0.0%	0
I will go to graduate school.		16.7%	1
I will go to law school.		0.0%	0
I will go to medical school.		0.0%	0
I will go to other professional school.		0.0%	0
I will not work or attend school.		0.0%	0
	answer	ed question	6
	skipp	ed question	2



39. 103. What do you expect to do after you graduate?	
answered question	6
skipped question	2

## 40. 104. If you are already employed, how closely related is your job to your field of study?

		Response Percent	Response Count
Extremely close	(R)	0.0%	0
Somewhat close		33.3%	2
Somewhat different		16.7%	1
Extremely different		0.0%	0
I cannot determine		16.7%	1
Does not apply		33.3%	2
	answer	ed question	6
	skipp	ed question	2



#### 41. 105. If you intend to work full-time, what do you expect your salary to be?

	Response Percent	Response Count
Above \$75,000	0.0%	0
\$65,000 - \$75,000	0.0%	0
\$55,000 - \$64,999	0.0%	0
\$45,000 - \$54,999	16.7%	1
\$35,000 - \$44,999	33.3%	2
\$25,000 - \$34,999	16.7%	1
Below \$25,000	0.0%	0
Does not apply	33.3%	2
	answered question	6
	skipped question	2



# 41. 105. If you intend to work full-time, what do you expect your salary to be? answered question 6 skipped question 2

### 42. 106. If you intend to continue your education, please indicate which statement best describes the institution you will attend.

		Response Percent	Response Count
Murray State University	(R)	33.3%	2
University/College in Kentucky		16.7%	1
University/College outside Kentucky		16.7%	1
Does not apply		33.3%	2
	answer	red question	6
	skipp	ed question	2

#### 43. 107. "I would recommend Murray State University to a prospective student."

	Response Percent	Response Count
Strongly agree	66.7%	4
Agree	16.7%	1
Disagree	0.0%	0
Strongly disagree	16.7%	1
	answered question	6
	skipped question	2

44. Feedback:	
	Response Count
	1
answered question	1
skipped question	7



45. 17. Please identify the program/major in which you are earning a degree. If you have a double major, check both of your majors. (Note: Liberal Arts and Integrated Studies Students, check Liberal Arts or Integrated Studies. Do not check your field of study as a major.)

		Response Percent	Response Count
Accounting		0.0%	0
Advertising		0.0%	0
Business Administration (associate's)		0.0%	0
Business Administration (bachelor's)		0.0%	0
Business GIS (certificate)		0.0%	0
Computer Information Systems		0.0%	0
Computer Science		0.0%	0
Economics		0.0%	0
Finance		0.0%	0
Graphic Communications Media		0.0%	0
International Business		0.0%	0
Journalism		0.0%	0
Management	In a m	0.0%	0
Marketing		0.0%	0
Organizational Communication		0.0%	0
Public Relations		0.0%	0
Television Production		0.0%	0
Telecommunications Systems Mgmt		0.0%	0
		answered question	0
		skipped question	8

45. 17. Please identify the program/major in which you are earning a degree. If you have a double major, check both of your majors. (Note: Liberal Arts and Integrated Studies Students, check Liberal Arts or Integrated Studies. Do not check your field of study as a major.)

Career & Technical Education (associate's)	0.0%	0
Career & Technical Education (bachelor's)	0.0%	0
Criminal Justice	0.0%	0
Elementary School Education	0.0%	0
Health & Physical Education	0.0%	0
Interdisciplinary Early Childhood Education	0.0%	0
Learning & Behavior Disorders	0.0%	0
Middle School Education	0.0%	0
Recreation & Leisure Services	0.0%	0
Social Work	0.0%	0
Youth & Nonprofit Leadership	0.0%	0
Art	0.0%	0
Creative Writing (BFA)	0.0%	0
English		0
English Education (TESOL)	0.0%	0
Philosophy	0.0%	0
International Affairs	0.0%	0
Political Science	0.0%	0
Public Administration	0.0%	0
	answered question	0
	skipped question	8

45. 17. Please identify the program/major in which you are earning a degree. If you have a double major, check both of your majors. (Note: Liberal Arts and Integrated Studies Students, check Liberal Arts or Integrated Studies. Do not check your field of study as a major.)

Sociology	0.0%	0
History	0.0%	0
Liberal Arts	0.0%	0
French	0.0%	0
German	0.0%	0
Japanese	0.0%	0
Spanish	0.0%	0
Music	0.0%	0
Music Business	0.0%	0
Psychology	0.0%	0
Theatre	0.0%	0
Biology	0.0%	0
Wildlife & Conservation Biology	0.0%	0
Chemistry	0.0%	0
Applied Physics	0.0%	0
Engineering Physics	0.0%	0
Physics	0.0%	0
Geosciences	0.0%	0
Civil Engineering Technology (associate's)	0.0%	0
Civil Engineering Technology (bachelor's)	0.0%	0
	answered question	0
	skipped question	8

45. 17. Please identify the program/major in which you are earning a degree. If you have a double major, check both of your majors. (Note: Liberal Arts and Integrated Studies Students, check Liberal Arts or Integrated Studies. Do not check your field of study as a major.)

Electromechanical Engineering Technology	0.0%	0
Engineering Graphics & Design	0.0%	0
Interior Design	0.0%	0
Manufacturing Technology	0.0%	0
Occupational Safety and Health	0.0%	0
Industrial Technology (associate's)	0.0%	0
Mathematics	0.0%	0
Telecommunications Systems Mgmt	0.0%	0
Agricultural Science & Technology (associate's)	0.0%	0
Agricultural Science (bachelor's)	0.0%	0
Animal Technology/Animal-Equine	0.0%	0
Animal Technology/Vet Tech, Pre-Vet	0.0%	0
Athletic Training	0.0%	0
Communication Disorders	0.0%	0
Exercise Science	0.0%	0
Nursing	0.0%	0
Nursing/RN to BSN	0.0%	0
Nutrition, Dietetics, & Food Mgmt	0.0%	0
	answered question	0
	skipped question	8

45. 17. Please identify the program/major in which you are earning a degree. If you have a double major, check both of your majors. (Note: Liberal Arts and Integrated Studies Students, check Liberal Arts or Integrated Studies. Do not check your field of study as a major.)

Integrated Studies (BIS)	0.0%	0
General Studies (associate's)	0.0%	0
	answered question	0
	skipped question	8

