MSU Senior Survey

1. 1. Graduation Date

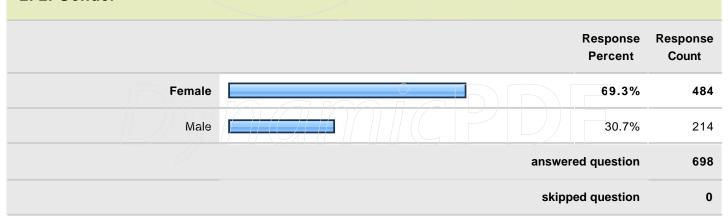
Month

	May	August	December	Response Count
Please select the month and year that you plan to graduate:	69.3% (484)	1.9% (13)	28.8% (201)	698

Year

	2012	2013	2014	2015	2016	2017	2018	2019	2020	Response Count
Please select the month and year that you plan to graduate:	0.0%	0.6%	0.0%	0.1% (1)	28.4% (198)	70.5% (492)	0.4%	0.0%	0.0%	698
							ans	wered q	uestion	698

2. 2. Gender



skipped question

0

3. 3. Ethnic Background

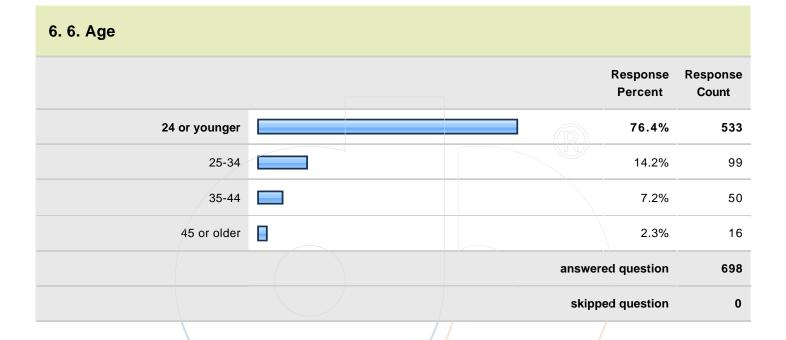
		Response Percent	Response Count
White		89.4%	621
Black/African-American		5.3%	37
Asian		1.6%	11
Hispanic/Latino	0	1.0%	7
American Indian/Alaskan Native	I	0.3%	2
Native Hawaiian/Other Pacific		0.3%	2
Two or more races		2.2%	15
		answered question	695
		skipped question	3

4. 4. Are you a U.S. citizen?

Response Count	Response Percent				
674	97.0%			Yes	
21	3.0%			No	
695	ered question	answe			
3	ped question	skip			

5. 5. What is your residency classification at MSU? Response Response Percent Count In-state 75.6% 526 Out-of-state 22.0% 153 International 2.4% 17 answered question 696 skipped question 2

5. 5. What is your residency classification at MSU? answered question 696 skipped question 2



7. 7. Has either of your pa	rents received a bachelor's degree?	
	Response Percent	Response Count
Yes	50.1%	348
No	49.9%	347
	answered question	695
	skipped question	3

8. 8. Has either of your parents received a degree from MSU?

	Response Percent	Response Count
Yes	16.5%	115
No	83.5%	580
	answered question	695
	skipped question	3

9. 9. What was your original entry status to MSU?



10. 10. How many credits were transferred?

	Response Percent	Response Count
12 or fewer	4.5%	12
13-30	11.3%	30
31-60	28.2%	75
Over 60	56.0%	149
	answered question	266
	skipped question	432

11. 11. Approximately what percent of your University Studies (general education) classes did you take at MSU?

	Response Percent	Response Count
Under 25%	53.6%	142
25-49%	17.4%	46
50-74%	23.0%	61
75-100%	6.0%	16
	answered question	265
	skipped question	433

12. 12. What has been your attendance status at MSU?

		Response Percent	Response Count
Primarily full-time	//	95.4%	658
Primarily part-time		4.6%	32
	answ	ered question	690
	ski	oped question	8



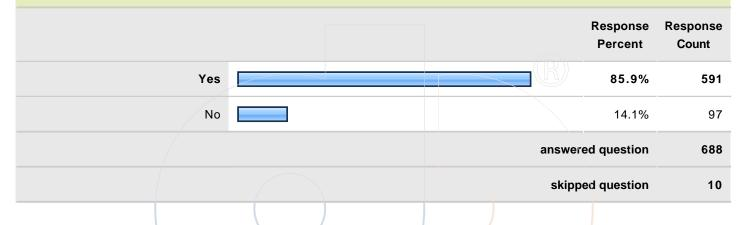
13. 13. In which Residential College are you a member?

		Response Percent	Response Count
Do not know		12.2%	84
Clark College		13.2%	91
Elizabeth College		11.0%	76
Franklin-Springer Colleges		8.0%	55
Hart College		14.0%	96
Hester College		10.9%	75
Regents College		8.6%	59
Richmond College		12.8%	88
White College		9.3%	64
	answer	ed question	688
	skipp	ed question	10



13. 13. In which Residential College are you a member? answered question 688 skipped question 10

14. 14. Have you ever received any type of Financial Aid while at MSU? (scholarships, grants, work-study, etc.)



15. 15. How many years will it take you to complete your degree from the point of your initial enrollment in college (including any time at a previous institution)?

	Response Percent	Response Count
Two	8.1%	56
Three	9.6%	66
Four	51.3%	353
Five	19.9%	137
Six	4.5%	31
More than six	6.5%	45
	answered question	688
	skipped question	10

Less than 2.00
2.00-2.50
2.51-3.00
3.01-3.50
3.51-4.00

17. 17. Please identify the program/major in which you are earning a degree. If you have a double major, check both of your majors. (Note: Liberal Arts and Integrated Studies Students, check Liberal Arts or Integrated Studies. Do not check your field of study as a major.)

			Response Percent	Response Count
Accounting			1.9%	13
Advertising	0		0.9%	6
Agricultural Science & Technology (associate's)	I		0.4%	3
Agricultural Science (bachelor's)			7.3%	50
Animal Technology/Animal-Equine			1.9%	13
Animal Technology/Vet Tech, Pre-Vet			2.9%	20
Applied Physics			0.0%	0
Art			1.5%	10
Athletic Training	1 //	/	0.3%	2
Biology			2.0%	14
Business Administration (associate's)			0.0%	0
Business Administration (bachelor's)	hami		6.4%	44
Career & Technical Education (associate's)			0.1%	1
Career & Technical Education (bachelor's)	I		0.3%	2
Chemistry	0		1.0%	7
Civil Engineering Technology (associate's)			0.0%	0
		answere	ed question	687
		skippe	ed question	11

17. 17. Please identify the program/major in which you are earning a degree. If you have a double major, check both of your majors. (Note: Liberal Arts and Integrated Studies Students, check Liberal Arts or Integrated Studies. Do not check your field of study as a major.)

Civil Engineering Technology (bachelor's)		1.7%	12
Communication Disorders		2.9%	20
Community Health	I	0.1%	1
Computer Information Systems	I	0.3%	2
Computer Science		0.6%	4
Creative Writing (BFA)		0.3%	2
Criminal Justice		2.2%	15
Economics		0.9%	6
Electromechanical Engineering Technology		0.4%	3
Elementary School Education		7.3%	50
Engineering Graphics & Design	I //	0.4%	3
Engineering Physics		1.6%	11
English		1.3%	9
English Education (TESOL)		0.7%	5
Exercise Science		2.3%	16
Finance		1.2%	8
French	l	0.1%	1
General Studies (associate's)		0.3%	2
Geosciences		0.6%	4
German	I	0.3%	2
		answered question	687
		skipped question	11

17. 17. Please identify the program/major in which you are earning a degree. If you have a double major, check both of your majors. (Note: Liberal Arts and Integrated Studies Students, check Liberal Arts or Integrated Studies. Do not check your field of study as a major.)

Graphic Communications Media	0.3%	2
Health & Physical Education	0.3%	2
Health Information Administration	0.1%	1
History	1.2%	8
Industrial Technology (associate's)	0.0%	0
Integrated Studies (BIS)	5.1%	35
Interdisciplinary Early Childhood Education	0.6%	4
Interior Design	0.7%	5
International Business	0.4%	3
International Studies	0.6%	4
Japanese	0.6%	4
Journalism	0.3%	2
Learning & Behavior Disorders	1.9%	13
Liberal Arts	0.3%	2
Logistics & Supply Chain Management	0.1%	1
Management	1.6%	11
Manufacturing Technology	0.0%	C
Marketing	1.3%	9
Mathematics	1.3%	9
	answered question	687
	skipped question	11

17. 17. Please identify the program/major in which you are earning a degree. If you have a double major, check both of your majors. (Note: Liberal Arts and Integrated Studies Students, check Liberal Arts or Integrated Studies. Do not check your field of study as a major.)

Middle School Education	3.9%	27
Music	1.5%	10
Music Business	0.4%	3
Nonprofit Leadership Studies	1.7%	12
Nursing	4.1%	28
Nursing/RN to BSN	1.6%	11
Nutrition, Dietetics, & Food Mgmt	0.4%	3
Occupational Safety and Health	3.9%	27
Organizational Communication	1.7%	12
Philosophy	0.0%	0
Physics	0.0%	0
Political Science	0.6%	4
Psychology	2.8%	19
Public Administration	0.0%	0
Public Relations	3.1%	21
Recreation & Leisure Services	0.9%	6
Social Work	6.7%	46
Sociology	0.3%	2
Spanish	0.3%	2
Telecommunications Systems Mgmt	1.3%	9
	answered question	687
	skipped question	11

17. 17. Please identify the program/major in which you are earning a degree. If you have a double major, check both of your majors. (Note: Liberal Arts and Integrated Studies Students, check Liberal Arts or Integrated Studies. Do not check your field of study as a major.)

Television Production		0.7%	5
Theatre	I	0.1%	1
Wildlife & Conservation Biology		0.7%	5
	answer	ed question	687
	skipp	ed question	11

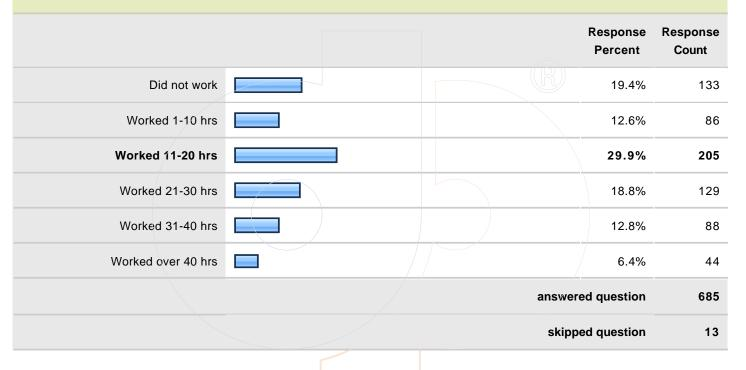
18. 20. What is the highest degree you eventually hope to receive?

	Response Percent	Response Count
Associate [1.0%	7
Baccalaureate	35.2%	241
Graduate	50.5%	346
Professional	13.3%	91
ans	swered question	685
o a s	kipped question	13

	Response Percent	Respons Count
Did not change major/area	53.3%	36
d not initially declare major/area	4.2%	2
Changed major/area	42.5%	29
	answered question	68
	skipped question	1

19. 21. Which best describes your situation? answered question 685 skipped question 13

20. 22. While school was in session during the past year, how many hours per week, on average, did you work for pay?



21. 23. For the most part, were classes offered at times convenient to you?

	Response Percent	Response Count
Yes	91.7%	628
No	8.3%	57
	answered question	685
	skipped question	13

22. 24. What time would you have preferred?

	Response Percent	Response Count
Late afternoon	8.6%	5
Evening	13.8%	8
Weekend	5.2%	3
During the day	60.3%	35
Online	12.1%	7
	answered question	58
	skipped question	640

23. 25. Which best describes the location where you completed the majority of your courses?

		Response Percent	Response Count
Murray		83.5%	570
Paducah		4.8%	33
Ft. Campbell	I	0.1%	1
Madisonville		2.6%	18
Hopkinsville		2.8%	19
Henderson		1.0%	7
Online		5.0%	34
Other (please specify)	1	0.1%	1
	answere	ed question	683
	skippe	ed question	15

24. 26. Did you take any online courses while at Murray State?

	Response Percent	Response Count
Yes	73.1%	501
No	26.9%	184
	answered question	685
	skipped question	13

25. 27. Did it take you an extra semester or more to complete degree requirements at Murray State?

		Response Percent	Response Count
Yes		36.8%	252
No		63.2%	433
	answe	red question	685
	skip	ped question	13



26. 28. Why did it take you an extra semester or more?

		Response Percent	Response Count
Work obligation limited my enrollment.		15.5%	39
Family obligations limited my enrollment.		12.4%	31
Tuition and other costs of attendance limited my enrollment.		9.2%	23
A decision to change majors added to my requirements.		41.8%	105
A required course or courses were not offered.		19.9%	50
Credits were lost transferring to Murray State.		10.8%	27
Other (please specify)		25.5%	64
	answer	ed question	251
	skipp	ed question	447



26. 28. Why did it take you an extra semester or more? answered question 251 skipped question 447

27. 29. Did you have trouble getting any course(s) you needed while at Murray State?

			Response Percent	Response Count
Yes			21.8%	149
No			78.2%	534
		answe	red question	683
		skip	ped question	15

28. 30. Why did you have trouble getting the course?

		sponse ercent	Response Count
The course was not offered the semester I needed it.		43.5%	64
The course was not offered at hours convenient to my work schedule.		6.1%	9
The course was not offered at hours suitable for my school schedule.		17.7%	26
All course sections were closed.		27.2%	40
I was unaware of the prerequisites for the course.		5.4%	8
	answered qu	uestion	147
	skipped qu	uestion	551

29. 31. Which statement best describes your experience with off-campus coop/internship?

	Response Percent	Response Count
Cannot judge; I did not have one.	44.4%	300
My experience was very valuable.	34.9%	236
My experience was valuable.	17.8%	120
My experience was of little value.	2.7%	18
My experience was of no value.	0.3%	2
	answered question	676
	skipped question	22

30. 32. Which statement best describes your experience with on-campus faculty-directed research, scholarly, or creative project?

	Response Percent	Response Count
Cannot judge; I did not have one.	42.8%	289
My experience was very valuable.	24.7%	167
My experience was valuable.	27.1%	183
My experience was of little value.	4.7%	32
My experience was of no value.	0.7%	5
	answered question	676
	skipped question	22

31. 33. Which statement best describes your experience with academic advising in your major/area?

		Response Percent	Response Count
Cannot judge; I did not make use of the opportunity.		2.7%	18
I was satisfied with information my adviser provided.		85.4%	578
Advice was inaccurate, incomplete, or misleading.		10.5%	71
My adviser was not available.		1.5%	10
	answer	ed question	677
	skipp	ed question	21



31. 33. Which statement best describes your experience with academic advising in your major/area?

677	answered question
21	skipped question



32. Questions 34-48 For each of these items, indicate the extent to which you were satisfied.

	Very satisfied	Satisfied	Dissatisfied	Very dissatisfied	Rating Average	Rating Count
34. Class size relative to type of course	45.8% (301)	53.1% (349)	0.8% (5)	0.3% (2)	3.44	657
35. Out-of-class availability of faculty	34.4% (226)	60.7% (399)	4.1% (27)	0.8% (5)	3.29	657
36. Effectiveness of your high school preparation for college work	22.7% (149)	50.8% (334)	21.2% (139)	5.3% (35)	2.91	657
37. Fairness of faculty in their treatment of individual students	32.3% (212)	61.8% (406)	4.4% (29)	1.5% (10)	3.25	657
38. Overall quality of instruction at Murray State	35.4% (233)	59.7% (393)	3.8% (25)	1.1% (7)	3.29	658
39. Quality of instruction in University Studies (General Education) courses	23.9% (156)	65.3% (426)	9.2% (60)	1.5% (10)	3.12	652
40. Quality of instruction in your major	48.1% (316)	47.0% (309)	3.0% (20)	1.8% (12)	3.41	657
41. Clarity of program objectives in your major	43.2% (284)	49.2% (323)	6.1% (40)	1.5% (10)	3.34	657
42. Intellectual challenge of the academic program	39.6% (260)	56.1% (368)	3.4% (22)	0.9% (6)	3.34	656
43. Encouragement and information from your major department for employment after graduation	36.8% (241)	49.2% (322)	10.1% (66)	4.0% (26)	3.19	655
44. Availability of opportunities to engage in a faculty-mentored research, scholarly, or creative project in your area of study/interest	29.6% (194)	54.5% (357)	12.7% (83)	3.2% (21)	3.11	655
45. Library hours	37.3% (243)	56.4%	4.9% (32)	1.4% (9)	3.30	652
				answere	ed question	659
				aldana	ed question	39

32. Questions 34-48 For each of these items, indicate the extent to which you were satisfied.

		(368)				
46 Effectiveness of library personnel in meeting your information needs	33.0% (213)	60.5% (391)	5.3% (34)	1.2% (8)	3.25	646
47. Access to on-hand or electronic library resources	35.6% (233)	59.2% (388)	4.4% (29)	0.8% (5)	3.30	655
48. Computer, individual and group work spaces available within University Libraries (Waterfield, Pogue and Overby)	31.4% (203)	59.9% (387)	7.0% (45)	1.7% (11)	3.21	646
				answered	question	659
				skipped	l question	39



33. Questions 49-55 University Studies is designed to offer you a broad base of skills and knowledge and to prepare you for upper division study. Please indicate how effective University Studies at Murray State was in helping you achieve these goals.

	Very effective	Effective	Ineffective	Very ineffective	Rating Average	Rating Count
49. Writing skills	32.5% (207)	60.5% (385)	6.9% (44)	0.0% (0)	3.26	636
50. Speaking skills	34.9% (222)	60.0% (382)	4.7% (30)	0.5% (3)	3.29	637
51. Critical thinking skills	37.9% (241)	57.2% (364)	4.4% (28)	0.5% (3)	3.33	636
52. Technology skills/computer skills	30.0% (191)	60.7% (386)	8.0% (51)	1.3% (8)	3.19	636
53. General knowledge in the liberal arts and sciences	25.9% (165)	63.9% (407)	8.9% (57)	1.3% (8)	3.14	637
54. International perspectives	25.1% (160)	61.4% (391)	10.7% (68)	2.8% (18)	3.09	637
55. Stimulation of interest in areas outside your chosen field of study	29.2% (186)	59.3% (378)	9.1% (58)	2.4% (15)	3.15	637
		<i>)</i>		answere	d question	638
				skippe	ed question	60



33. Questions 49-55 University Studies is designed to offer you a broad base of skills and knowledge and to prepare you for upper division study. Please indicate how effective University Studies at Murray State was in helping you achieve these goals.

answered question	638
skipped question	60



34. Questions 56-89For each of these services, activities or programs that you used, please indicate the extent to which you were satisfied that they met your needs. For those that you did not use, mark the "Did Not Use" option.

	Very satisfied	Satisfied	Dissatisfied	Very dissatisfied	Did Not Use	Rating Average	Rating Count
56. African-American/Multicultural Student Services	7.2% (45)	12.5% (78)	1.0% (6)	0.6% (4)	78.7% (491)	3.23	62
57. Blackboard/Canvas	29.3% (183)	66.3% (414)	3.0% (19)	0.8% (5)	0.5% (3)	3.25	62
58. Career Services Office	14.2%	41.9% (260)	3.4% (21)	0.5% (3)	40.1% (249)	3.16	62
59. Cultural programming and activities	8.2% (51)	22.5% (140)	1.1% (7)	0.5% (3)	67.6% (420)	3.19	62
60. Degree audit (MAP report)	37.3% (232)	54.2% (337)	1.8% (11)	0.3% (2)	6.4% (40)	3.37	62
61. Financial Aid Office customer service	19.3% (120)	51.6% (321)	9.0% (56)	4.3% (27)	15.8% (98)	3.02	62
62. Dining Services	13.5% (84)	48.2% (300)	10.0% (62)	2.6% (16)	25.7% (160)	2.98	62
63. Graduation Office	17.2% (107)	53.4% (332)	3.5% (22)	1.1% (7)	24.8% (154)	3.15	62
64. Greek life and activities	15.8% (98)	20.0% (124)	1.4% (9)	1.6% (10)	61.2% (380)	3.29	62
65. Health Services	19.3% (120)	40.0% (249)	6.6% (41)	1.0% (6)	33.1% (206)	3.16	62
66. Honor Societies/Departmental Clubs/Special Interest Organizations	16.4% (102)	37.0% (230)	2.3% (14)	1.4% (9)	42.8% (266)	3.20	62
67. International programs and activities	10.6% (66)	17.4% (108)	0.8% (5)	0.5% (3)	70.7% (440)	3.30	62
					answere	d question	62
					ekinno	d question	7

34. Questions 56-89For each of these services, activities or programs that you used, please indicate the extent to which you were satisfied that they met your needs. For those that you did not use, mark the "Did Not Use" option.

					skipped (nuestion	-
					answered o	question	62
81. Services for non-traditional students	7.6% (47)	17.4% (108)	3.1% (19)	1.8% (11)	70.1% (434)	3.03	6
80. Scholarships/grants/student employment	25.7% (160)	52.6% (327)	6.9% (43)	1.0% (6)	13.8% (86)	3.20	6
79. Residential College programming and activities	15.7% (97)	34.7% (215)	2.6% (16)	1.6% (10)	45.4% (281)	3.18	6
78. Registration through myGate	28.8% (179)	63.1% (392)	4.8% (30)	1.6% (10)	1.6% (10)	3.21	6
77. Public Safety/Security Services	19.9% (123)	43.5% (269)	4.2% (26)	1.9% (12)	30.4% (188)	3.17	6
76. Online courses that are not Blackboard or Canvas	9.4% (58)	24.2% (150)	3.2% (20)	1.0% (6)	62.2% (385)	3.11	6
75. NCAA Sports	14.2% (88)	24.4% (151)	2.1% (13)	0.6% (4)	58.6% (362)	3.26	6
74. MSU web site	28.2% (174)	63.4% (391)	5.0% (31)	0.3% (2)	3.1% (19)	3.23	6
73. Library	29.8% (185)	51.8% (321)	3.2% (20)	1.0% (6)	14.2% (88)	3.29	6
72. Lowry Center/Developmental courses and tutoring	7.6% (47)	17.4% (107)	1.3% (8)	0.0% (0)	73.7% (453)	3.24	6
71. LGBT programs	4.7% (29)	12.6% (78)	1.3% (8)	0.3% (2)	81.1% (501)	3.15	6
70. Intramural Sports and Recreation	16.0% (99)	29.9% (185)	1.8% (11)	0.3% (2)	52.0% (322)	3.28	6
69. Internet and wireless access for study and research needs	22.0% (136)	57.4% (355)	8.1% (50)	2.1% (13)	10.5% (65)	3.11	6
68. International student support services	6.5% (40)	12.0% (74)	1.1% (7)	0.3% (2)	80.1% (496)	3.24	6

34. Questions 56-89For each of these services, activities or programs that you used, please indicate the extent to which you were satisfied that they met your needs. For those that you did not use, mark the "Did Not Use" option.

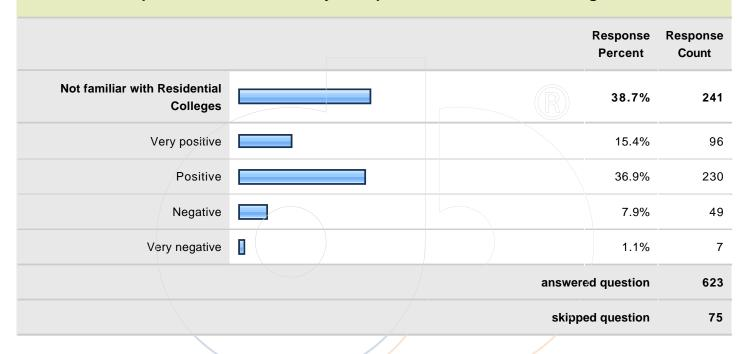
				answered o	question	627
						007
7.3% (45)	12.0% (74)	0.8% (5)	0.2% (1)	79.7% (491)	3.30	616
30.0% (186)	43.1% (267)	2.7% (17)	0.3% (2)	23.7% (147)	3.35	619
7.6% (47)	8.8% (54)	0.3% (2)	0.5% (3)	82.8% (511)	3.37	617
10.2% (63)	14.7% (91)	2.9% (18)	0.6% (4)	71.6% (443)	3.21	619
15.5% (96)	32.0% (198)	2.8% (17)	0.5% (3)	49.2% (304)	3.23	618
10.7% (66)	17.9% (110)	1.0% (6)	0.0% (0)	70.4% (433)	3.33	615
16.6% (103)	47.6% (295)	6.0% (37)	1.5% (9)	28.4% (176)	3.11	620
9.9% (61)	12.0% (74)	0.6% (4)	0.3% (2)	77.2% (478)	3.38	619
	(61) 16.6% (103) 10.7% (66) 15.5% (96) 10.2% (63) 7.6% (47) 30.0% (186) 7.3%	(61) (74) 16.6% 47.6% (103) (295) 10.7% 17.9% (66) (110) 15.5% 32.0% (96) (198) 10.2% 14.7% (63) (91) 7.6% (47) 8.8% (54) 30.0% 43.1% (186) (267) 7.3% 12.0%	(61) (74) 0.6% (4) 16.6% 47.6% 6.0% (37) 10.7% 17.9% 1.0% (6) (66) (110) 1.0% (6) 15.5% 32.0% 2.8% (17) (96) (198) 2.8% (17) 10.2% 14.7% 2.9% (18) (63) (91) 2.9% (18) 7.6% (47) 8.8% (54) 0.3% (2) 30.0% 43.1% (267) 2.7% (17) 7.3% 12.0% 0.8% (5)	(61) (74) 0.6% (4) 0.3% (2) 16.6% 47.6% 6.0% (37) 1.5% (9) 10.7% 17.9% 1.0% (6) 0.0% (0) 15.5% 32.0% 2.8% (17) 0.5% (3) 10.2% 14.7% 2.9% (18) 0.6% (4) 7.6% (47) 8.8% (54) 0.3% (2) 0.5% (3) 30.0% 43.1% 2.7% (17) 0.3% (2) 7.3% 12.0% 0.8% (5) 0.2% (1)	(61) (74) 0.6% (4) 0.3% (2) (478) 16.6% (103) 47.6% (295) 6.0% (37) 1.5% (9) 28.4% (176) 10.7% (17.9% (66) 17.9% (10) 1.0% (6) 0.0% (0) 70.4% (433) 15.5% (32.0% (198) 2.8% (17) 0.5% (3) 49.2% (304) 10.2% (198) 14.7% (2.9% (18) 0.6% (4) 71.6% (443) (63) (91) 2.9% (18) 0.6% (4) 71.6% (443) 7.6% (47) 8.8% (54) 0.3% (2) 0.5% (3) 82.8% (511) 30.0% (47) 43.1% (267) 2.7% (17) 0.3% (2) 23.7% (147) 7.3% (186) (267) 12.0% (74) 0.8% (5) 0.2% (1) 79.7% (491)	(61) (74) 0.6% (4) 0.3% (2) (478) 3.38 16.6% 47.6% 6.0% (37) 1.5% (9) 28.4% 3.11 10.7% 17.9% 1.0% (6) 0.0% (0) 70.4% 3.33 15.5% 32.0% 2.8% (17) 0.5% (3) 49.2% 3.23 10.2% 14.7% 2.9% (18) 0.6% (4) 71.6% 3.21 7.6% 8.8% (54) 0.3% (2) 0.5% (3) 82.8% 511) 3.37 30.0% 43.1% 2.7% (17) 0.3% (2) 23.7% 147) 3.35 7.3% 12.0% 0.8% (5) 0.2% (1) 79.7% 79.7% 79.7% 491) 3.30



	Response Percent	Respon Count
Did not participate	49.1%	3
Frequently	11.6%	
Occasionally	19.7%	1
Seldom	19.6%	1
	answered question	6
	skipped question	

35. 90. To what extent did you participate in Residential College activities? answered question 623 skipped question 75

36. 91. Which phrase best describes your opinion of Residential Colleges?



37. 92. When you graduate how many times will you have studied abroad during your university career?

	Response Percent	Response Count
None	81.0%	503
One	16.1%	100
Two	2.3%	14
Three or more	0.6%	4
	answered question	621
	skipped question	77

38. Questions 93-102 The University has formulated ten desired "Characteristics of the Murray State University Graduate." Please indicate how effective your MSU experience was in enhancing your abilities in each area.

	Very effective	Effective	Ineffective	Very ineffective	Rating Average	Rating Count
93. Engage in mature, independent and creative thought and express that thought effectively in oral and written communication;	41.1% (244)	55.5% (329)	2.9% (17)	0.5% (3)	3.37	593
94. Understand and apply the critical and scientific methodologies that academic disciplines employ to discover knowledge and ascertain its validity;	35.1% (208)	59.1% (350)	5.4% (32)	0.3% (2)	3.29	592
95. Apply sound standards of information gathering, analysis and evaluation to reach logical decisions;	38.4% (227)	58.0% (343)	3.4% (20)	0.2% (1)	3.35	591
96. Understand the roles and applications of science and technology in the solution of the problems of a changing world;	33.6% (199)	60.8% (360)	5.4% (32)	0.2% (1)	3.28	592
97. Demonstrate a critical understanding of the world's historical, literary, philosophical and artistic traditions;	31.0% (183)	59.0% (348)	9.0% (53)	1.0% (6)	3.20	590
98. Understand the dynamics of cultural diversity, of competing economic and political systems, and of complex moral and ethical issues;	35.5% (210)	57.9% (342)	5.1% (30)	1.5% (9)	3.27	591
99. Understand the nature of and engage in ethical behavior and responsible citizenship;	37.2% (220)	58.7% (347)	2.9% (17)	1.2% (7)	3.32	591
				answere	ed question	593
				skippe	ed question	105

38. Questions 93-102 The University has formulated ten desired "Characteristics of the Murray State University Graduate." Please indicate how effective your MSU experience was in enhancing your abilities in each area.

				skinned	question	105
				answered	question	593
102. Value intellectual pursuit and continuous learning in a changing world.	40.8% (241)	54.2% (320)	4.4% (26)	0.5% (3)	3.35	590
101. Demonstrate mastery of a chosen field of study;	41.6% (246)	53.8% (318)	4.2% (25)	0.3% (2)	3.37	591
100. Understand the importance of the behaviors necessary to maintain a healthy lifestyle;	36.0% (213)	55.7% (330)	6.4% (38)	1.9% (11)	3.26	592



39. 103. What do you expect to do after you graduate?

	Respon: Percen	=
I am unsure of my immediate plans.	8.4	% 51
I will look for a job.	44.5	% 269
I will continue working in the position I now have.	6.8	% 41
I will work at a position I recently accepted.	13.6	% 82
I will do additional undergraduate work.	0.7	% 2
I will go to graduate school.	21.0	% 127
I will go to law school.	1.2	% 7
I will go to medical school.	1.0	% 6
I will go to other professional school.	3.0	% 18
I will not work or attend school.	0.0	% 0
	answered question	on 605
	skipped question	on 93



39. 103. What do you expect to do after you graduate?	
answered question	605
skipped question	93

40. 104. If you are already employed, how closely related is your job to your field of study?

		Response Percent	Response Count
Extremely close	R	26.4%	157
Somewhat close		13.4%	80
Somewhat different		5.7%	34
Extremely different		8.2%	49
I cannot determine		2.4%	14
Does not apply		43.9%	261
	answer	ed question	595
	skipp	ed question	103



41. 105. If you intend to work full-time, what do you expect your salary to be?

	Response Percent	
Above \$75,000	4.79	28
\$65,000 - \$75,000	5.19	30
\$55,000 - \$64,999	10.19	60
\$45,000 - \$54,999	13.89	82
\$35,000 - \$44,999	25.4%	i 151
\$25,000 - \$34,999	16.5%	98
Below \$25,000	4.5%	27
Does not apply	19.9%	5 118
	answered question	n 594
	skipped question	n 104



41. 105. If you intend to work full-time, what do you expect your salary to be? answered question 594 skipped question 104

42. 106. If you intend to continue your education, please indicate which statement best describes the institution you will attend.

		Response Percent	Response Count
Murray State University		27.2%	161
University/College in Kentucky		14.0%	83
University/College outside Kentucky		23.1%	137
Does not apply		35.8%	212
	answer	ed question	593
	skipp	ed question	105

43. 107. "I would recommend Murray State University to a prospective student."

	Response Percent	Response Count
Strongly agree	58.1%	351
Agree	34.8%	210
Disagree	4.8%	29
Strongly disagree	2.3%	14
	answered question	604
	skipped question	94

44. Feedback:	
	Response Count
	86
answered question	86
skipped question	612



45. 17. Please identify the program/major in which you are earning a degree. If you have a double major, check both of your majors. (Note: Liberal Arts and Integrated Studies Students, check Liberal Arts or Integrated Studies. Do not check your field of study as a major.)

	Response Percent	Response Count
Accounting	0.0%	O
Advertising	0.0%	O
Business Administration (associate's)	0.0%	C
Business Administration (bachelor's)	0.0%	(
Business GIS (certificate)	0.0%	(
Computer Information Systems	0.0%	(
Computer Science	0.0%	(
Economics	0.0%	(
Finance	0.0%	(
Graphic Communications Media	0.0%	(
International Business	0.0%	
Journalism	0.0%	
Management		
Marketing	0.0%	
Organizational Communication	0.0%	
Public Relations	0.0%	
Television Production	0.0%	
Telecommunications Systems Mgmt	0.0%	
	answered question	
	skipped question	698

45. 17. Please identify the program/major in which you are earning a degree. If you have a double major, check both of your majors. (Note: Liberal Arts and Integrated Studies Students, check Liberal Arts or Integrated Studies. Do not check your field of study as a major.)

Career & Technical Education (associate's)	0.0%	0
Career & Technical Education (bachelor's)	0.0%	0
Criminal Justice	0.0%	0
Elementary School Education	0.0%	0
Health & Physical Education	0.0%	0
Interdisciplinary Early Childhood Education	0.0%	0
Learning & Behavior Disorders	0.0%	0
Middle School Education	0.0%	0
Recreation & Leisure Services	0.0%	0
Social Work	0.0%	0
Youth & Nonprofit Leadership	0.0%	0
Art	0.0%	0
Creative Writing (BFA)	0.0%	0
English		0
English Education (TESOL)	0.0%	0
Philosophy	0.0%	0
International Affairs	0.0%	0
Political Science	0.0%	0
Public Administration	0.0%	0
	answered question	0
	skipped question	698

45. 17. Please identify the program/major in which you are earning a degree. If you have a double major, check both of your majors. (Note: Liberal Arts and Integrated Studies Students, check Liberal Arts or Integrated Studies. Do not check your field of study as a major.)

Sociology	0.0%	0
History	0.0%	0
Liberal Arts	0.0%	0
French	0.0%	0
German	0.0%	0
Japanese	0.0%	0
Spanish	0.0%	0
Music	0.0%	0
Music Business	0.0%	0
Psychology	0.0%	0
Theatre	0.0%	0
Biology	0.0%	0
Wildlife & Conservation Biology	0.0%	0
Chemistry	0.0%	0
Applied Physics	0.0%	0
Engineering Physics	0.0%	0
Physics	0.0%	0
Geosciences	0.0%	0
Civil Engineering Technology (associate's)	0.0%	0
Civil Engineering Technology (bachelor's)	0.0%	0
	answered question	0
	skipped question	698

45. 17. Please identify the program/major in which you are earning a degree. If you have a double major, check both of your majors. (Note: Liberal Arts and Integrated Studies Students, check Liberal Arts or Integrated Studies. Do not check your field of study as a major.)

Electromechanical Engineering Technology	0.0%	0
Engineering Graphics & Design	0.0%	0
Interior Design	0.0%	0
Manufacturing Technology	0.0%	0
Occupational Safety and Health	0.0%	0
Industrial Technology (associate's)	0.0%	0
Mathematics	0.0%	0
Telecommunications Systems Mgmt	0.0%	0
Agricultural Science & Technology (associate's)	0.0%	0
Agricultural Science (bachelor's)	0.0%	0
Animal Technology/Animal-Equine	0.0%	0
Animal Technology/Vet Tech, Pre-Vet	0.0%	0
Athletic Training	0.0%	0
Communication Disorders	0.0%	0
Exercise Science	0.0%	0
Nursing	0.0%	0
Nursing/RN to BSN	0.0%	0
Nutrition, Dietetics, & Food Mgmt	0.0%	0
	answered question	0
	skipped question	698

45. 17. Please identify the program/major in which you are earning a degree. If you have a double major, check both of your majors. (Note: Liberal Arts and Integrated Studies Students, check Liberal Arts or Integrated Studies. Do not check your field of study as a major.)

(BIS) 0.0%	0.0% 0	Integrated Studies (BIS)
ate's) 0.0%	0.0% 0	General Studies (associate's)
answered question	answered question 0	
skipped question	skipped question 698	

