MSU Senior Survey

1. 1. Graduation Date

Month

	May	August	December	Response Count
Please select the month and year that you plan to graduate:	69.2% (9)	0.0% (0)	30.8% (4)	13

Year

	2012	2013	2014	2015	2016	2017	2018	2019	2020	Response Count
Please select the month and year that you plan to graduate:	0.0%	0.0%	0.0%	0.0%	30.8% (4)	69.2% (9)	0.0%	0.0%	0.0%	13
							ans	wered q	uestion	13

2. 2. Gender

2. 2. 30.140.			
		Response Percent	Response Count
Female		30.8%	4
Male		69.2%	9
	answer	ed question	13
	skipp	ed question	0

skipped question

0

3. 3. Ethnic Background

	Response Percent	Response Count
White	100.0%	13
Black/African-American	0.0%	0
Asian	0.0%	0
Hispanic/Latino	0.0%	0
American Indian/Alaskan Native	0.0%	0
Native Hawaiian/Other Pacific Islander	0.0%	0
Two or more races	0.0%	0
	answered question	13
	skipped question	0

4. 4. Are you a U.S. citizen?

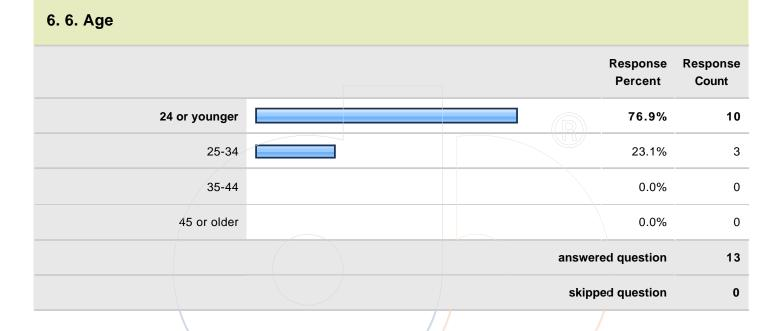
Response Count	Response Percent			
13	100.0%		Yes	
0	0.0%		No	
13	wered question	answ		
0	ipped question	skip		

5. 5. What is your residency	classification at MSU?
------------------------------	------------------------

	Response Percent	Response Count
In-state	76.9%	10
Out-of-state	23.1%	3
International	0.0%	0
	answered question	13
	skipped question	0



5. 5. What is your residency classification at MSU? answered question 13 skipped question 0



Respons Count	Response Percent		
	30.8%		Yes
	69.2%		No
1	ered question	answe	
	pped question	skip	_

8. 8. Has either of your parents received a degree from MSU?

	Response Percent	Response Count
Yes	7.7%	1
No	92.3%	12
	answered question	13
	skipped question	0

9. 9. What was your original entry status to MSU?

		Response Percent	Response Count
Freshman		100.0%	13
Transfer from community college/technical school		0.0%	0
Transfer from 4-yr institution		0.0%	0
		answered question	13
		skipped question	0

10. 10. How many credits were transferred?

	Response Percent	Response Count
12 or fewer	0.0%	0
13-30	0.0%	0
31-60	0.0%	0
Over 60	0.0%	0
	answered question	0
	skipped question	13

11. 11. Approximately what percent of your University Studies (general education) classes did you take at MSU?

	Response Percent	Response Count
Under 25%	0.0%	0
25-49%	0.0%	0
50-74%	0.0%	0
75-100%	0.0%	0
	answered question	0
	skipped question	13

12. 12. What has been your attendance status at MSU?

		Response Percent	Response Count
Primarily full-time		100.0%	13
Primarily part-time		0.0%	0
	answere	d question	13
	skippe	d question	0



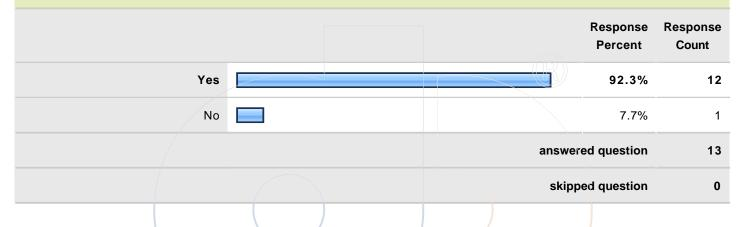
13. 13. In which Residential College are you a member?

		Response Percent	Response Count
Do not know		7.7%	1
Clark College		15.4%	2
Elizabeth College		23.1%	3
Franklin-Springer Colleges		15.4%	2
Hart College		7.7%	1
Hester College		7.7%	1
Regents College		0.0%	0
Richmond College		15.4%	2
White College		7.7%	1
	answer	ed question	13
	skipp	ed question	0



13. 13. In which Residential College are you a member? answered question 13 skipped question 0

14. 14. Have you ever received any type of Financial Aid while at MSU? (scholarships, grants, work-study, etc.)



15. 15. How many years will it take you to complete your degree from the point of your initial enrollment in college (including any time at a previous institution)?

	Response Percent	Response Count
Two	0.0%	0
Three	0.0%	0
Four	38.5%	5
Five	30.8%	4
Six	15.4%	2
More than six	15.4%	2
	answered question	13
	skipped question	0

16. 16. In what range does	s your grade point average fall?	
	Response Percent	Respons Count
Less than 2.00	0.0%	
2.00-2.50	0.0%	
2.51-3.00	15.4%	
3.01-3.50	23.1%	
3.51-4.00	61.5%	
	answered question	1
	skipped question	

17. 17. Please identify the program/major in which you are earning a degree. If you have a double major, check both of your majors. (Note: Liberal Arts and Integrated Studies Students, check Liberal Arts or Integrated Studies. Do not check your field of study as a major.)

	Response Percent	Response Count
Accounting	0.0%	0
Advertising	0.0%	0
Agricultural Science & Technology (associate's)	0.0%	0
Agricultural Science (bachelor's)	0.0%	0
Animal Technology/Animal-Equine	0.0%	0
Animal Technology/Vet Tech, Pre-Vet	0.0%	0
Applied Physics	0.0%	0
Art	0.0%	0
Athletic Training	0.0%	0
Biology	0.0%	O
Business Administration (associate's)	0.0%	C
Business Administration (bachelor's)	0.0%	C
Career & Technical Education (associate's)	0.0%	C
Career & Technical Education (bachelor's)	0.0%	C
Chemistry	0.0%	C
Civil Engineering Technology (associate's)	0.0%	C
	answered question	13
	skipped question	0

17. 17. Please identify the program/major in which you are earning a degree. If you have a double major, check both of your majors. (Note: Liberal Arts and Integrated Studies Students, check Liberal Arts or Integrated Studies. Do not check your field of study as a major.)

Civil Engineering Technology (bachelor's)	0.0%	0
Communication Disorders	0.0%	0
Community Health	0.0%	0
Computer Information Systems	0.0%	0
Computer Science	0.0%	0
Creative Writing (BFA)	0.0%	0
Criminal Justice	0.0%	0
Economics	0.0%	0
Electromechanical Engineering Technology	0.0%	0
Elementary School Education	0.0%	0
Engineering Graphics & Design	0.0%	0
Engineering Physics	0.0%	0
English	0.0%	0
English Education (TESOL)	0.0%	0
Exercise Science	0.0%	0
Finance	0.0%	0
French	0.0%	0
General Studies (associate's)	0.0%	0
Geosciences	0.0%	0
German	0.0%	0
	answered question	13
	skipped question	0

0	0.0%		Graphic Communications Media
0	0.0%		Health & Physical Education
0	0.0%		Health Information Administration
0	0.0%		History
0	0.0%		Industrial Technology (associate's)
0	0.0%		Integrated Studies (BIS)
0	0.0%		Interdisciplinary Early Childhood Education
0	0.0%		Interior Design
0	0.0%		International Business
0	0.0%		International Studies
0	0.0%		Japanese
0	0.0%		Journalism
0	0.0%		Learning & Behavior Disorders
0	0.0%		Liberal Arts
0	0.0%	nam/crul	Logistics & Supply Chain Management
0	0.0%		Management
0	0.0%		Manufacturing Technology
0	0.0%		Marketing
0	0.0%		Mathematics
13	vered question	answere	
0	ipped question	skippo	

Middle School Education	0.0%	0
Music	76.9%	10
Music Business	23.1%	3
Nonprofit Leadership Studies	0.0%	0
Nursing	0.0%	0
Nursing/RN to BSN	0.0%	0
Nutrition, Dietetics, & Food Mgmt	0.0%	0
Occupational Safety and Health	0.0%	0
Organizational Communication	0.0%	0
Philosophy	0.0%	0
Physics	0.0%	0
Political Science	0.0%	0
Psychology	0.0%	0
Public Administration	0.0%	0
Public Relations	7.7%	1
Recreation & Leisure Services	0.0%	0
Social Work	0.0%	0
Sociology	0.0%	0
Spanish	0.0%	0
Telecommunications Systems Mgmt	0.0%	0
	answered question	13
	skipped question	0

Television Production	0.0%	0
Theatre	0.0%	0
Wildlife & Conservation Biology	0.0%	0
	answered question	13
	skipped question	0

18. 20. What is the highest degree you eventually hope to receive?

		Response Percent	Response Count
Associate		0.0%	0
Baccalaureate		30.8%	4
Graduate		61.5%	. 8
Professional		7.7%	1
		answered question	13
	0	skipped question	0

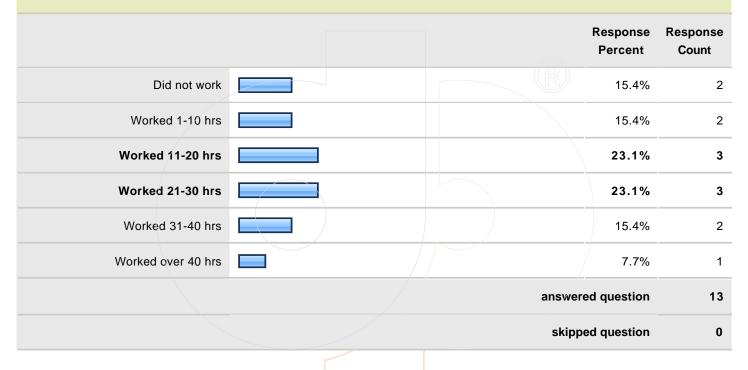
19. 21. Which best describes your situation?

	Response Percent	Response Count
Did not change major/area	84.6%	11
Did not initially declare major/area	0.0%	0
Changed major/area	15.4%	2
	answered question	13
	skipped question	0



19. 21. Which best describes your situation? answered question 13 skipped question 0

20. 22. While school was in session during the past year, how many hours per week, on average, did you work for pay?



21. 23. For the most part, were classes offered at times convenient to you?

	Response Percent	Response Count
Yes	69.2%	9
No	30.8%	4
	answered question	13
	skipped question	0

22. 24. What time would you have preferred?

	Response Percent	Response Count
Late afternoon	25.0%	1
Evening	50.0%	2
Weekend	0.0%	0
During the day	25.0%	1
Online	0.0%	0
	answered question	4
	skipped question	9

23. 25. Which best describes the location where you completed the majority of your courses?

	Response Percent	Response Count
Murray	100.0%	13
Paducah	0.0%	0
Ft. Campbell	0.0%	0
Madisonville	0.0%	0
Hopkinsville	0.0%	0
Henderson	0.0%	0
Online	0.0%	0
Other (please specify)	0.0%	0
	answered question	13
	skipped question	0

24. 26. Did you	u take any online	courses while at	Murray State?
-----------------	-------------------	------------------	---------------

	Response Percent	Response Count
Yes	69.2%	9
No	30.8%	4
	answered question	13
	skipped question	0

25. 27. Did it take you an extra semester or more to complete degree requirements at Murray State?

		Response Percent	Response Count
Yes		69.2%	9
No		30.8%	4
	answer	ed question	13
	skipp	ed question	0



26. 28. Why did it take you an extra semester or more?

	Response Percent	Response Count
Work obligation limited my enrollment.	11.1%	1
Family obligations limited my enrollment.	11.1%	1
Tuition and other costs of attendance limited my enrollment.	33.3%	3
A decision to change majors added to my requirements.	33.3%	3
A required course or courses were not offered.	22.2%	2
Credits were lost transferring to Murray State.	0.0%	0
Other (please specify)	33.3%	3
	answered question	9
	skipped question	4



26. 28. Why did it take you an extra semester or more? answered question 9 skipped question 4

27. 29. Did you have trouble getting any course(s) you needed while at Murray State?

		sponse ercent	Response Count
Yes		30.8%	4
No		69.2%	9
	answered qu	uestion	13
	skipped qu	uestion	0

28. 30. Why did you have trouble getting the course?

		Response Percent	Response Count
The course was not offered the semester I needed it.		50.0%	2
The course was not offered at hours convenient to my work schedule.		0.0%	0
The course was not offered at hours suitable for my school schedule.		0.0%	0
All course sections were closed.		25.0%	1
I was unaware of the prerequisites for the course.		25.0%	1
	answer	ed question	4
	skipp	ed question	9

29. 31. Which statement best describes your experience with off-campus coop/internship?

	Response Percent	Response Count
Cannot judge; I did not have one.	23.1%	3
My experience was very valuable.	38.5%	5
My experience was valuable.	30.8%	4
My experience was of little value.	7.7%	1
My experience was of no value.	0.0%	0
	answered question	13
	skipped question	0

30. 32. Which statement best describes your experience with on-campus faculty-directed research, scholarly, or creative project?

	Response Percent	Response Count
Cannot judge; I did not have one.	38.5%	5
My experience was very valuable.	30.8%	4
My experience was valuable.	30.8%	4
My experience was of little value.	0.0%	0
My experience was of no value.	0.0%	0
	answered question	13
	skipped question	0

31. 33. Which statement best describes your experience with academic advising in your major/area?

	Response Percent	Response Count
Cannot judge; I did not make use of the opportunity.	0.0%	0
was satisfied with information my adviser provided.	84.6%	11
Advice was inaccurate, incomplete, or misleading.	15.4%	2
My adviser was not available.	0.0%	0
	answered question	13
	skipped question	0

31. 33. Which statement best describes your experience with academic advising in your major/area?

13	answered question	
0	skipped question	



32. Questions 34-48 For each of these items, indicate the extent to which you were satisfied.

	Very satisfied	Satisfied	Dissatisfied	Very dissatisfied	Rating Average	Rating Count
34. Class size relative to type of course	33.3% (4)	58.3% (7)	8.3% (1)	0.0% (0)	3.25	12
35. Out-of-class availability of faculty	33.3% (4)	66.7% (8)	0.0% (0)	0.0% (0)	3.33	12
36. Effectiveness of your high school preparation for college work	25.0% (3)	50.0% (6)	25.0% (3)	0.0% (0)	3.00	12
37. Fairness of faculty in their treatment of individual students	33.3% (4)	58.3% (7)	8.3% (1)	0.0% (0)	3.25	12
38. Overall quality of instruction at Murray State	50.0% (6)	50.0% (6)	0.0% (0)	0.0% (0)	3.50	12
39. Quality of instruction in University Studies (General Education) courses	33.3% (4)	58.3% (7)	8.3% (1)	0.0% (0)	3.25	12
40. Quality of instruction in your major	58.3% (7)	33.3% (4)	8.3% (1)	0.0% (0)	3.50	12
41. Clarity of program objectives in your major	41.7% (5)	33.3% (4)	25.0% (3)	0.0% (0)	3.17	12
42. Intellectual challenge of the academic program	41.7% (5)	50.0% (6)	8.3% (1)	0.0% (0)	3.33	12
43. Encouragement and information from your major department for employment after graduation	33.3% (4)	58.3% (7)	8.3% (1)	0.0% (0)	3.25	12
44. Availability of opportunities to engage in a faculty-mentored research, scholarly, or creative project in your area of study/interest	25.0% (3)	50.0% (6)	25.0% (3)	0.0% (0)	3.00	12
45. Library hours	41.7% (5)	58.3% (7)	0.0% (0)	0.0% (0)	3.42	12
				answere	d question	12
				skinne	ed question	1

32. Questions 34-48 For each of these items, indicate the extent to which you were satisfied.

46 Effectiveness of library personnel in meeting your information needs	33.3% (4)	58.3% (7)	8.3% (1)	0.0% (0)	3.25	12
47. Access to on-hand or electronic library resources	41.7% (5)	58.3% (7)	0.0% (0)	0.0% (0)	3.42	12
48. Computer, individual and group work spaces available within University Libraries (Waterfield, Pogue and Overby)	33.3% (4)	50.0% (6)	16.7% (2)	0.0% (0)	3.17	12
				answered	I question	12
				skipped	I question	1

33. Questions 49-55 University Studies is designed to offer you a broad base of skills and knowledge and to prepare you for upper division study. Please indicate how effective University Studies at Murray State was in helping you achieve these goals.

	Very effective	Effective	Ineffective	Very ineffective	Rating Average	Rating Count
49. Writing skills	41.7% (5)	58.3% (7)	0.0% (0)	0.0% (0)	3.42	12
50. Speaking skills	50.0% (6)	50.0% (6)	0.0% (0)	0.0% (0)	3.50	12
51. Critical thinking skills	58.3% (7)	41.7% (5)	0.0% (0)	0.0% (0)	3.58	12
52. Technology skills/computer skills	25.0% (3)	75.0% (9)	0.0% (0)	0.0% (0)	3.25	12
53. General knowledge in the liberal arts and sciences	33.3% (4)	58.3% (7)	8.3% (1)	0.0% (0)	3.25	12
54. International perspectives	33.3% (4)	58.3% (7)	8.3% (1)	0.0% (0)	3.25	12
55. Stimulation of interest in areas outside your chosen field of study	33.3% (4)	66.7% (8)	0.0% (0)	0.0% (0)	3.33	12
				answere	ed question	12
				skippe	ed question	1

34. Questions 56-89For each of these services, activities or programs that you used, please indicate the extent to which you were satisfied that they met your needs. For those that you did not use, mark the "Did Not Use" option.

	Very satisfied	Satisfied	Dissatisfied	Very dissatisfied	Did Not Use	Rating Average	Rating Count
56. African-American/Multicultural Student Services	25.0% (3)	16.7% (2)	0.0% (0)	0.0% (0)	58.3% (7)	3.60	1
57. Blackboard/Canvas	33.3% (4)	58.3% (7)	8.3% (1)	0.0% (0)	0.0%	3.25	1
58. Career Services Office	16.7%	58.3% (7)	8.3% (1)	0.0% (0)	16.7% (2)	3.10	1
59. Cultural programming and activities	16.7% (2)	41.7% (5)	8.3% (1)	0.0% (0)	33.3% (4)	3.13	1
60. Degree audit (MAP report)	25.0% (3)	75.0% (9)	0.0% (0)	0.0% (0)	0.0%	3.25	1
61. Financial Aid Office customer service	25.0% (3)	58.3% (7)	8.3% (1)	8.3% (1)	0.0%	3.00	1
62. Dining Services	25.0% (3)	58.3% (7)	8.3% (1)	0.0% (0)	8.3% (1)	3.18	1
63. Graduation Office	25.0% (3)	58.3% (7)	8.3% (1)	0.0% (0)	8.3% (1)	3.18	,
64. Greek life and activities	16.7% (2)	33.3% (4)	0.0% (0)	0.0% (0)	50.0% (6)	3.33	,
65. Health Services	33.3% (4)	58.3% (7)	8.3% (1)	0.0% (0)	0.0%	3.25	,
66. Honor Societies/Departmental Clubs/Special Interest Organizations	25.0% (3)	33.3% (4)	0.0% (0)	0.0% (0)	41.7% (5)	3.43	1
67. International programs and activities	16.7% (2)	16.7% (2)	0.0% (0)	0.0% (0)	66.7% (8)	3.50	1
					answere	d question	1
					skinna	d question	

34. Questions 56-89For each of these services, activities or programs that you used, please indicate the extent to which you were satisfied that they met your needs. For those that you did not use, mark the "Did Not Use" option.

					skipped (question	
					answered o	question	
81. Services for non-traditional students	8.3% (1)	33.3% (4)	0.0% (0)	0.0% (0)	58.3% (7)	3.20	
80. Scholarships/grants/student employment	25.0% (3)	58.3% (7)	8.3% (1)	0.0% (0)	8.3% (1)	3.18	
79. Residential College programming and activities	33.3% (4)	33.3% (4)	0.0% (0)	0.0% (0)	33.3% (4)	3.50	
78. Registration through myGate	25.0%	66.7%	0.0% (0)	8.3% (1)	0.0%	3.08	
77. Public Safety/Security Services	25.0% (3)	58.3% (7)	0.0% (0)	0.0% (0)	16.7% (2)	3.30	
76. Online courses that are not Blackboard or Canvas	8.3% (1)	41.7% (5)	8.3% (1)	0.0% (0)	41.7% (5)	3.00	
75. NCAA Sports	16.7% (2)	41.7% (5)	0.0% (0)	0.0% (0)	41.7% (5)	3.29	
74. MSU web site	25.0% (3)	66.7% (8)	0.0% (0)	0.0% (0)	8.3% (1)	3.27	
73. Library	16.7% (2)	75.0% (9)	0.0% (0)	0.0% (0)	8.3% (1)	3.18	
72. Lowry Center/Developmental courses and tutoring	8.3% (1)	25.0% (3)	0.0% (0)	0.0% (0)	66.7%	3.25	
71. LGBT programs	8.3% (1)	8.3% (1)	8.3% (1)	0.0% (0)	75.0% (9)	3.00	
70. Intramural Sports and Recreation	16.7% (2)	50.0% (6)	0.0% (0)	0.0% (0)	33.3% (4)	3.25	
69. Internet and wireless access for study and research needs	16.7% (2)	75.0% (9)	0.0% (0)	8.3% (1)	0.0%	3.00	
68. International student support services	8.3% (1)	16.7% (2)	0.0% (0)	0.0% (0)	75.0% (9)	3.33	

34. Questions 56-89For each of these services, activities or programs that you used, please indicate the extent to which you were satisfied that they met your needs. For those that you did not use, mark the "Did Not Use" option.

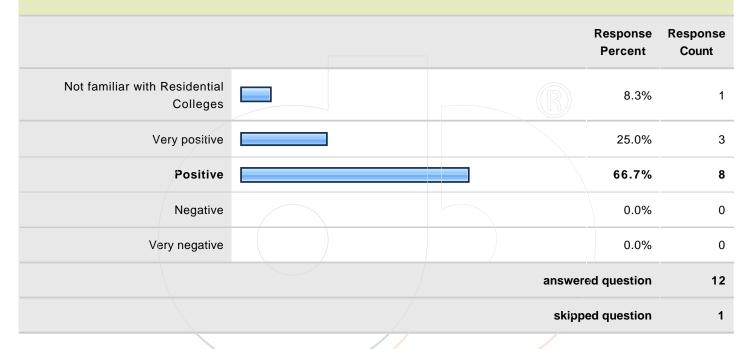
82. Student Disability Services (SDS)	16.7% (2)	8.3% (1)	0.0% (0)	0.0% (0)	75.0% (9)	3.67	12
83. Transcript requests	8.3% (1)	66.7% (8)	0.0% (0)	0.0% (0)	25.0% (3)	3.11	12
84. Student Support Services (SSS)	9.1% (1)	27.3% (3)	0.0% (0)	0.0% (0)	63.6% (7)	3.25	11
85. Transfer Center	8.3% (1)	41.7% (5)	0.0% (0)	0.0% (0)	50.0%	3.17	12
86. University Counseling Services	25.0% (3)	41.7% (5)	0.0% (0)	0.0% (0)	33.3% (4)	3.38	12
87. Veteran Services	8.3% (1)	16.7% (2)	0.0% (0)	0.0% (0)	75.0% (9)	3.33	12
88. Wellness Center	41.7% (5)	58.3% (7)	0.0% (0)	0.0% (0)	0.0%	3.42	12
89. Women's Center	8.3% (1)	8.3% (1)	0.0% (0)	0.0% (0)	83.3% (10)	3.50	12
					answered o	question	12
					skipped (question	1



	Response Percent	Respon Count
Did not participate	16.7%	
Frequently	16.7%	
Occasionally	8.3%	
Seldom	58.3%	
	answered question	
	skipped question	

35. 90. To what extent did you participate in Residential College activities? answered question 12 skipped question 1

36. 91. Which phrase best describes your opinion of Residential Colleges?



37. 92. When you graduate how many times will you have studied abroad during your university career?

	Response Percent	Response Count
None	83.3%	10
One	0.0%	0
Two	16.7%	2
Three or more	0.0%	0
	answered question	12
	skipped question	1

38. Questions 93-102 The University has formulated ten desired "Characteristics of the Murray State University Graduate." Please indicate how effective your MSU experience was in enhancing your abilities in each area.

	Very effective	Effective	Ineffective	Very ineffective	Rating Average	Rating Count
93. Engage in mature, independent and creative thought and express that thought effectively in oral and written communication;	50.0% (6)	50.0% (6)	0.0% (0)	0.0% (0)	3.50	12
94. Understand and apply the critical and scientific methodologies that academic disciplines employ to discover knowledge and ascertain its validity;	25.0% (3)	75.0% (9)	0.0% (0)	0.0% (0)	3.25	12
95. Apply sound standards of information gathering, analysis and evaluation to reach logical decisions;	33.3% (4)	66.7% (8)	0.0% (0)	0.0% (0)	3.33	12
96. Understand the roles and applications of science and technology in the solution of the problems of a changing world;	33.3% (4)	50.0% (6)	16.7% (2)	0.0% (0)	3.17	12
97. Demonstrate a critical understanding of the world's historical, literary, philosophical and artistic traditions;	33.3% (4)	66.7% (8)	0.0% (0)	0.0% (0)	3.33	12
98. Understand the dynamics of cultural diversity, of competing economic and political systems, and of complex moral and ethical issues;	50.0% (6)	50.0% (6)	0.0% (0)	0.0% (0)	3.50	12
99. Understand the nature of and engage in ethical behavior and responsible citizenship;	58.3% (7)	41.7% (5)	0.0% (0)	0.0% (0)	3.58	12
				answere	ed question	12
				skippe	ed question	1

38. Questions 93-102 The University has formulated ten desired "Characteristics of the Murray State University Graduate." Please indicate how effective your MSU experience was in enhancing your abilities in each area.

				akinnad	question	4
				answered	question	12
102. Value intellectual pursuit and continuous learning in a changing world.	66.7% (8)	33.3% (4)	0.0% (0)	0.0% (0)	3.67	12
101. Demonstrate mastery of a chosen field of study;	58.3% (7)	33.3% (4)	8.3% (1)	0.0% (0)	3.50	12
100. Understand the importance of the behaviors necessary to maintain a healthy lifestyle;	58.3% (7)	41.7% (5)	0.0% (0)	0.0% (0)	3.58	12



39. 103. What do you expect to do after you graduate?

		Response Percent	Response Count
I am unsure of my immediate plans.		41.7%	5
I will look for a job.		41.7%	5
I will continue working in the position I now have.		0.0%	0
I will work at a position I recently accepted.		8.3%	1
I will do additional undergraduate work.		0.0%	0
I will go to graduate school.		8.3%	1
I will go to law school.		0.0%	0
I will go to medical school.		0.0%	0
I will go to other professional school.		0.0%	0
I will not work or attend school.		0.0%	0
	answer	ed question	12
	skipp	ed question	1



39. 103. What do you expect to do after you graduate?	
answered question	12
skipped question	1

40. 104. If you are already employed, how closely related is your job to your field of study?

			Response Percent	Response Count
Extremely close		(R)	16.7%	2
Somewhat close			8.3%	1
Somewhat different			8.3%	1
Extremely different			25.0%	3
I cannot determine			0.0%	0
Does not apply			41.7%	5
		answe	red question	12
		skip	ped question	1



41. 105. If you intend to work full-time, what do you expect your salary to be?

		Response Percent	Response Count
Above \$75,000		0.0%	0
\$65,000 - \$75,000		0.0%	0
\$55,000 - \$64,999		0.0%	0
\$45,000 - \$54,999		0.0%	0
\$35,000 - \$44,999		41.7%	5
\$25,000 - \$34,999		33.3%	4
Below \$25,000		16.7%	2
Does not apply		8.3%	1
	answer	ed question	12
	skipp	ed question	1



41. 105. If you intend to work full-time, what do you expect your salary to be? answered question 12 skipped question 1

42. 106. If you intend to continue your education, please indicate which statement best describes the institution you will attend.

		Response Percent	Response Count
Murray State University	B	16.7%	2
University/College in Kentucky		8.3%	1
University/College outside Kentucky		25.0%	3
Does not apply		50.0%	6
	answe	red question	12
	skip	ed question	1

43. 107. "I would recommend Murray State University to a prospective student."

	Response Percent	Response Count
Strongly agree	58.3%	7
Agree	41.7%	5
Disagree	0.0%	0
Strongly disagree	0.0%	0
answered question		12
skipped question		1

44. Feedback:	
	Response Count
	2
answered question	2
skipped question	11



45. 17. Please identify the program/major in which you are earning a degree. If you have a double major, check both of your majors. (Note: Liberal Arts and Integrated Studies Students, check Liberal Arts or Integrated Studies. Do not check your field of study as a major.)

	Response Percent	Response Count
Accounting	0.0%	0
Advertising	0.0%	C
Business Administration (associate's)	0.0%	C
Business Administration (bachelor's)	0.0%	(
Business GIS (certificate)	0.0%	(
Computer Information Systems	0.0%	(
Computer Science	0.0%	(
Economics	0.0%	(
Finance	0.0%	(
Graphic Communications Media	0.0%	(
International Business	0.0%	
Journalism	0.0%	
Management		
Marketing	0.0%	
Organizational Communication	0.0%	
Public Relations	0.0%	
Television Production	0.0%	
Telecommunications Systems Mgmt	0.0%	
	answered question	
	skipped question	1:

45. 17. Please identify the program/major in which you are earning a degree. If you have a double major, check both of your majors. (Note: Liberal Arts and Integrated Studies Students, check Liberal Arts or Integrated Studies. Do not check your field of study as a major.)

0	0.0%	Career & Technical Education (associate's)
0	0.0%	Career & Technical Education (bachelor's)
0	0.0%	Criminal Justice
0	0.0%	Elementary School Education
0	0.0%	Health & Physical Education
0	0.0%	Interdisciplinary Early Childhood Education
0	0.0%	Learning & Behavior Disorders
0	0.0%	Middle School Education
0	0.0%	Recreation & Leisure Services
0	0.0%	Social Work
0	0.0%	Youth & Nonprofit Leadership
0	0.0%	Art
0	0.0%	Creative Writing (BFA)
0		English
0	0.0%	English Education (TESOL)
0	0.0%	Philosophy
0	0.0%	International Affairs
0	0.0%	Political Science
0	0.0%	Public Administration
0	answered question	
13	skipped question	

45. 17. Please identify the program/major in which you are earning a degree. If you have a double major, check both of your majors. (Note: Liberal Arts and Integrated Studies Students, check Liberal Arts or Integrated Studies. Do not check your field of study as a major.)

Sociology	0.0%	0
History	0.0%	0
Liberal Arts	0.0%	0
French	0.0%	0
German	0.0%	0
Japanese	0.0%	0
Spanish	0.0%	0
Music	0.0%	0
Music Business	0.0%	0
Psychology	0.0%	0
Theatre	0.0%	0
Biology	0.0%	0
Wildlife & Conservation Biology	0.0%	0
Chemistry	0.0%	0
Applied Physics	0.0%	0
Engineering Physics	0.0%	0
Physics	0.0%	0
Geosciences	0.0%	0
Civil Engineering Technology (associate's)	0.0%	0
Civil Engineering Technology (bachelor's)	0.0%	0
	answered question	0
	skipped question	13

45. 17. Please identify the program/major in which you are earning a degree. If you have a double major, check both of your majors. (Note: Liberal Arts and Integrated Studies Students, check Liberal Arts or Integrated Studies. Do not check your field of study as a major.)

Electromechanical Engineering Technology	0.0%	0
Engineering Graphics & Design	0.0%	0
Interior Design	0.0%	0
Manufacturing Technology	0.0%	0
Occupational Safety and Health	0.0%	0
Industrial Technology (associate's)	0.0%	0
Mathematics	0.0%	0
Telecommunications Systems Mgmt	0.0%	0
Agricultural Science & Technology (associate's)	0.0%	0
Agricultural Science (bachelor's)	0.0%	0
Animal Technology/Animal-Equine	0.0%	0
Animal Technology/Vet Tech, Pre-Vet	0.0%	0
Athletic Training		0
Communication Disorders	0.0%	0
Exercise Science	0.0%	0
Nursing	0.0%	0
Nursing/RN to BSN	0.0%	0
Nutrition, Dietetics, & Food Mgmt	0.0%	0
	answered question	0
	skipped question	13

Integrated Studies (BIS)	0.0%	0
General Studies (associate's)	0.0%	0
	answered question	0
	skipped question	13

