MSU Senior Survey

1. 1. Graduation Date

Month

	May	August	December	Response Count
Please select the month and year that you plan to graduate:	74.1% (20)	3.7% (1)	22.2% (6)	27

Year

	2012	2013	2014	2015	2016	2017	2018	2019	2020	Response Count
Please select the month and year that you plan to graduate:	0.0%	0.0%	0.0%	0.0%	22.2% (6)	77.8% (21)	0.0%	0.0%	0.0%	27
							ans	wered q	uestion	27

skipped question 0

2. 2. Gender

Response Count	Response Percent		
2	7.4%		Female
25	92.6%		Male
27	answered question	ā a a a a a a a a a a a a a a a a a a a	
0	skipped question		

3. 3. Ethnic Background

	Response Percent	Response Count
White	88.9%	24
Black/African-American	0.0%	0
Asian	3.7%	1
Hispanic/Latino	3.7%	1
American Indian/Alaskan Native	0.0%	0
Native Hawaiian/Other Pacific Islander	0.0%	0
Two or more races	3.7%	1
	answered question	27
	skipped question	0

4. 4. Are you a U.S. citizen?

Response Count	Response Percent				
23	85.2%			Yes	
4	14.8%			No	
27	ered question	answei			
0	pped question	skipp			

5. 5. What is your residency classification at MSU? Response Response Percent Count In-state 63.0% 17 Out-of-state 25.9% 7 International 11.1% 3 answered question 27 skipped question 0

5. 5. What is your residency classification at MSU? answered question 27 skipped question 0

Response Percent	Response Count
66.7%	18
33.3%	9
0.0%	0
0.0%	0
ed question	27
ed question	0
	Percent 66.7% 33.3% 0.0%

7. 7. Has either of your pa	rents received a bachelor's degree?	
	Response Percent	Response Count
Yes	55.6%	15
No	44.4%	12
	answered question	27
	skipped question	0

8. 8. Has either of your parents received a degree from MSU?

	Response Percent	Response Count
Yes	14.8%	4
No	85.2%	23
	answered question	27
	skipped question	0

9. 9. What was your original entry status to MSU?



10. 10. How many credits were transferred?

		Response Percent	Response Count
12 or fewer		16.7%	1
13-30		16.7%	1
31-60		16.7%	1
Over 60		50.0%	3
	answere	d question	6
	skippe	d question	21

11. 11. Approximately what percent of your University Studies (general education) classes did you take at MSU?

	Response Percent	Response Count
Under 25%	50.0%	3
25-49%	33.3%	2
50-74%	16.7%	1
75-100%	0.0%	0
	answered question	6
	skipped question	21

12. 12. What has been your attendance status at MSU?

		Response Percent	Response Count
Primarily full-time	/ 	100.0%	27
Primarily part-time		0.0%	0
	answei	ed question	27
	skipp	ed question	0



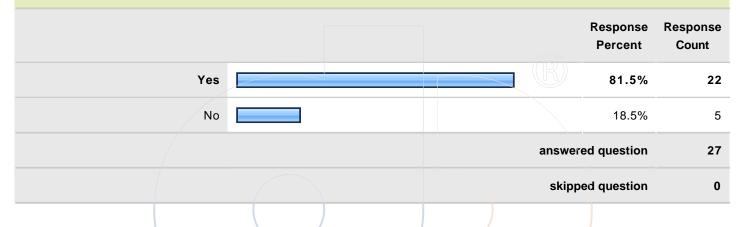
13. 13. In which Residential College are you a member?

		Response Percent	Response Count
Do not know		11.1%	3
Clark College		14.8%	4
Elizabeth College		0.0%	0
Franklin-Springer Colleges		3.7%	1
Hart College		29.6%	8
Hester College		7.4%	2
Regents College		3.7%	1
Richmond College		18.5%	5
White College		11.1%	3
	answer	ed question	27
	skipp	ed question	0



13. 13. In which Residential College are you a member? answered question 27 skipped question 0

14. 14. Have you ever received any type of Financial Aid while at MSU? (scholarships, grants, work-study, etc.)



15. 15. How many years will it take you to complete your degree from the point of your initial enrollment in college (including any time at a previous institution)?

	Response Percent	Response Count
Two	3.7%	1
Three	0.0%	0
Four	70.4%	19
Five	22.2%	6
Six	3.7%	1
More than six	0.0%	0
	answered question	27
	skipped question	0

16. 16. In what range doe	s your grade point average fall?	
	Response Percent	Response Count
Less than 2.00	0.0%	(
2.00-2.50	3.7%	
2.51-3.00	18.5%	
3.01-3.50	51.9%	1
3.51-4.00	25.9%	
	answered question	2
	skipped question	

17. 17. Please identify the program/major in which you are earning a degree. If you have a double major, check both of your majors. (Note: Liberal Arts and Integrated Studies Students, check Liberal Arts or Integrated Studies. Do not check your field of study as a major.)

		Response Percent	Response Count
Accounting		0.0%	0
Advertising		0.0%	0
Agricultural Science & Technology (associate's)		0.0%	0
Agricultural Science (bachelor's)		0.0%	0
Animal Technology/Animal-Equine		0.0%	0
Animal Technology/Vet Tech, Pre-Vet		0.0%	0
Applied Physics		0.0%	0
Art		0.0%	0
Athletic Training		0.0%	0
Biology		0.0%	0
Business Administration (associate's)		0.0%	0
Business Administration (bachelor's)	mamieDM	0.0%	0
Career & Technical Education (associate's)		0.0%	0
Career & Technical Education (bachelor's)		0.0%	0
Chemistry		0.0%	0
Civil Engineering Technology (associate's)		0.0%	0
	answer	ed question	27
	skipp	ed question	0

17. 17. Please identify the program/major in which you are earning a degree. If you have a double major, check both of your majors. (Note: Liberal Arts and Integrated Studies Students, check Liberal Arts or Integrated Studies. Do not check your field of study as a major.)

Civil Engineering Technology (bachelor's)	0.0%	0
Communication Disorders	0.0%	0
Community Health	0.0%	0
Computer Information Systems	0.0%	0
Computer Science	0.0%	0
Creative Writing (BFA)	0.0%	0
Criminal Justice	0.0%	0
Economics	0.0%	0
Electromechanical Engineering Technology	0.0%	0
Elementary School Education	0.0%	0
Engineering Graphics & Design	0.0%	0
Engineering Physics	0.0%	0
English	0.0%	0
English Education (TESOL)	0.0%	0
Exercise Science	0.0%	0
Finance	0.0%	0
French	0.0%	0
General Studies (associate's)	0.0%	0
Geosciences	0.0%	0
German	0.0%	0
	answered question	27
	skipped question	0

17. 17. Please identify the program/major in which you are earning a degree. If you have a double major, check both of your majors. (Note: Liberal Arts and Integrated Studies Students, check Liberal Arts or Integrated Studies. Do not check your field of study as a major.)

Graphic Communications Media	0.0%	0
Health & Physical Education	0.0%	0
Health Information Administration	0.0%	0
History	0.0%	0
Industrial Technology (associate's)	0.0%	0
Integrated Studies (BIS)	0.0%	0
Interdisciplinary Early Childhood Education	0.0%	0
Interior Design	0.0%	0
International Business	0.0%	0
International Studies	0.0%	0
Japanese	0.0%	0
Journalism	0.0%	0
Learning & Behavior Disorders	0.0%	0
Liberal Arts	0.0%	0
Logistics & Supply Chain Management	0.0%	0
Management	0.0%	0
Manufacturing Technology	0.0%	0
Marketing	0.0%	0
Mathematics	0.0%	0
	answered question	27
	skipped question	0

17. 17. Please identify the program/major in which you are earning a degree. If you have a double major, check both of your majors. (Note: Liberal Arts and Integrated Studies Students, check Liberal Arts or Integrated Studies. Do not check your field of study as a major.)

6 0	0.0%	Middle School Education
6 0	0.0%	Music
6 0	0.0%	Music Business
6 0	0.0%	Nonprofit Leadership Studies
6 0	0.0%	Nursing
6 0	0.0%	Nursing/RN to BSN
6 0	0.0%	Nutrition, Dietetics, & Food Mgmt
27	100.0%	Occupational Safety and Health
6 0	0.0%	Organizational Communication
6 0	0.0%	Philosophy
6 0	0.0%	Physics
6 0	0.0%	Political Science
6 0	0.0%	Psychology
6 0	0.0%	Public Administration
6 0	0.0%	Public Relations
6 0	0.0%	Recreation & Leisure Services
6 0	0.0%	Social Work
6 0	0.0%	Sociology
6 0	0.0%	Spanish
6 0	0.0%	Telecommunications Systems Mgmt
n 27	answered question	
n 0	skipped question	

17. 17. Please identify the program/major in which you are earning a degree. If you have a double major, check both of your majors. (Note: Liberal Arts and Integrated Studies Students, check Liberal Arts or Integrated Studies. Do not check your field of study as a major.)

Television Production	0.0%	0
Theatre	0.0%	0
Wildlife & Conservation Biology	0.0%	0
	answered question	27
	skipped question	0

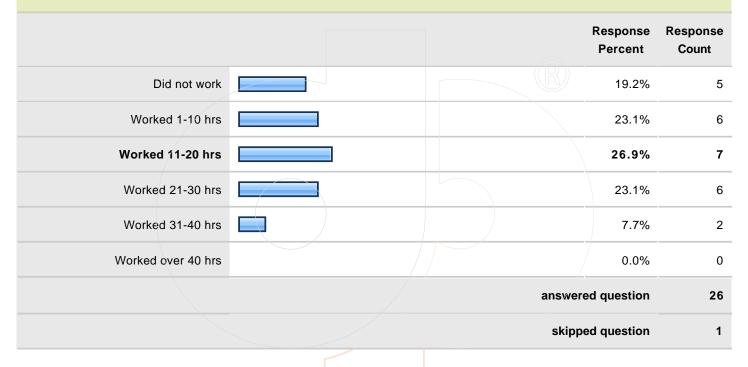
18. 20. What is the highest degree you eventually hope to receive?

		Response Percent	Response Count
Associate		0.0%	0
Baccalaureate		26.9%	7
Graduate		57.7%	15
Professional		15.4%	4
		answered question	26
		skipped question	1

	Response Percent	Respons Count
Did not change major/area	57.7%	1
id not initially declare major/area	11.5%	
Changed major/area	30.8%	
	answered question	2
	skipped question	

19. 21. Which best describes your situation? answered question 26 skipped question 1

20. 22. While school was in session during the past year, how many hours per week, on average, did you work for pay?



21. 23. For the most part, were classes offered at times convenient to you?

	Response Percent	Response Count
Yes	88.5%	23
No	11.5%	3
	answered question	26
	skipped question	1

22. 24. What time would you have preferred?

	Response Percent	Response Count
Late afternoon	0.0%	0
Evening	33.3%	1
Weekend	0.0%	0
During the day	66.7%	2
Online	0.0%	0
	answered question	3
	skipped question	24

23. 25. Which best describes the location where you completed the majority of your courses?

	Response Percent	Response Count
Murray	100.0%	26
Paducah	0.0%	0
Ft. Campbell	0.0%	0
Madisonville	0.0%	0
Hopkinsville	0.0%	0
Henderson	0.0%	0
Online	0.0%	0
Other (please specify)	0.0%	0
	answered question	26
	skipped question	1

24. 26. Did you take any online courses while at Murray State?

	Response Percent	Response Count
Yes	65.4%	17
No	34.6%	9
	answered question	26
	skipped question	1

25. 27. Did it take you an extra semester or more to complete degree requirements at Murray State?

	Respons	
Yes	50.09	% 13
No	50.09	% 13
	answered questio	n 26
	skipped questio	n 1



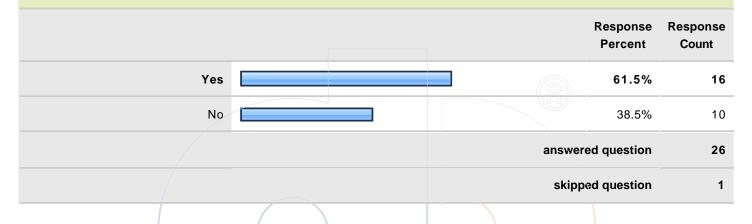
26. 28. Why did it take you an extra semester or more?

	Response Percent	Response Count
Work obligation limited my enrollment.	7.7%	1
Family obligations limited my enrollment.	0.0%	0
Tuition and other costs of attendance limited my enrollment.	0.0%	0
A decision to change majors added to my requirements.	30.8%	4
A required course or courses were not offered.	38.5%	5
Credits were lost transferring to Murray State.	15.4%	2
Other (please specify)	38.5%	5
	answered question	13
	skipped question	14



26. 28. Why did it take you an extra semester or more? answered question 13 skipped question 14

27. 29. Did you have trouble getting any course(s) you needed while at Murray State?



28. 30. Why did you have trouble getting the course?

	Response Percent	Response Count
The course was not offered the semester I needed it.	12.5%	2
The course was not offered at hours convenient to my work schedule.		0
The course was not offered at hours suitable for my school schedule.	6.3%	. 1
All course sections were closed.	81.3%	13
I was unaware of the prerequisites for the course.	0.0%	0
	answered question	16
	skipped question	11

29. 31. Which statement best describes your experience with off-campus coop/internship?

	Response Percent	Response Count
Cannot judge; I did not have one.	8.0%	2
My experience was very valuable.	56.0%	14
My experience was valuable.	36.0%	9
My experience was of little value.	0.0%	0
My experience was of no value.	0.0%	0
	answered question	25
	skipped question	2

30. 32. Which statement best describes your experience with on-campus faculty-directed research, scholarly, or creative project?

	Response Percent	Response Count
Cannot judge; I did not have one.	52.0%	13
My experience was very valuable.	12.0%	3
My experience was valuable.	28.0%	7
My experience was of little value.	8.0%	2
My experience was of no value.	0.0%	0
	answered question	25
	skipped question	2

31. 33. Which statement best describes your experience with academic advising in your major/area?

	Response Percent	Response Count
Cannot judge; I did not make use of the opportunity.	4.0%	1
I was satisfied with information my adviser provided.	76.0%	19
Advice was inaccurate, incomplete, or misleading.	12.0%	3
My adviser was not available.	8.0%	2
	answered question	25
	skipped question	2



31. 33. Which statement best describes your experience with academic advising in your major/area?

25	answered question	
2	skipped question	



32. Questions 34-48 For each of these items, indicate the extent to which you were satisfied.

	Very satisfied	Satisfied	Dissatisfied	Very dissatisfied	Rating Average	Rating Count
34. Class size relative to type of course	29.2% (7)	62.5% (15)	8.3% (2)	0.0% (0)	3.21	24
35. Out-of-class availability of faculty	16.7% (4)	75.0% (18)	8.3% (2)	0.0% (0)	3.08	24
36. Effectiveness of your high school preparation for college work	16.7% (4)	33.3% (8)	25.0% (6)	25.0% (6)	2.42	24
37. Fairness of faculty in their treatment of individual students	12.5% (3)	70.8% (17)	16.7% (4)	0.0% (0)	2.96	24
38. Overall quality of instruction at Murray State	20.8% (5)	62.5% (15)	12.5% (3)	4.2% (1)	3.00	24
39. Quality of instruction in University Studies (General Education) courses	12.5% (3)	79.2% (19)	8.3% (2)	0.0% (0)	3.04	24
40. Quality of instruction in your major	29.2% (7)	54.2% (13)	8.3% (2)	8.3% (2)	3.04	24
41. Clarity of program objectives in your major	33.3% (8)	50.0% (12)	12.5% (3)	4.2% (1)	3.13	24
42. Intellectual challenge of the academic program	25.0% (6)	62.5% (15)	4.2% (1)	8.3% (2)	3.04	24
43. Encouragement and information from your major department for employment after graduation	26.1% (6)	60.9% (14)	8.7% (2)	4.3% (1)	3.09	23
44. Availability of opportunities to engage in a faculty-mentored research, scholarly, or creative project in your area of study/interest	12.5% (3)	66.7% (16)	20.8% (5)	0.0% (0)	2.92	24
45. Library hours	37.5% (9)	50.0% (12)	8.3% (2)	4.2% (1)	3.21	24
				answere	ed question	24
				skinne	ed question	3

32. Questions 34-48 For each of these items, indicate the extent to which you were satisfied.

46 Effectiveness of library personnel in meeting your information needs	20.8% (5)	66.7% (16)	8.3% (2)	4.2% (1)	3.04	24
47. Access to on-hand or electronic library resources	29.2% (7)	66.7% (16)	4.2% (1)	0.0% (0)	3.25	24
48. Computer, individual and group work spaces available within University Libraries (Waterfield, Pogue and Overby)	29.2% (7)	50.0% (12)	16.7% (4)	4.2% (1)	3.04	24
				answered	I question	24
				skipped	d question	3

33. Questions 49-55 University Studies is designed to offer you a broad base of skills and knowledge and to prepare you for upper division study. Please indicate how effective University Studies at Murray State was in helping you achieve these goals.

	Very effective	Effective	Ineffective	Very ineffective	Rating Average	Rating Count
49. Writing skills	20.8% (5)	66.7% (16)	12.5% (3)	0.0% (0)	3.08	24
50. Speaking skills	33.3% (8)	54.2% (13)	12.5% (3)	0.0% (0)	3.21	24
51. Critical thinking skills	25.0% (6)	62.5% (15)	12.5% (3)	0.0% (0)	3.13	24
52. Technology skills/computer skills	25.0% (6)	62.5% (15)	8.3% (2)	4.2% (1)	3.08	24
53. General knowledge in the liberal arts and sciences	16.7% (4)	75.0% (18)	4.2% (1)	4.2% (1)	3.04	24
54. International perspectives	20.8% (5)	58.3% (14)	16.7% (4)	4.2% (1)	2.96	24
55. Stimulation of interest in areas outside your chosen field of study	20.8% (5)	58.3% (14)	20.8% (5)	0.0% (0)	3.00	24
				answere	ed question	24
				skippe	ed question	3

34. Questions 56-89For each of these services, activities or programs that you used, please indicate the extent to which you were satisfied that they met your needs. For those that you did not use, mark the "Did Not Use" option.

	Very satisfied	Satisfied	Dissatisfied	Very dissatisfied	Did Not Use	Rating Average	Rating Count
56. African-American/Multicultural Student Services	4.3% (1)	21.7% (5)	4.3% (1)	0.0% (0)	69.6% (16)	3.00	23
57. Blackboard/Canvas	21.7% (5)	73.9% (17)	4.3% (1)	0.0% (0)	0.0%	3.17	23
58. Career Services Office	13.0%	60.9% (14)	4.3% (1)	0.0% (0)	21.7% (5)	3.11	23
59. Cultural programming and activities	8.7% (2)	21.7% (5)	8.7% (2)	0.0% (0)	60.9% (14)	3.00	23
60. Degree audit (MAP report)	13.0% (3)	69.6% (16)	8.7% (2)	0.0% (0)	8.7% (2)	3.05	23
61. Financial Aid Office customer service	17.4% (4)	47.8% (11)	21.7% (5)	8.7% (2)	4.3% (1)	2.77	23
62. Dining Services	13.0% (3)	60.9% (14)	13.0% (3)	0.0% (0)	13.0% (3)	3.00	23
63. Graduation Office	13.0%	52.2% (12)	13.0% (3)	0.0% (0)	21.7% (5)	3.00	23
64. Greek life and activities	30.4% (7)	30.4% (7)	17.4% (4)	0.0% (0)	21.7% (5)	3.17	23
65. Health Services	13.0%	52.2% (12)	17.4% (4)	0.0% (0)	17.4% (4)	2.95	23
66. Honor Societies/Departmental Clubs/Special Interest Organizations	13.0% (3)	65.2% (15)	4.3% (1)	0.0% (0)	17.4% (4)	3.11	23
67. International programs and activities	8.7% (2)	13.0% (3)	4.3% (1)	4.3% (1)	69.6% (16)	2.86	23
					answere	d question	23
					skippe	d question	4

34. Questions 56-89For each of these services, activities or programs that you used, please indicate the extent to which you were satisfied that they met your needs. For those that you did not use, mark the "Did Not Use" option.

					skipped (question	
					answered o	question	2
81. Services for non-traditional students	4.3% (1)	26.1% (6)	4.3% (1)	0.0% (0)	65.2% (15)	3.00	:
80. Scholarships/grants/student employment	13.0% (3)	69.6% (16)	8.7% (2)	0.0% (0)	8.7% (2)	3.05	
79. Residential College programming and activities	8.7% (2)	34.8% (8)	8.7% (2)	4.3% (1)	43.5% (10)	2.85	
78. Registration through myGate	8.7% (2)	60.9%	21.7% (5)	8.7% (2)	0.0%	2.70	
77. Public Safety/Security Services	13.0% (3)	47'.8% (11)	8.7% (2)	4.3% (1)	26.1% (6)	2.94	
76. Online courses that are not Blackboard or Canvas	8.7% (2)	30.4% (7)	4.3% (1)	0.0% (0)	56.5% (13)	3.10	
75. NCAA Sports	17.4% (4)	47.8% (11)	13.0% (3)	0.0% (0)	21.7% (5)	3.06	
74. MSU web site	21.7% (5)	65.2% (15)	4.3% (1)	0.0% (0)	8.7% (2)	3.19	
73. Library	21.7%	60.9% (14)	13.0% (3)	4.3% (1)	0.0%	3.00	
72. Lowry Center/Developmental courses and tutoring	8.7% (2)	34.8% (8)	4.3% (1)	0.0% (0)	52.2% (12)	3.09	
71. LGBT programs	4.3% (1)	13.0% (3)	4.3% (1)	0.0% (0)	78.3% (18)	3.00	
70. Intramural Sports and Recreation	21.7% (5)	52.2% (12)	8.7% (2)	0.0% (0)	17.4% (4)	3.16	
69. Internet and wireless access for study and research needs	17.4% (4)	60.9% (14)	17.4% (4)	0.0% (0)	4.3% (1)	3.00	
68. International student support services	8.7% (2)	13.0% (3)	4.3% (1)	0.0% (0)	73.9% (17)	3.17	

34. Questions 56-89For each of these services, activities or programs that you used, please indicate the extent to which you were satisfied that they met your needs. For those that you did not use, mark the "Did Not Use" option.

82. Student Disability Services (SDS)	13.0%	17.4% (4)	4.3% (1)	0.0% (0)	65.2% (15)	3.25	23
83. Transcript requests	13.0% (3)	43.5% (10)	13.0% (3)	8.7% (2)	21.7% (5)	2.78	23
84. Student Support Services (SSS)	8.7% (2)	13.0% (3)	8.7% (2)	0.0% (0)	69.6% (16)	3.00	23
85. Transfer Center	17.4% (4)	30.4% (7)	17.4% (4)	0.0% (0)	34.8%	3.00	23
86. University Counseling Services	8.7% (2)	17.4% (4)	4.3% (1)	0.0% (0)	69.6% (16)	3.14	23
87. Veteran Services	17.4% (4)	17.4% (4)	4.3% (1)	0.0% (0)	60.9% (14)	3.33	23
88. Wellness Center	26.1% (6)	69.6% (16)	4.3% (1)	0.0% (0)	0.0% (0)	3.22	23
89. Women's Center	8.7% (2)	8.7% (2)	4.3% (1)	0.0% (0)	78.3% (18)	3.20	23
					answered	question	23
					skipped (question	4



	Response Percent	Respor Coun
Did not participate	56.5%	
Frequently	17.4%	
Occasionally	17.4%	
Seldom	8.7%	
	answered question	
	skipped question	

35. 90. To what extent did you participate in Residential College activities? answered question 23 skipped question 4

36. 91. Which phrase best describes your opinion of Residential Colleges?

		Response Percent	Response Count
Not familiar with Residential Colleges		30.4%	7
Very positive		13.0%	3
Positive		34.8%	8
Negative		21.7%	5
Very negative		0.0%	0
	answer	ed question	23
	skipp	ed question	4

37. 92. When you graduate how many times will you have studied abroad during your university career?

	Response Percent	Response Count
None	95.7%	22
One	4.3%	1
Two	0.0%	0
Three or more	0.0%	0
	answered question	23
	skipped question	4

38. Questions 93-102 The University has formulated ten desired "Characteristics of the Murray State University Graduate." Please indicate how effective your MSU experience was in enhancing your abilities in each area.

	Very effective	Effective	Ineffective	Very ineffective	Rating Average	Rating Count
93. Engage in mature, independent and creative thought and express that thought effectively in oral and written communication;	22.7% (5)	72.7% (16)	4.5% (1)	0.0% (0)	3.18	22
94. Understand and apply the critical and scientific methodologies that academic disciplines employ to discover knowledge and ascertain its validity;	22.7% (5)	72.7% (16)	4.5% (1)	0.0% (0)	3.18	22
95. Apply sound standards of information gathering, analysis and evaluation to reach logical decisions;	23.8% (5)	66.7% (14)	9.5% (2)	0.0% (0)	3.14	21
96. Understand the roles and applications of science and technology in the solution of the problems of a changing world;	22.7% (5)	72.7% (16)	4.5% (1)	0.0% (0)	3.18	22
97. Demonstrate a critical understanding of the world's historical, literary, philosophical and artistic traditions;	13.6% (3)	77.3% (17)	9.1% (2)	0.0% (0)	3.05	22
98. Understand the dynamics of cultural diversity, of competing economic and political systems, and of complex moral and ethical issues;	13.6% (3)	77.3% (17)	9.1% (2)	0.0% (0)	3.05	22
99. Understand the nature of and engage in ethical behavior and responsible citizenship;	22.7% (5)	77.3% (17)	0.0% (0)	0.0% (0)	3.23	22
				answere	ed question	22
				skinne	ed question	5

38. Questions 93-102 The University has formulated ten desired "Characteristics of the Murray State University Graduate." Please indicate how effective your MSU experience was in enhancing your abilities in each area.

100. Understand the importance of the behaviors necessary to maintain a healthy lifestyle;	18.2% (4)	72.7% (16)	0.0% (0)	9.1% (2)	3.00	22
101. Demonstrate mastery of a chosen field of study;	18.2% (4)	68.2% (15)	9.1% (2)	4.5% (1)	3.00	22
102. Value intellectual pursuit and continuous learning in a changing world.	18.2% (4)	77.3% (17)	4.5% (1)	0.0% (0)	3.14	22
				answered	question	22
				skipped	question	5



39. 103. What do you expect to do after you graduate?

		Response Percent	Response Count
I am unsure of my immediate plans.		0.0%	0
I will look for a job.		50.0%	11
I will continue working in the position I now have.		0.0%	0
I will work at a position I recently accepted.		31.8%	7
I will do additional undergraduate work.		0.0%	0
I will go to graduate school.		18.2%	4
I will go to law school.		0.0%	0
I will go to medical school.		0.0%	0
I will go to other professional school.		0.0%	0
I will not work or attend school.		0.0%	0
	answe	red question	22
	skip	ped question	5



39. 103. What do you expect to do after you graduate?	
answered question	22
skipped question	5

40. 104. If you are already employed, how closely related is your job to your field of study?

		sponse ercent	Response Count
Extremely close		45.5%	10
Somewhat close		13.6%	3
Somewhat different		0.0%	0
Extremely different		4.5%	1
I cannot determine		0.0%	0
Does not apply		36.4%	8
	answered q	uestion	22
	skipped q	uestion	5



41. 105. If you intend to work full-time, what do you expect your salary to be?

	Response Percent	Response Count
Above \$75,000	13.6%	3
\$65,000 - \$75,000	27.3%	6
\$55,000 - \$64,999	31.8%	7
\$45,000 - \$54,999	9.1%	2
\$35,000 - \$44,999	4.5%	1
\$25,000 - \$34,999	4.5%	1
Below \$25,000	0.0%	0
Does not apply	9.1%	2
	answered question	22
	skipped question	5



41. 105. If you intend to work full-time, what do you expect your salary to be? answered question 22 skipped question 5

42. 106. If you intend to continue your education, please indicate which statement best describes the institution you will attend.

		Response Percent	Response Count
Murray State University		54.5%	12
University/College in Kentucky		0.0%	0
University/College outside Kentucky		13.6%	3
Does not apply		31.8%	7
	answer	ed question	22
	skipp	ed question	5

43. 107. "I would recommend Murray State University to a prospective student."

	Response Percent	Response Count
Strongly agree	40.9%	9
Agree	59.1%	13
Disagree	0.0%	0
Strongly disagree	0.0%	0
	answered question	22
	skipped question	5

44. Feedback:	
	Response Count
	3
answered question	3
skipped question	24



45. 17. Please identify the program/major in which you are earning a degree. If you have a double major, check both of your majors. (Note: Liberal Arts and Integrated Studies Students, check Liberal Arts or Integrated Studies. Do not check your field of study as a major.)

	Response Percent	Response Count
Accounting	0.0%	(
Advertising	0.0%	(
Business Administration (associate's)	0.0%	(
Business Administration (bachelor's)	0.0%	(
Business GIS (certificate)	0.0%	
Computer Information Systems	0.0%	
Computer Science	0.0%	
Economics	0.0%	
Finance	0.0%	
Graphic Communications Media	0.0%	
International Business	0.0%	
Journalism	0.0%	
Management		
Marketing	0.0%	
Organizational Communication	0.0%	
Public Relations	0.0%	
Television Production	0.0%	
Telecommunications Systems Mgmt	0.0%	
	answered question	
	skipped question	2

45. 17. Please identify the program/major in which you are earning a degree. If you have a double major, check both of your majors. (Note: Liberal Arts and Integrated Studies Students, check Liberal Arts or Integrated Studies. Do not check your field of study as a major.)

Career & Technical Education (associate's)	0.0%	0
Career & Technical Education (bachelor's)	0.0%	0
Criminal Justice	0.0%	0
Elementary School Education	0.0%	0
Health & Physical Education	0.0%	0
Interdisciplinary Early Childhood Education	0.0%	0
Learning & Behavior Disorders	0.0%	0
Middle School Education	0.0%	0
Recreation & Leisure Services	0.0%	0
Social Work	0.0%	0
Youth & Nonprofit Leadership	0.0%	0
Art	0.0%	0
Creative Writing (BFA)	0.0%	0
English		0
English Education (TESOL)	0.0%	0
Philosophy	0.0%	0
International Affairs	0.0%	0
Political Science	0.0%	0
Public Administration	0.0%	0
	answered question	0
skipped question		27

45. 17. Please identify the program/major in which you are earning a degree. If you have a double major, check both of your majors. (Note: Liberal Arts and Integrated Studies Students, check Liberal Arts or Integrated Studies. Do not check your field of study as a major.)

	skipped question	27
	answered question	0
Civil Engineering Technology (bachelor's)	0.0%	0
Civil Engineering Technology (associate's)	0.0%	0
Geosciences	0.0%	0
Physics	0.0%	C
Engineering Physics	0.0%	(
Applied Physics	0.0%	(
Chemistry	0.0%	(
Wildlife & Conservation Biology	0.0%	(
Biology	0.0%	
Theatre	0.0%	
Psychology	0.0%	
Music Business	0.0%	
Spanish	0.0%	
Japanese	0.0%	
German	0.0%	
French	0.0%	
Liberal Arts	0.0%	
History	0.0%	
Sociology	0.0%	

45. 17. Please identify the program/major in which you are earning a degree. If you have a double major, check both of your majors. (Note: Liberal Arts and Integrated Studies Students, check Liberal Arts or Integrated Studies. Do not check your field of study as a major.)

Electromechanical Engineering Technology	0.0%	0
Engineering Graphics & Design	0.0%	0
Interior Design	0.0%	0
Manufacturing Technology	0.0%	0
Occupational Safety and Health	0.0%	0
Industrial Technology (associate's)	0.0%	0
Mathematics	0.0%	0
Telecommunications Systems Mgmt	0.0%	0
Agricultural Science & Technology (associate's)	0.0%	0
Agricultural Science (bachelor's)	0.0%	0
Animal Technology/Animal-Equine	0.0%	0
Animal Technology/Vet Tech, Pre-Vet	0.0%	0
Athletic Training	0.0%	0
Communication Disorders	0.0%	0
Exercise Science	0.0%	0
Nursing	0.0%	0
Nursing/RN to BSN	0.0%	0
Nutrition, Dietetics, & Food Mgmt	0.0%	0
	answered question	0
	skipped question	27

45. 17. Please identify the program/major in which you are earning a degree. If you have a double major, check both of your majors. (Note: Liberal Arts and Integrated Studies Students, check Liberal Arts or Integrated Studies. Do not check your field of study as a major.)

Integrated Studies (BIS)	0.0%	0
General Studies (associate's)	0.0%	0
	answered question	0
	skipped question	27

