MSU Senior Survey

1. 1. Graduation Date

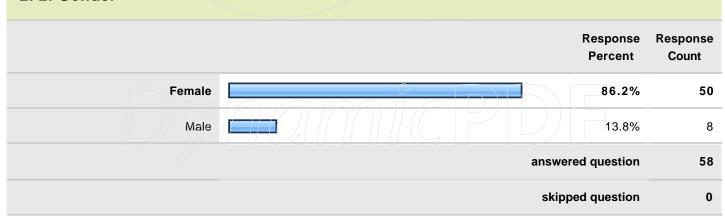
Month

	May	August	December	Response Count
Please select the month and year that you plan to graduate:	79.3% (46)	1.7% (1)	19.0% (11)	58

Year

	2012	2013	2014	2015	2016	2017	2018	2019	2020	Response Count
Please select the month and year that you plan to graduate:	0.0%	0.0%	0.0%	1.7% (1)	19.0% (11)	79.3% (46)	0.0%	0.0%	0.0%	58
							ans	wered q	uestion	58
							sk	ipped q	uestion	0

2. 2. Gender



3. 3. Ethnic Background

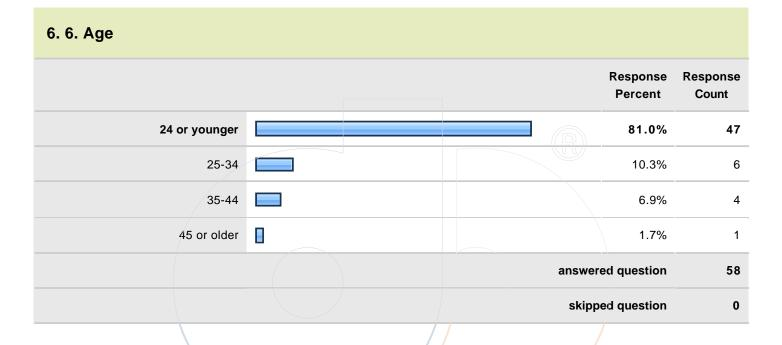
	Response Percent	Response Count
White	89.7%	52
Black/African-American	1.7%	1
Asian	3.4%	2
Hispanic/Latino	3.4%	2
American Indian/Alaskan Native	0.0%	0
Native Hawaiian/Other Pacific Islander	0.0%	0
Two or more races	1.7%	1
	answered question	58
	skipped question	0

4. 4. Are you a U.S. citizen?

Response Count	Response Percent			
58	100.0%			Yes
0	0.0%			No
58	red question	answer		
0	ped question	skipp		

5. 5. What is your residency classification at MSU? Response Response Percent Count In-state 74.1% 43 Out-of-state 24.1% 14 International 1.7% 1 answered question 58 skipped question 0

5. 5. What is your residency classification at MSU? answered question 58 skipped question 0

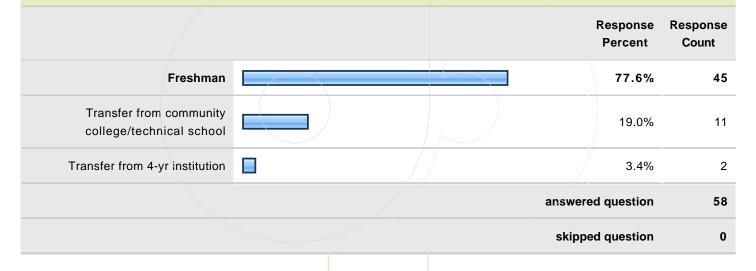


7. 7. Has either of your parents received a bachelor's degree?		
	Response Percent	Response Count
Yes	63.8%	37
No Land Control of the Control of th	36.2%	21
answe	red question	58
skip	ped question	0

8. 8. Has either of your parents received a degree from MSU?

	Response Percent	Response Count
Yes	22.4%	13
No	77.6%	45
	answered question	58
	skipped question	0

9. 9. What was your original entry status to MSU?



10. 10. How many credits were transferred?

	Response Percent	Response Count
12 or fewer	0.0%	0
13-30	0.0%	0
31-60	30.8%	4
Over 60	69.2%	9
	answered question	13
	skipped question	45

11. 11. Approximately what percent of your University Studies (general education) classes did you take at MSU?

	Response Percent	Response Count
Under 25%	61.5%	8
25-49%	23.1%	3
50-74%	15.4%	2
75-100%	0.0%	0
	answered question	13
	skipped question	45

12. 12. What has been your attendance status at MSU?

		Response Percent	Response Count
Primarily full-time		84.5%	49
Primarily part-time		15.5%	9
	answer	ed question	58
	skipp	ed question	0



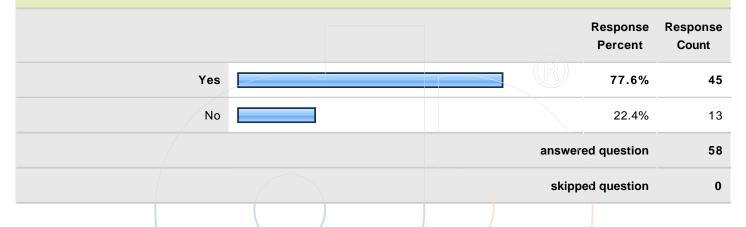
13. 13. In which Residential College are you a member?

			Response Percent	Response Count
Do not know			15.5%	9
Clark College			13.8%	8
Elizabeth College			13.8%	8
Franklin-Springer Colleges			12.1%	7
Hart College			15.5%	9
Hester College			6.9%	4
Regents College			6.9%	4
Richmond College			10.3%	6
White College			5.2%	3
	()	answer	ed question	58
		skipp	ed question	0



13. 13. In which Residential College are you a member? answered question 58 skipped question 0

14. 14. Have you ever received any type of Financial Aid while at MSU? (scholarships, grants, work-study, etc.)



15. 15. How many years will it take you to complete your degree from the point of your initial enrollment in college (including any time at a previous institution)?

	Response Percent	Response Count
Two	12.1%	7
Three	5.2%	3
Four	55.2%	32
Five	20.7%	12
Six	3.4%	2
More than six	3.4%	2
	answered question	58
	skipped question	0

Less than 2.00 2.00-2.50 2.51-3.00 3.01-3.50 3.51-4.00	Response Percent 0.0% 1.7% 12.1% 48.3%	Count 1
2.00-2.50	1.7% 12.1% 48.3%	1
2.51-3.00 3.01-3.50	12.1% 48.3%	
3.01-3.50	48.3%	7
3.51-4.00	07.00/	28
	37.9%	2:
	answered question	5
	skipped question	

17. 17. Please identify the program/major in which you are earning a degree. If you have a double major, check both of your majors. (Note: Liberal Arts and Integrated Studies Students, check Liberal Arts or Integrated Studies. Do not check your field of study as a major.)

		Response Percent	Response Count
Accounting		0.0%	0
Advertising		0.0%	0
Agricultural Science & Technology (associate's)		0.0%	0
Agricultural Science (bachelor's)		0.0%	0
Animal Technology/Animal-Equine		0.0%	0
Animal Technology/Vet Tech, Pre-Vet		0.0%	0
Applied Physics		0.0%	0
Art		0.0%	0
Athletic Training		0.0%	0
Biology		0.0%	0
Business Administration (associate's)		0.0%	0
Business Administration (bachelor's)	mamieDM	0.0%	0
Career & Technical Education (associate's)		0.0%	0
Career & Technical Education (bachelor's)		0.0%	0
Chemistry		0.0%	0
Civil Engineering Technology (associate's)		0.0%	0
	answer	ed question	58
	skipp	ed question	0

17. 17. Please identify the program/major in which you are earning a degree. If you have a double major, check both of your majors. (Note: Liberal Arts and Integrated Studies Students, check Liberal Arts or Integrated Studies. Do not check your field of study as a major.)

	skipped question	0
	answered question	58
German	0.0%	0
Geosciences	0.0%	0
General Studies (associate's)	0.0%	0
French	0.0%	0
Finance	0.0%	0
Exercise Science	27.6%	16
English Education (TESOL)	0.0%	0
English	0.0%	0
Engineering Physics	0.0%	0
Engineering Graphics & Design	0.0%	0
Elementary School Education	0.0%	0
Electromechanical Engineering Technology	0.0%	0
Economics	0.0%	0
Criminal Justice	0.0%	0
Creative Writing (BFA)	0.0%	0
Computer Science	0.0%	0
Computer Information Systems	0.0%	0
Community Health	0.0%	0
Communication Disorders	0.0%	0
Civil Engineering Technology (bachelor's)	0.0%	0

17. 17. Please identify the program/major in which you are earning a degree. If you have a double major, check both of your majors. (Note: Liberal Arts and Integrated Studies Students, check Liberal Arts or Integrated Studies. Do not check your field of study as a major.)

Graphic Communications Media	0.0%	0
		U
Health & Physical Education	0.0%	0
Health Information Administration	0.0%	0
History	0.0%	0
Industrial Technology (associate's)	0.0%	0
Integrated Studies (BIS)	0.0%	0
Interdisciplinary Early Childhood Education	0.0%	0
Interior Design	0.0%	0
International Business	0.0%	0
International Studies	0.0%	0
Japanese	0.0%	0
Journalism	0.0%	0
Learning & Behavior Disorders	0.0%	0
Liberal Arts	0.0%	0
Logistics & Supply Chain Management	0.0%	0
Management	0.0%	0
Manufacturing Technology	0.0%	0
Marketing	0.0%	0
Mathematics	0.0%	0
	answered question	58
	skipped question	0

17. 17. Please identify the program/major in which you are earning a degree. If you have a double major, check both of your majors. (Note: Liberal Arts and Integrated Studies Students, check Liberal Arts or Integrated Studies. Do not check your field of study as a major.)

0	0.0%	Middle School Education
0	0.0%	Music
0	0.0%	Music Business
0	0.0%	Nonprofit Leadership Studies
28	48.3%	Nursing
11	19.0%	Nursing/RN to BSN
3	5.2%	Nutrition, Dietetics, & Food Mgmt
0	0.0%	Occupational Safety and Health
0	0.0%	Organizational Communication
0	0.0%	Philosophy
0	0.0%	Physics
0	0.0%	Political Science
0	0.0%	Psychology
0	0.0%	Public Administration
0	0.0%	Public Relations
0	0.0%	Recreation & Leisure Services
0	0.0%	Social Work
0	0.0%	Sociology
0	0.0%	Spanish
0	0.0%	Telecommunications Systems Mgmt
58	answered question	
0	skipped question	

17. 17. Please identify the program/major in which you are earning a degree. If you have a double major, check both of your majors. (Note: Liberal Arts and Integrated Studies Students, check Liberal Arts or Integrated Studies. Do not check your field of study as a major.)

Television Production	0.0%	0
Theatre	0.0%	0
Wildlife & Conservation Biology	0.0%	0
	answered question	58
	skipped question	0

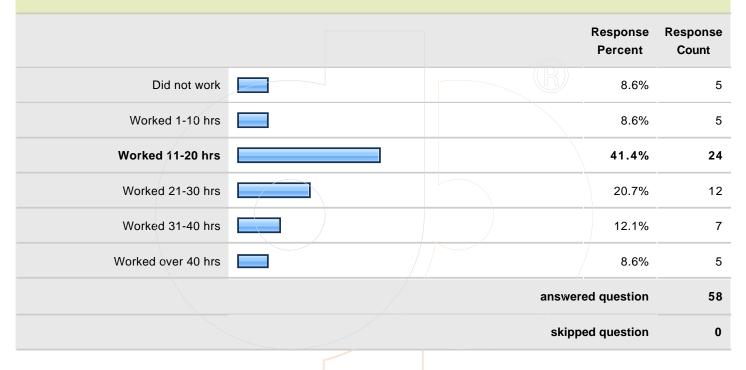
18. 20. What is the highest degree you eventually hope to receive?

	Response Percent	Response Count
Associate	1.7%	1
Baccalaureate	37.9%	22
Graduate	43.1%	25
Professional	17.2%	10
answere	ed question	58
skipp	ed question	0

	Response Percent	Respons Count
Did not change major/area	60.3%	3
id not initially declare major/area	6.9%	
Changed major/area	32.8%	1
	answered question	
	skipped question	

19. 21. Which best describes your situation? answered question 58 skipped question 0

20. 22. While school was in session during the past year, how many hours per week, on average, did you work for pay?



21. 23. For the most part, were classes offered at times convenient to you?

	Response Percent	Response Count
Yes	100.0%	58
No	0.0%	0
	answered question	58
	skipped question	0

22. 24. What time would you have preferred?

	Response Percent	Response Count
Late afternoon	0.0%	0
Evening	0.0%	0
Weekend	0.0%	0
During the day	0.0%	0
Online	0.0%	0
	answered question	0
	skipped question	58

23. 25. Which best describes the location where you completed the majority of your courses?

	Respo Perce		Response Count
Murray	77	.6%	45
Paducah	1	.7%	1
Ft. Campbell	1	.7%	1
Madisonville		.7%	1
Hopkinsville		.0%	0
Henderson	0	.0%	0
Online	17	.2%	10
Other (please specify)	0	.0%	0
	answered ques	tion	58
	skipped ques	tion	0

24. 26. Did you take any online courses while at Murray State?

	Response Percent	Response Count
Yes	77.6%	45
No	22.4%	13
	answered question	58
	skipped question	0

25. 27. Did it take you an extra semester or more to complete degree requirements at Murray State?

		Response Percent	Response Count
Yes		39.7%	23
No		60.3%	35
	answe	red question	58
	skip	ped question	0



26. 28. Why did it take you an extra semester or more?

	Respo Perce		Response Count
Work obligation limited my enrollment.	13	.6%	3
Family obligations limited my enrollment.	9	.1%	2
Tuition and other costs of attendance limited my enrollment.	4	.5%	1
A decision to change majors added to my requirements.	40.	.9%	9
A required course or courses were not offered.	22	.7%	5
Credits were lost transferring to Murray State.	4	.5%	1
Other (please specify)	31	.8%	7
	answered ques	tion	22
	skipped ques	tion	36



26. 28. Why did it take you an extra semester or more? answered question 22 skipped question 36

27. 29. Did you have trouble getting any course(s) you needed while at Murray State?

		Response Percent	Response Count
Yes		29.3%	17
No		70.7%	41
	answer	ed question	58
	skipp	ed question	0

28. 30. Why did you have trouble getting the course?

	Response Percent	Response Count
The course was not offered the semester I needed it.	31.3%	5
The course was not offered at hours convenient to my work schedule.	6.3%	1
The course was not offered at hours suitable for my school schedule.	25.0%	4
All course sections were closed.	31.3%	5
I was unaware of the prerequisites for the course.	6.3%	1
	answered question	16
	skipped question	42

29. 31. Which statement best describes your experience with off-campus coop/internship?

	Respon Percer		Response Count
Cannot judge; I did not have one.	40.4	%	23
My experience was very valuable.	35.1	%	20
My experience was valuable.	19.3	%	11
My experience was of little value.	5.3	%	3
My experience was of no value.	0.0	%	0
	answered question	on	57
	skipped question	on	1

30. 32. Which statement best describes your experience with on-campus faculty-directed research, scholarly, or creative project?

	Response Percent	Response Count
Cannot judge; I did not have one.	43.9%	25
My experience was very valuable.	21.1%	12
My experience was valuable.	28.1%	16
My experience was of little value.	7.0%	4
My experience was of no value.	0.0%	0
	answered question	57
	skipped question	1

31. 33. Which statement best describes your experience with academic advising in your major/area?

		Response Percent	Response Count
Cannot judge; I did not make use of the opportunity.		3.5%	2
I was satisfied with information my adviser provided.		84.2%	48
Advice was inaccurate, incomplete, or misleading.		10.5%	6
My adviser was not available.		1.8%	1
	answer	ed question	57
	skipp	ed question	1



31. 33. Which statement best describes your experience with academic advising in your major/area?

57	answered question	
1	skipped question	



32. Questions 34-48 For each of these items, indicate the extent to which you were satisfied.

	Very satisfied	Satisfied	Dissatisfied	Very dissatisfied	Rating Average	Rating Count
34. Class size relative to type of course	49.1% (28)	49.1% (28)	0.0% (0)	1.8% (1)	3.46	57
35. Out-of-class availability of faculty	33.9% (19)	58.9% (33)	5.4% (3)	1.8% (1)	3.25	56
36. Effectiveness of your high school preparation for college work	33.9% (19)	51.8% (29)	14.3% (8)	0.0% (0)	3.20	56
37. Fairness of faculty in their treatment of individual students	37.5% (21)	55.4% (31)	7.1% (4)	0.0% (0)	3.30	56
38. Overall quality of instruction at Murray State	39.3% (22)	53.6% (30)	7.1% (4)	0.0% (0)	3.32	56
39. Quality of instruction in University Studies (General Education) courses	36.4% (20)	50.9% (28)	12.7% (7)	0.0% (0)	3.24	55
40. Quality of instruction in your major	41.8% (23)	52.7% (29)	1.8% (1)	3.6% (2)	3.33	55
41. Clarity of program objectives in your major	41.1% (23)	53.6% (30)	5.4% (3)	0.9% (0)	3.36	56
42. Intellectual challenge of the academic program	48.2% (27)	48.2% (27)	3.6% (2)	0.0% (0)	3.45	56
43. Encouragement and information from your major department for employment after graduation	43.6% (24)	47.3% (26)	7.3% (4)	1.8% (1)	3.33	55
44. Availability of opportunities to engage in a faculty-mentored research, scholarly, or creative project in your area of study/interest	41.1% (23)	48.2% (27)	7.1% (4)	3.6% (2)	3.27	56
45. Library hours	48.1% (26)	40.7% (22)	9.3% (5)	1.9% (1)	3.35	54
				answere	ed question	57
				skippe	ed question	1

32. Questions 34-48 For each of these items, indicate the extent to which you were satisfied.

46 Effectiveness of library personnel in meeting your information needs	38.9% (21)	55.6% (30)	5.6% (3)	0.0% (0)	3.33	54
47. Access to on-hand or electronic library resources	43.6% (24)	49.1% (27)	7.3% (4)	0.0% (0)	3.36	55
48. Computer, individual and group work spaces available within University Libraries (Waterfield, Pogue and Overby)	34.0% (18)	58.5% (31)	7.5% (4)	0.0% (0)	3.26	53
				answered	question	57
				skipped	l question	1

33. Questions 49-55 University Studies is designed to offer you a broad base of skills and knowledge and to prepare you for upper division study. Please indicate how effective University Studies at Murray State was in helping you achieve these goals.

	Very effective	Effective	Ineffective	Very ineffective	Rating Average	Rating Count
49. Writing skills	38.9% (21)	53.7% (29)	7.4% (4)	0.0% (0)	3.31	54
50. Speaking skills	38.9% (21)	55.6% (30)	5.6% (3)	0.0% (0)	3.33	54
51. Critical thinking skills	40.7% (22)	59.3% (32)	0.0% (0)	0.0% (0)	3.41	54
52. Technology skills/computer skills	37.0% (20)	55.6% (30)	7.4% (4)	0.0% (0)	3.30	54
53. General knowledge in the liberal arts and sciences	33.3% (18)	55.6% (30)	9.3% (5)	1.9% (1)	3.20	54
54. International perspectives	31.5% (17)	59.3% (32)	7.4% (4)	1.9% (1)	3.20	54
55. Stimulation of interest in areas outside your chosen field of study	33.3% (18)	53.7% (29)	13.0% (7)	0.0% (0)	3.20	54
				answere	ed question	54
				skippe	ed question	4

34. Questions 56-89For each of these services, activities or programs that you used, please indicate the extent to which you were satisfied that they met your needs. For those that you did not use, mark the "Did Not Use" option.

	Very satisfied	Satisfied	Dissatisfied	Very dissatisfied	Did Not Use	Rating Average	Rating Count
56. African-American/Multicultural Student Services	11.5% (6)	17.3% (9)	0.0% (0)	1.9% (1)	69.2% (36)	3.25	52
57. Blackboard/Canvas	40.4% (21)	55.8% (29)	1.9% (1)	0.0% (0)	1.9% (1)	3.39	52
58. Career Services Office	24.5%	40.8% (20)	2.0% (1)	0.0% (0)	32.7% (16)	3.33	49
59. Cultural programming and activities	15.7% (8)	25.5% (13)	2.0% (1)	0.0% (0)	56.9% (29)	3.32	51
60. Degree audit (MAP report)	40.4% (21)	51.9% (27)	0.0% (0)	0.0% (0)	7.7% (4)	3.44	52
61. Financial Aid Office customer service	28.8% (15)	44.2% (23)	5.8% (3)	3.8% (2)	17.3% (9)	3.19	52
62. Dining Services	25.0% (13)	50.0% (26)	5.8% (3)	1.9% (1)	17.3% (9)	3.19	52
63. Graduation Office	23.5% (12)	45.1% (23)	2.0% (1)	0.0% (0)	29.4% (15)	3.31	5
64. Greek life and activities	26.9% (14)	28.8% (15)	1.9% (1)	0.0% (0)	42.3% (22)	3.43	52
65. Health Services	32.7% (17)	38.5% (20)	1.9% (1)	0.0% (0)	26.9% (14)	3.42	52
66. Honor Societies/Departmental Clubs/Special Interest Organizations	21.6% (11)	33.3% (17)	2.0% (1)	0.0% (0)	43.1% (22)	3.34	5
67. International programs and activities	13.7% (7)	25.5% (13)	2.0% (1)	0.0% (0)	58.8% (30)	3.29	5′
					answere	d question	52
					skippe	d question	

34. Questions 56-89For each of these services, activities or programs that you used, please indicate the extent to which you were satisfied that they met your needs. For those that you did not use, mark the "Did Not Use" option.

					skipped	question	
					answered (question	5
81. Services for non-traditional students	16.0% (8)	20.0% (10)	0.0% (0)	0.0% (0)	64.0% (32)	3.44	5
80. Scholarships/grants/student employment	33.3% (17)	45.1% (23)	3.9% (2)	2.0% (1)	15.7% (8)	3.30	,
79. Residential College programming and activities	23.5% (12)	33.3% (17)	2.0% (1)	0.0% (0)	41.2% (21)	3.37	:
78. Registration through myGate	39.2% (20)	54.9%	3.9% (2)	2.0% (1)	0.0%	3.31	
77. Public Safety/Security Services	25.5% (13)	41.2% (21)	2.0% (1)	0.0% (0)	31.4% (16)	3.34	
76. Online courses that are not Blackboard or Canvas	20.0%	28.0% (14)	0.0% (0)	0.0% (0)	52.0% (26)	3.42	
75. NCAA Sports	19.6% (10)	27.5% (14)	0.0% (0)	0.0% (0)	52.9% (27)	3.42	
74. MSU web site	33.3% (17)	64.7% (33)	0.0% (0)	0.0% (0)	2.0% (1)	3.34	
73. Library	31.4% (16)	47.1% (24)	3.9% (2)	0.0% (0)	17.6% (9)	3.33	
72. Lowry Center/Developmental courses and tutoring	12.0% (6)	24.0% (12)	2.0% (1)	0.0% (0)	62.0% (31)	3.26	
71. LGBT programs	11.8% (6)	13.7% (7)	2.0% (1)	0.0% (0)	72.5% (37)	3.36	
70. Intramural Sports and Recreation	30.8% (16)	32.7% (17)	0.0% (0)	0.0% (0)	36.5% (19)	3.48	
69. Internet and wireless access for study and research needs	26.0% (13)	48.0% (24)	4.0% (2)	0.0% (0)	22.0% (11)	3.28	
68. International student support services	13.7% (7)	19.6% (10)	0.0% (0)	0.0% (0)	66.7% (34)	3.41	

34. Questions 56-89For each of these services, activities or programs that you used, please indicate the extent to which you were satisfied that they met your needs. For those that you did not use, mark the "Did Not Use" option.

					skipped	question	6
					answered (question	52
89. Women's Center	20.0% (10)	16.0% (8)	0.0% (0)	0.0% (0)	64.0% (32)	3.56	50
88. Wellness Center	46.0% (23)	32.0% (16)	2.0% (1)	0.0% (0)	20.0% (10)	3.55	50
87. Veteran Services	14.0% (7)	14.0% (7)	2.0% (1)	0.0% (0)	70.0% (35)	3.40	50
86. University Counseling Services	18.0% (9)	20.0% (10)	4.0% (2)	0.0% (0)	58.0% (29)	3.33	50
85. Transfer Center	22.0% (11)	40.0% (20)	2.0% (1)	0.0% (0)	36.0% (18)	3.31	50
84. Student Support Services (SSS)	16.0% (8)	24.0% (12)	0.0% (0)	0.0% (0)	60.0% (30)	3.40	50
83. Transcript requests	29.4% (15)	51.0% (26)	7.8% (4)	0.0% (0)	11.8% (6)	3.24	51
82. Student Disability Services (SDS)	18.0% (9)	14.0% (7)	0.0% (0)	0.0% (0)	68.0% (34)	3.56	50



35. 90. To what extent did you participate in Residential College activities? Response Response Percent Count Did not participate 41.5% 22 Frequently 9.4% 5 Occasionally 30.2% 16 Seldom 18.9% 10 answered question 53 skipped question 5

35. 90. To what extent did you participate in Residential College activities? answered question 53 skipped question 5

36. 91. Which phrase best describes your opinion of Residential Colleges?

		Response Percent	Response Count
Not familiar with Residential Colleges		32.1%	17
Very positive		13.2%	7
Positive		45.3%	24
Negative		9.4%	5
Very negative		0.0%	0
	answer	ed question	53
	skipp	ed question	5

37. 92. When you graduate how many times will you have studied abroad during your university career?

	Response Percent	Response Count
None	86.5%	45
One	13.5%	7
Two	0.0%	0
Three or more	0.0%	0
	answered question	52
	skipped question	6

38. Questions 93-102 The University has formulated ten desired "Characteristics of the Murray State University Graduate." Please indicate how effective your MSU experience was in enhancing your abilities in each area.

	Very effective	Effective	Ineffective	Very ineffective	Rating Average	Rating Count
93. Engage in mature, independent and creative thought and express that thought effectively in oral and written communication;	43.1% (22)	54.9% (28)	0.0% (0)	2.0% (1)	3.39	51
94. Understand and apply the critical and scientific methodologies that academic disciplines employ to discover knowledge and ascertain its validity;	48.0% (24)	52.0% (26)	0.0% (0)	0.0% (0)	3.48	50
95. Apply sound standards of information gathering, analysis and evaluation to reach logical decisions;	48.0% (24)	52.0% (26)	0.0% (0)	0.0% (0)	3.48	50
96. Understand the roles and applications of science and technology in the solution of the problems of a changing world;	46.0% (23)	54.0% (27)	0.0% (0)	0.0% (0)	3.46	50
97. Demonstrate a critical understanding of the world's historical, literary, philosophical and artistic traditions;	42.0% (21)	56.0% (28)	2.0% (1)	0.0% (0)	3.40	50
98. Understand the dynamics of cultural diversity, of competing economic and political systems, and of complex moral and ethical issues;	44.0% (22)	56.0% (28)	0.0% (0)	0.0% (0)	3.44	50
99. Understand the nature of and engage in ethical behavior and responsible citizenship;	46.0% (23)	54.0% (27)	0.0% (0)	0.0% (0)	3.46	50
				answere	ed question	5
				alsinna	ed question	-

38. Questions 93-102 The University has formulated ten desired "Characteristics of the Murray State University Graduate." Please indicate how effective your MSU experience was in enhancing your abilities in each area.

100. Understand the importance of the behaviors necessary to maintain a healthy lifestyle;	46.0% (23)	54.0% (27)	0.0% (0)	0.0% (0)	3.46	50
101. Demonstrate mastery of a chosen field of study;	46.0% (23)	54.0% (27)	0.0% (0)	0.0% (0)	3.46	50
102. Value intellectual pursuit and continuous learning in a changing world.	48.0% (24)	52.0% (26)	0.0% (0)	0.0% (0)	3.48	50
				answered	question	51
				skipped	question	7



39. 103. What do you expect to do after you graduate?

	Response Percent	Response Count
I am unsure of my immediate plans.	3.9%	2
I will look for a job.	13.7%	7
I will continue working in the position I now have.	11.8%	6
I will work at a position I recently accepted.	37.3%	19
I will do additional undergraduate work.	2.0%	1
I will go to graduate school.	25.5%	13
I will go to law school.	0.0%	0
I will go to medical school.	0.0%	0
I will go to other professional school.	5.9%	3
I will not work or attend school.	0.0%	0
	answered question	51
	skipped question	7



39. 103. What do you expect to do after you graduate?	
answered question	51
skipped question	7

40. 104. If you are already employed, how closely related is your job to your field of study?

	Response Percent	Response Count
Extremely close	56.9%	29
Somewhat close	9.8%	5
Somewhat different	0.0%	0
Extremely different	2.0%	1
I cannot determine	0.0%	0
Does not apply	31.4%	16
	answered question	51
	skipped question	7



41. 105. If you intend to work full-time, what do you expect your salary to be?

		Response Percent	Response Count
Above \$75,000		2.1%	1
\$65,000 - \$75,000		6.3%	3
\$55,000 - \$64,999		25.0%	12
\$45,000 - \$54,999		22.9%	11
\$35,000 - \$44,999		16.7%	8
\$25,000 - \$34,999		2.1%	1
Below \$25,000		4.2%	2
Does not apply		20.8%	10
	answer	ed question	48
	skipp	ed question	10



41. 105. If you intend to work full-time, what do you expect your salary to be? answered question 48 skipped question 10

42. 106. If you intend to continue your education, please indicate which statement best describes the institution you will attend.

		Response Percent	Response Count
Murray State University	B	22.4%	11
University/College in Kentucky		22.4%	11
University/College outside Kentucky		28.6%	14
Does not apply		26.5%	13
	answer	red question	49
	skipp	ed question	9

43. 107. "I would recommend Murray State University to a prospective student."

	Response Percent	Response Count
Strongly agree	37.7%	20
Agree	47.2%	25
Disagree	15.1%	8
Strongly disagree	0.0%	0
	answered question	53
	skipped question	5

44. Feedback:	
	Response Count
	1
answered question	1
skipped question	57



45. 17. Please identify the program/major in which you are earning a degree. If you have a double major, check both of your majors. (Note: Liberal Arts and Integrated Studies Students, check Liberal Arts or Integrated Studies. Do not check your field of study as a major.)

	Response Percent	Response Count
Accounting	0.0%	(
Advertising	0.0%	(
Business Administration (associate's)	0.0%	(
Business Administration (bachelor's)	0.0%	(
Business GIS (certificate)	0.0%	
Computer Information Systems	0.0%	
Computer Science	0.0%	
Economics	0.0%	
Finance	0.0%	
Graphic Communications Media	0.0%	
International Business	0.0%	
Journalism	0.0%	
Management		
Marketing	0.0%	
Organizational Communication	0.0%	
Public Relations	0.0%	
Television Production	0.0%	
Telecommunications Systems Mgmt	0.0%	
	answered question	
	skipped question	5

45. 17. Please identify the program/major in which you are earning a degree. If you have a double major, check both of your majors. (Note: Liberal Arts and Integrated Studies Students, check Liberal Arts or Integrated Studies. Do not check your field of study as a major.)

Career & Technical Education (associate's)	0.0%	0
Career & Technical Education (bachelor's)	0.0%	0
Criminal Justice	0.0%	0
Elementary School Education	0.0%	0
Health & Physical Education	0.0%	0
Interdisciplinary Early Childhood Education	0.0%	0
Learning & Behavior Disorders	0.0%	0
Middle School Education	0.0%	0
Recreation & Leisure Services	0.0%	0
Social Work	0.0%	0
Youth & Nonprofit Leadership	0.0%	0
Art	0.0%	0
Creative Writing (BFA)	0.0%	0
English		0
English Education (TESOL)	0.0%	0
Philosophy	0.0%	0
International Affairs	0.0%	0
Political Science	0.0%	0
Public Administration	0.0%	0
	answered question	0
	skipped question	58

45. 17. Please identify the program/major in which you are earning a degree. If you have a double major, check both of your majors. (Note: Liberal Arts and Integrated Studies Students, check Liberal Arts or Integrated Studies. Do not check your field of study as a major.)

	skipped question	58
	answered question	0
Civil Engineering Technology (bachelor's)	0.0%	0
Civil Engineering Technology (associate's)	0.0%	0
Geosciences	0.0%	C
Physics	0.0%	C
Engineering Physics	0.0%	(
Applied Physics	0.0%	
Chemistry	0.0%	(
Wildlife & Conservation Biology	0.0%	
Biology	0.0%	
Theatre	0.0%	
Psychology	0.0%	
Music Music Business	0.0%	
Spanish	0.0%	
Japanese	0.0%	
German	0.0%	
French	0.0%	
Liberal Arts	0.0%	
History	0.0%	
Sociology	0.0%	

45. 17. Please identify the program/major in which you are earning a degree. If you have a double major, check both of your majors. (Note: Liberal Arts and Integrated Studies Students, check Liberal Arts or Integrated Studies. Do not check your field of study as a major.)

Electromechanical Engineering Technology	0.0%	0
Engineering Graphics & Design	0.0%	0
Interior Design	0.0%	0
Manufacturing Technology	0.0%	0
Occupational Safety and Health	0.0%	0
Industrial Technology (associate's)	0.0%	0
Mathematics	0.0%	0
Telecommunications Systems Mgmt	0.0%	0
Agricultural Science & Technology (associate's)	0.0%	0
Agricultural Science (bachelor's)	0.0%	0
Animal Technology/Animal-Equine	0.0%	0
Animal Technology/Vet Tech, Pre-Vet	0.0%	0
Athletic Training		0
Communication Disorders	0.0%	0
Exercise Science	0.0%	0
Nursing	0.0%	0
Nursing/RN to BSN	0.0%	0
Nutrition, Dietetics, & Food Mgmt	0.0%	0
	answered question	0
	skipped question	58

45. 17. Please identify the program/major in which you are earning a degree. If you have a double major, check both of your majors. (Note: Liberal Arts and Integrated Studies Students, check Liberal Arts or Integrated Studies. Do not check your field of study as a major.)

Integrated Studies (BIS)	0.0%	0
General Studies (associate's)	0.0%	0
	answered question	0
	skipped question	58

